# A Comprehensive Method for the Selection of Sustainable Materials for Building Construction

### A Thesis

Submitted to the Faculty of

Worcester Polytechnic Institute

In partial fulfillment of the requirements for the

Degree of Masters of Science in

**Construction Project Management** 

Ву

Yuxin Zhang

May 2012

APPROVED:

-----

Professor Guillermo Salazar, PhD, Major

Advisor (Civil & Environmental Engineering)

\_\_\_\_\_

-----

Professor Leonard Albano, PhD, Committee

Member (Civil & Environmental Engineering)

Professor Tahar EI-Korchi, Head of Department (CEE)

#### Abstract

In the design phase of any building industry, appropriate material selection is critical for the entire project. A poor choice of material may affect the quality of the project, lead to high cost during the long term operation and maintenance phases, and even endangering humans and the environment. Since the inception of the United States Green Building Council (USGBC) in 1993, "green" buildings have become a hot topic and people have become concerned about how sustainable their buildings are. In order to determine the level of sustainability in buildings, the Leadership in Energy and Environmental Design (LEED) has developed a rating system that has been established now as the common denominator in the industry. However, the LEED rating system simplifies, or even ignores, explicit considerations for Lifecycle Assessment (LCA) in determining the selection of building materials. This lack of explicit consideration for LCA does not permit a full assessment in determining how truly sustainable the chosen materials are.

This research analyzes the factors impacting the selection of the green materials and reviews the current standards used in green material. It proposes a more comprehensive rating method for the green material selection illustrating its applicability through a case study analysis based on new WPI Sports and Recreation Center. It is expected that this study would contribute to a better understanding of the sustainable materials selection and can improve help to improving their long term performance in buildings.

ii

## Acknowledgements

There are many people who helped me during the time when I was writing this thesis. It was one of the toughest periods of my student life. I want to express my appreciation to those people who conveyed selfless assistance not only in physical way but also in mental way.

First, I want to give my special thanks to my advisor Professor Guillermo Salazar. He has always inspired me whenever I encounter difficulties in the research. His academic and practical experience guided me to the right orientation many times when I almost lost myself. I know I could not have finished my research with good quality and on time without his support and guidance. Even when he was off the campus, working for another program which sometimes lasted as long as two months, we still kept in close touch with each other through email and the phone.

Thanks to Lynne Deninger AIA, LEED AP, who helped me fill the gap between the academic world and the real world by not only setting up a group conference, but also assisted me in reviewing concepts developed in my research.

Also, I would like to thank my thesis committee member, Professor Leonard Albano, for his involvement and support. And thanks to Pete Northern and Rachel Cerulli for their answers in the group conference.

Lastly, I would like to thank my husband who always supports me and gives me a lot of suggestions when I have a hard time.

Thanks to all my family members and friends who care about my thesis and have supported me.

iii

# Table of Contents

Abstra	ct		. ii
Acknow	wled	gements	iii
Table o	of Co	ontents	iv
List of	Table	es	. x
List of	Figu	res	xi
Chapte	er 1	Introduction	.1
Chapte	er 2	Background	.4
2.1.	N	Naterial/Product Selection Process	.4
2.2.	Т	ypical Product Information for Green Materials	.6
2.	2.1	Green Product Standards	.7
2.	2.2	Green Product Directories	.8
2.3.	Т	wo Existing Rating Methods	.9
2.	.3.1	Green Building Rating Systems	.9
2.	3.2	Life-Cycle Assessment and Life-Cycle Inventory	12
Chapte	er 3	A Proposed Comprehensive Rating Method	18
3.1	А	Proposed Comprehensive Rating Method	18
3.2	A	dvantages of the Comprehensive Rating Method	20
Chapte	er 4	Case Study: WPI Sports and Recreation Center	23
4.1	С	ase Introduction	23
4.2	Ir	nterview with Building Designers	25
4.3	С	ompilation of Materials	28
4.4	E	valuation	29
4.4.1. Environmental performance		Environmental performance	29
4.	.4.2.	Economic Performance	30
4.	.4.3.	Building Performance	31
4.	.4.4.	Material Credits-LEED	32
4.5	Р	reliminary Results	33
4.6	Q	Quantification	36
4.6.1. Environmental Performance Scores			38
4.	6.2.	Economic Performance Scores	45

4.6.3.	Building Performance Scores	46		
4.6.4.	Material Credits-LEED Scores	49		
4.6.5.	Definition of "the level of green"	52		
4.6.6.	Results and Assessment	54		
Chapter 5	Conclusions	62		
Chapter 6	Recommendations	64		
5.1. Tł	ne Comprehensive Rating Method and LEED	64		
5.2. Tł	ne Comprehensive Rating Method and LCA	64		
5.3. Tł	e Comprehensive Rating Method and Building Information Modeling(BIM)	65		
Chapter 7	Bibliography	66		
Appendices		69		
Appendix	A-Assembly Information of EPDM Roof	69		
Appendix	B-Adding Information to Envelope	70		
Appendix	C-Bill of Materials Report of EPDM Roofing	71		
Appendix	D-Comparison of Smog Potential Between EPDM Roof and PVC Roof	72		
Appendix	E-Analysis Parameters of BEES	73		
Appendix	F-Product Selection of BEES	74		
Appendix	G-Report of BEES	75		
Appendix	H-LEED scorecard of Recreation Center	76		
Appendix	I-Material Credits Documentation Sheet of Recreation Center	77		
Appendix	J-Product List-Concrete-Shotcrete-1	78		
Appendix	K-Product List-Concrete-Shotcrete-2	79		
Appendix	L-Product List-Concrete-Precast Structural Concrete-1	80		
Appendix	M-Product List-Concrete-Precast Structural Concrete-2	81		
Appendix	N-Product List-Concrete-Precast Architectural Concrete-1	82		
Appendix	O-Product List-Concrete-Precast Architectural Concrete-2	83		
Appendix	P-Product List-Concrete-Precast Architectural Concrete-3	84		
Appendix	Appendix Q-Product List-Concrete-Precast Architectural Concrete-4			
Appendix	Appendix R-Product List-Concrete-Precast Architectural Concrete-5			
Appendix	S-Product List-Masonry-Unit Masonry-1	87		
Appendix	T-Product List-Masonry-Unit Masonry-2	88		
Appendix	U-Product List-Masonry-Unit Masonry-3	89		

Appendix V-Product List-Masonry-Unit Masonry-4	90
Appendix W-Product List-Masonry-Unit Masonry-5	91
Appendix X-Product List-Masonry-Unit Masonry-6	92
Appendix Y-Product List-Masonry-Unit Masonry-7	93
Appendix Z-Product List-Masonry-Unit Masonry-8	94
Appendix AA-Product List-Masonry-Unit Masonry-9	95
Appendix BB-Product List-Masonry-Unit Masonry-10	96
Appendix CC-Product List-Masonry-Unit Masonry-11	97
Appendix DD-Product List-Steel-Structural Steel Framing-1	98
Appendix EE -Product List-Steel-Structural Steel Framing-2	99
Appendix FF-Product List-Steel-Structural Steel Framing-3	
Appendix GG-Product List-Steel-Steel Decking-1	101
Appendix HH-Product List-Steel-Steel Decking-2	
Appendix II-Product List-Steel-Cold-Formed Metal Framing-1	
Appendix JJ-Product List-Steel-Cold-Formed Metal Framing-2	104
Appendix KK-Product List-Steel-Cold-Formed Metal Framing-3	105
Appendix LL-Product List-Steel-Metal Fabrications	
Appendix MM-Product List-Steel-Metal Stairs-1	107
Appendix NN-Product List-Steel-Metal Stairs-2	
Appendix OO-Product List-Steel-Metal Stairs-3	
Appendix PP-Product List-Steel-Pipe and Tube Railings-1	110
Appendix QQ-Product List-Steel-Pipe and Tube Railings-2	111
Appendix RR-Product List-Steel-Decorative Metal Railings-1	112
Appendix SS-Product List-Steel-Decorative Metal Railings-2	113
Appendix TT-Product List-Steel-Decorative Metal Railings-3	114
Appendix UU-Product List-Wood-Miscellaneous Rough Carpentry-1	115
Appendix VV-Product List-Wood-Miscellaneous Rough Carpentry-2	116
Appendix WW-Product List-Wood-Miscellaneous Rough Carpentry-3	117
Appendix XX-Product List-Wood-Miscellaneous Rough Carpentry-4	118
Appendix YY-Product List-Wood-Miscellaneous Rough Carpentry-5	119
Appendix ZZ-Product List-Wood-Miscellaneous Rough Carpentry-6	120
Appendix AAA-Product List-Wood-Miscellaneous Rough Carpentry-7	121

Appendix BBB-Product List-Wood-Sheathing-1	
Appendix CCC-Product List-Wood-Sheathing-2	123
Appendix DDD-Product List-Wood-Interior Architectural Woodwork-1	124
Appendix EEE-Product List-Wood-Interior Architectural Woodwork-2	125
Appendix FFF-Product List-Wood-Interior Architectural Woodwork-3	126
Appendix GGG-Product List-Wood-Interior Architectural Woodwork-4	127
Appendix HHH-Product List-Wood-Interior Architectural Woodwork-5	128
Appendix III-Product List-Wood-Interior Architectural Woodwork-6	129
Appendix JJJ-Product List-Wood-Interior Architectural Woodwork-7	130
Appendix KKK-Product List-Wood-Interior Architectural Woodwork-8	131
Appendix LLL-Product List-Wood-Interior Architectural Woodwork-9	132
Appendix MMM-Product List-Wood-Interior Architectural Woodwork-10	133
Appendix NNN-Product List-Wood-Interior Architectural Woodwork-11	134
Appendix OOO-Product List-Wood-Interior Architectural Woodwork-12	135
Appendix PPP-Product List-Wood-Interior Architectural Woodwork-13	136
Appendix QQQ-Product List-Wood-Interior Architectural Woodwork-14	137
Appendix RRR-Product List-Wood-Interior Architectural Woodwork-15	138
Appendix SSS-Product List-Wood-Interior Architectural Woodwork-16	139
Appendix TTT-Product List-Wood-Wood Paneling -1	140
Appendix UUU-Product List-Wood-Wood Paneling -2	141
Appendix VVV-Product List-Wood-Wood Paneling -3	142
Appendix WWW-Product List-Wood-Wood Paneling -4	143
Appendix XXX-Product List-Wood-Wood Paneling -5	144
Appendix YYY-Product List-Roofing-EPDM Roofing-1	145
Appendix ZZZ-Product List-Roofing-EPDM Roofing-2	146
Appendix AAAA-Product List-Roofing-EPDM Roofing-3	147
Appendix BBBB-Product List-Roofing-EPDM Roofing-4	148
Appendix CCCC-Product List-Roofing-PVC Roofing-1	149
Appendix DDDD-Product List-Roofing-PVC Roofing-2	150
Appendix EEEE-Product List-Roofing-PVC Roofing-3	151
Appendix FFFF-Product List-Roofing-PVC Roofing-4	152
Appendix GGGG-Acidification Consumption of EPDM and PVC	153

Appendix HHHH-Ozone Depletion Potential of EPDM and PVC	153
Appendix IIII-Eutrophication Potential of EPDM and PVC	154
Appendix JJJJ-Global Warming Potential of EPDM and PVC	154
Appendix KKKK-Fossil Fuel Consumption of EPDM and PVC	155
Appendix LLLL-Human Health Respiratory Effects Potential of EPDM and PVC	155
Appendix MMMM-Smog Potential of EPDM and PVC	156
Appendix NNNN-Weighted Resources of EPDM and PVC	156
Appendix OOOO-Roof Plan of Rec. Center	157
Appendix PPPP-Detailed Dimensions of Roof	158
Appendix QQQQ-Energy Savings of EPDM and PVC	159
Appendix RRRR-Inflation Rate Data	160
Appendix SSSS-Inflation Rate Calculation	161
Appendix TTTT-EPA Method 24	162
Appendix UUUU-Weighted Performance of EPDM Roof Membrane	163
Appendix VVVV-Product Total Performance of EPDM Roof Membrane	165
Appendix WWWW-Weighted Performance of PVC Roof Membrane	166
Appendix XXXX-Product Total Performance of PVC Roof Membrane	168
Appendix YYYY-Weighted Performance of OSB Sheathing	169
Appendix ZZZ-Product Total Performance of OSB Sheathing	171
Appendix AAAAA-Weighted Performance of Plywood Sheathing	172
Appendix BBBBB-Product Total Performance of Plywood Sheathing	174
Appendix CCCCC-Weighted Performance of Steel Framing	175
Appendix DDDDD-Product Total Performance of Steel Framing	177
Appendix EEEE-Weighted Performance of Wood Framing	178
Appendix FFFF-Product Total Performance of Wood Framing	
Appendix GGGGG-Weighted Performance of Fired Clay Brick	
Appendix HHHHH-Product Total Performance of Fired Clay Brick	
Appendix IIIII-Weighted Performance of Stucco	
Appendix JJJJJ-Product Total Performance of Stucco	
Appendix KKKKK-Weighted Performance of Aluminum Siding	
Appendix LLLLL-Product Total Performance of Aluminum Siding	
Appendix MMMMM-Weighted Performance of 15% Fly Ash Cement	

Appendix NNNNN-Product Total Performance of 15% Fly Ash Cement	. 192
Appendix OOOOO-Weighted Performance of 20% Fly Ash Cement	. 193
Appendix PPPPP-Product Total Performance of 20% Fly Ash Cement	. 195
Appendix QQQQ-Weighted Performance of Ceramic Tile	. 196
Appendix RRRRR-Product Total Performance of Ceramic Tile	. 198
Appendix SSSSS-Weighted Performance of Wool Carpet Tile	. 199
Appendix TTTTT-Product Total Performance of Wool Carpet Tile	201
Appendix UUUUU-Weighted Performance of Linoleum Flooring	202
Appendix VVVVV-Product Total Performance of Linoleum Flooring	204

# List of Tables

Table 1-Environmental Performance in Life-Cycle-EPDM and PVC Roofing	34
Table 2-Economic Performance in Life-Cycle-EPDM and PVC Roofing	35
Table 3-Building Performance-EPDM and PVC Roofing	35
Table 4-Material Credits-LEED-EPDM and PVC Roofing	36
Table 5-Weights for 7 Factors from BEES	41
Table 6-Environmental Performance Weights	41
Table 7-Environmental Performance Rating Parameters	
Table 8-Environmetal Performance Report from ATHENA	43
Table 9-Environmental Weighted Performance of EPDM Roof Membrane	44
Table 10-Economic Performance Weighting	
Table 11-Economic Performance Weights	
Table 12-Economic Performance Rating Parameters	46
Table 13-Economic Weighted Performance of EPDM Roof Membrane	46
Table 14-Building Performance Weighting	
Table 15-Building Performance Weights	48
Table 16-Building Performance Rating Parameters	49
Table 17-Building Weighted Performance of EPDM Roof Membrane	49
Table 18-Material Credits-LEED Weighting	
Table 19-Material Credits-LEED Weights	
Table 20-Material Credits-LEED Rating Parameters	52
Table 21-Material Credits-LEED Weighted Performance of EPDM Roof Membrane	52
Table 22-Four Sections Weighting	54
Table 23-Four Sections Weights	54
Table 24-Product Total Performance-EPDM Roof Membrane	54
Table 25-Recommended Level of Green	61

# List of Figures

Figure 1-Construction Project Phases	Error! Bookmark not defined.
Figure 2-LEED BD+C-MR Credits 2009 and 2012	
Figure 3-BEES Model (Barbara Lippiatt, Anne Lanfield Greig and Priya Lavap	pa, 2011)16
Figure 4-Three Components Integration	
Figure 5-The Comprehensive Rating Method	20
Figure 6-Environmental Performance in Life-Cycle	29
Figure 7-Environmental Performance Weights of BEES	40
Figure 8-Comparison of 7 Factors and 12 Factors	41
Figure 9-BEES Normalization Values	

## Chapter 1 Introduction

Construction and operation of buildings account for one-sixth of the world's fresh water withdrawals, one-quarter of world's wood harvest, and two-fifths of world's material and energy flows (Roodman and Lessen, 1995). The desire and need for more energy efficient products eventually affects construction. "Energy efficiency" in construction industry evolves into a broad field called "sustainable building". As defined by U.S. Environmental Protection Agency, "A green, or sustainable, building is the practice of creating and using healthier and more resource-efficient models of construction, renovation, operation, maintenance and demolition." The United States Green Building Council (USGBC) which created the Leadership in Energy and Environmental Design (LEED) was established in 1993. LEED is a rating system that has been established as the common denominator in the industry to determine the level of sustainability in buildings. When a project goes through LEED rating system, earns certain credits according to the system, and finally attain a final credit which determines whether the project can be certified as LEED Platinum, Gold, Silver or nothing.

Materials Efficiency is one of the elements of green building design and construction that contains the selection of green materials as the first step in developing sustainable buildings. The LEED rating system has one separated section called Materials and Resources. This section mainly focuses on requirements of the reused and recycled amount of materials in the project, construction waste management, transport distance between site and the storage of materials and the emissions after fabrication and installation.

In order to meet the requirements of the LEED rating system, architects need to consider whether the materials they chose consume less energy, have lower carbon emission features, contain recycled materials or regional reachability. More importantly, those considerations should be quantified in documentation to attain LEED certification further. The process of quantification and documentation, because it is very detailed and complicated, is quite timeconsuming.

From another point of view—how to define the level of green of a product—is a very complex problem. It's difficult to balance all of the different and often unrelated- considerations. For example, a product with a high level of recycled content may release harmful VOCs (volatile organic compounds). Also, for different individual products, that is, for each product, there are different levels of "green".

In the LEED rating system, Materials and Resources (MR) account for almost 13% possible points of the total possible points. And among the possible points of the LEED MR, building reuse can get 1 to 4 points but it is very difficult to get, especially for new construction. Except for building reuse, other requirements all ask for incorporating the project's LEED features, such as construction waste management, materials reuse, recycled content of materials, regional materials, rapidly renewable materials and certified wood.

However, in any given project not all of the materials used have LEED features. The issue then is how to control the high consumption level of materials which do not contain LEED features which is a crucial problem beyond the LEED requirements. For example, it is not possible that each material of a project contains recycled content. Then what about materials without

recycled content? Can these get the LEED points if the manufacturer makes the process of production "greener" in order to produce environment-friendly materials? The answer at this point in time is no, referring to LEED MR. Moreover; the LEED MR simplifies or even ignores some important environmental impacts if the entire lifecycle energy consumption of a material is not being considered. What if certain products with regional materials consume much more energy during their production than products without regional materials? Will architects choose these regional materials in order to attain points of LEED by ignoring their energy consumptions during the manufacturing process?

Without a consideration of the entire lifecycle energy consumption of the materials, the LEED rating system may simplify or even ignore important environmental factors in determining the true sustainability building materials. Also, it may not inspire manufacturers to put more effort on reducing the environmental impacts of non-green materials. The LEED rating system simplifies or even ignores explicit considerations for Lifecycle Assessment (LCA) in determining the selection of building materials. This lack of explicit consideration for LCA does not permit a full assessment in determining how truly sustainable the chosen materials are.

This research analyzes the factors impacting the selection of green materials and reviews the current standards used in green materials. It proposes a more comprehensive rating method for the green material selection illustrating its applicability through a case study analysis based on new WPI Sports and Recreation Center. It is expected that this study would contribute to a better understanding of the sustainable materials selection and can improve help to improving their long term performance in buildings.

## Chapter 2 <u>Background</u>

## 2.1. Material/Product Selection Process

Before understanding the process of material/product selection, it is important to know the entire process of a construction project. As **Figure 1** indicates, any project of this kind mainly contains seven phases. In the first programming phase, the project has just started to be planned and the owner has only a general concept about the project. Also all potential participants have to decide whether to join in this project and get ready for bidding. In the second phase, schematic design, the project is handed to the architects and, with the assistance of the owner the architects finish the schematic design of the project. Then, in the third phase, the architects detail the design drawings and provide enough information needed for the construction phase. Afterwards, the architects are responsible for detailing all their works in documents, which is handed out to the contractors. Then, according to the documents, contractors prepare bids for their work and present them to the owner. Once a contractor is selected and is being awarded for the construction work the construction of the project begins. After the successful construction, the project can be occupied by the users.



Figure 1-Construction Project Phases

The most important decisions on material/product selection are always made in the schematic design phase. This process continues to a lesser extent in the following phases. Usually, there are three steps of material/product selection: research, evaluation and selection (Froeschle, 1999). All of the technical information of materials/products such as geometric properties, LEED features and testing results is collected in the first step. And learning technical information of different materials/products becomes crucial in this step. The second step involves confirmation of the technical information and more importantly compare different materials/products with the same functions. LCA tools can be very helpful in this step. The final step selection often involves the use of individual criteria including the LEED rating system to make the final decision. The architect should be the one who makes the final decision about

every product, including green products and the one who takes the most responsibility for material/product selection. In reality, the leading architect teams up with the specification writer and other architects like interior architects. The leading architect mainly concerns the visual design of the entire building. Since many green products are relatively new, only the architect can perform significant research or find verification that the product is suitable and code-compliant. The Interior architect makes interior design and selects materials/products for interior use. The specification writer often helps architects with materials/products selection by collecting and classifying the information of materials/products. When the green product is suitable to use, the specification writer can incorporate that product in master specification and use it on other projects. Whenever possible and based on the contractual project arrangement, the contractor can give suggestions/recommendations to help architect when he or she didn't have enough information or experience about the materials and products. Moreover, because of the contractors' professional experiences about construction, it is possible for them to check whether the products are used for the right purpose. Also, during the process of material/product selection, the expert of materials characteristics must be the product manufacturers. To assist the architect, specification writer, or contractor with all their knowledge about materials/products, the product manufacturers should follow the technical standards like standards of American Society for Testing and Materials (ASTM) to test each product.

#### 2.2. Typical Product Information for Green Materials

In the last section, we knew the basic knowledge of material/product selection and realized how difficult and time consuming the selection is. To address these problems, the industry provides many ways to help with the selection and try to make the selection easier. In the following paragraphs, two typical products information for green materials provided by the industry are included. One is green product standards and the other is green product directories. Both of them provide useful information of the green materials/products and keep adding more suitable materials/products to their database which help the process of material/product selections.

### 2.2.1 Green Product Standards

Green product standards are a wide range--from government regulations and rules to industry guidelines and the third party certification standards. The Environmental Protection Agency (EPA) Comprehensive Procurement Guidelines (CPG) authorized by the US Congress since 1995 is one of the examples of government regulations and rules. For the purpose of promoting the use of materials recovered from solid waste, CPG provides resources to participants to help them get enough information about recommended practices of buying recovered materials. The materials are grouped into eight categories from construction, landscaping, paper and transportation to vehicular, park and recreation, non-paper office and miscellaneous. The Carpet and Rug Institute (CRI), which provides science-based sources for the facts about carpet and rugs, is an example of industry guidelines. When it comes to third party certification standards of green materials, Forest Stewardship Council (FSC) cannot be ignored. From the first day FSC was formed in 1993, it devoted itself to creating a practice of sustainable forestry

worldwide. Forest Management Standards and the required management plan from every landowner make forests sustainable. FSC even become one of the standards addressed by LEED and FSC-certified products become necessary for sustainable building using wood products.

#### 2.2.2 Green Product Directories

Mostly, green product directories are created based on the LEED requirements. There are more than 10 green product directories in the United States. Most of them provide searchable online database with difference categories of green products for choosing. Collecting green products which meet LEED certification is the main purpose of those green product directories. They serve as a connection between the architects, who need to choose appropriate green products, and the manufactures, which can provide these green products. The green product directories help the architects to make fast and better decisions about selecting materials and also help manufactures to sell their green products. An Atlanta-based company ecoScoreCard was formed in early 2007 and publishes ecoScoreCard which is one of the green product directories for architects when they select materials. In addition to providing the necessary and transparent product documentation for specification and the LEED rating system, experts of ecoScoreCard, update the information of the product they list as frequently as any changes happening in the LEED rating system.

However, no matter how the green product directories provide information about these products, there are still some limitations in the information available to the architects. . Lack of manufacturers all over the states, limited categories of products, high requirements of installations and some weather factors limit the options available to the architects. . Also,

because of the principals in the green product directories almost always refer to the LEED rating system, there are some environmental impacts beyond the consideration of LEED that are likely to be ignored.

#### 2.3. Two Existing Rating Methods

The goal of this section is to review two currently used methods for the green material selection. Several organizations and private companies have established principles to determine how sustainable materials are and how to select them.

### 2.3.1 Green Building Rating Systems

Many developed countries in the world have their own green building rating systems. For example, the United Kingdom has Building Research Establishment Environmental Assessment Method (BREEAM), United States and Canada has Leadership in Energy and Environment Design (LEED), Germany has Deutsche Gesellschaft für Nachhaltiges Bauen (DGNB) and Japan has Comprehensive Assessment System for Built Environment Efficiency (CASBEE). They are all helping the owners and architects to build and design more sustainable buildings. In the United States, LEED covers the whole construction project process from the design phase to the operation phase. It is separated into New Construction (LEED NC), Existing Buildings: Operations & Maintenance (LEED EB: O+M), Core and Shell (LEED CS), Neighborhood Development (LEED ND). There is a specific rating system for each of these particular types of construction. Each of these rating systems contains five major sections: Sustainable Sites, Water Efficiency, Energy and Atmosphere, Materials and Resources, Indoor Environmental Quality. LEED also has an

alternative rating system for international projects. Since its inception in 1998, more than 32,271 projects around the world were certified by LEED, covering 1,875,454,951 square feet (USGBC, usgbc.org, 04/20/2012).

2012 is a critical year for LEED since the new LEED-LEED 2012 will ballot the program during June and launched in November. USGBC is collecting all the public comments from professionals all over the world as this thesis report is being written. From March 1st to the 20th, the third public comment period was open. By comparing the latest version of LEED certification and the prior versions, the differences in the contents of the rating system and the draft scorecards are clear. In order to make LEED more popular and more open to the public, a website called *LEEDuser.com* has been established by the USGBC. *LEEDuser.com* is a forum for public comments which is one further step toward making a more reasonable and completed rating system for the future. As far as now, one of the major changes in the proposed LEED 2012 rating system is to increase the number of LEED AP; Accredited Professionals involved the project from one to three. Under the new GBCI-run accreditation exams are required. Another change refers to some easy-to-get points like installing a bike rack on the building site have become a prerequisite, graded together with other prerequisites. Also, recycled content in LEED raised its threshold. For example, materials made of steel will no longer receive certification points; instead, only "non-structural" steel materials will be allowed to be contributed. In addition, bio-based materials are still seek after and will be awarded certification points, however, just like steel, wood structures will be excluded from the rating. Moreover, lowemitting materials was graded as a general category based on the total performance of various materials before; however, the new rating system provides separately awards for different

materials, in this way, to inspire more effort devoted to the research of lower emitting materials to the environment.

It should be noted that with the proposed changes for Materials and Resources *(USGBC, LEED MR 2012 Changes)* credits will be more difficult to get in this section because of the two more prerequisites and the new adds-in mentioned above. **Figure 2** illustrates how LEED BD+C 2009 changes to 2012 after second public comments are collected, construction and demolition debris management will become one of the prerequisites, and the required credits of transparent non-structural materials as well as avoiding chemicals of concern in building materials are integrated into the new rating system. The LEED 2012, with the help of Environmental Product Declarations (EPDs), makes an all-out effort in creating transparent information of materials.

To conclude, the changes in Materials and Resources, LEED 2012 will become more transparent in product information thereby causing architects to feel challenged in the more transparent material selection condition than before. Whether their traditional ways of material selection are appropriate to the new requirements of LEED requires many more considerations and thoughts. As the information of product becomes more transparent and important, manufacturers need to provide more detailed information about their products to the architect, which means more tests and measurements will be carried on. Whether doing more will cause a rise of the product price also needs some considerations.

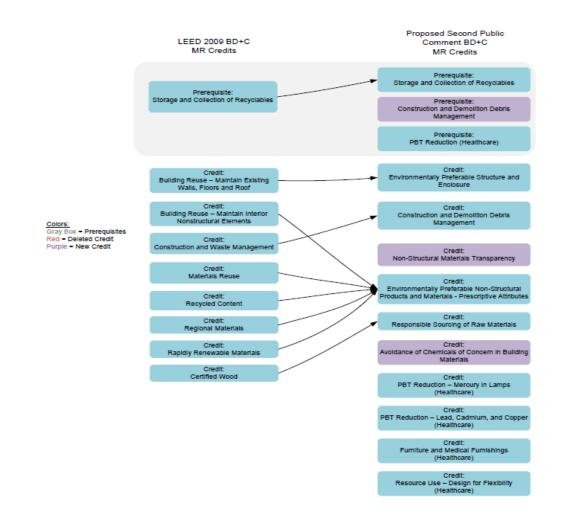


Figure 2-LEED BD+C-MR Credits 2009 and 2012

## 2.3.2 Life-Cycle Assessment and Life-Cycle Inventory

In this section, another common rating method, life-cycle assessment (LCA), was introduced. Also, the quantifying phase of LCA called Life-Cycle Inventory (LCI) was presented to support the introduction of LCA. And, three common tools applying LCA were presented in order to have a better understanding of LCA and LCA tools.

When awareness of protecting the environment increases, industries and businesses alike will be concerned about how their products affect the environment. Many of them have responded to this awareness by providing "greener" products and using "greener" processes. Investigating a way to measure how sustainable the products are becomes a key issue. Life-Cycle Assessment (LCA) as a tool can help the manufacturers to figure out the long-term environmental performance of their products. This concept considers the entire life cycle of a product (Curran, 1996). United States Environmental Protection Agency (EPA) defined LCA as "a technique to assess the environmental aspects and potential impacts associated with a product, process, or service, by: compiling an inventory of relevant energy and material inputs and environmental releases; evaluating the potential environmental impacts associated with identified inputs and releases and interpreting the results to help you make a more informed decision to help architects with their decisions" *(Laboratory)*.

Life-Cycle Inventory (LCI) is the process of quantifying releases for the entire life cycle of a product, process, or activity. LCA is a method of the entire life cycle assessment of product and LCI is one of the most important phases of an LCA. All of releases of a product from raw material extraction through materials processing, manufacture, distribution, use, repair, maintenance, to disposal or recycling are quantified in LCI. Releases are including energy and raw materials, atmospheric emissions, waterborne emissions, solid wastes, etc. According to EPA's 1993 document, "Life-Cycle Assessment: Inventory Guidelines and Principles," and 1995 document, "Guidelines for Assessing the Quality of Life Cycle Inventory Analysis,", four steps of a LCI were defined: "Develop a flow diagram of the processes being evaluated, develop a data collection plan, collect data and evaluate and report results (National Risk Management Research Laboratory and U.S. Environmental Protection Agency, 2006 May)". There are several

LCA tools to aid designers in their analysis, we review three of them ATHENA, BEES and U.S. LCI Database.

#### 2.3.2.1. ATHENA<sup>®</sup> Environmental Impact Estimator (ATHENA<sup>®</sup> EIE)

ATHENA® is a commercial software application that works like estimating software which requires user to fill in project information, such as structural design, assembly, envelope components, etc., and it takes into account the environmental impacts of resource extraction, recycled content, related transportation, on-site construction, regional variations in energy use, transportation and other factors, building type and assumed lifespan, maintenance repair and replacement effects, demolition and disposal, operating energy emissions and pre-combustion effect (ATHENA). Also, after the general information about the project has been defined and the dimensions of structure such as the roof width, roof span, decking type, etc., have been identified, the user can select the materials for wall, opening and envelope in more detail. For example, a roof assembly indicated in Appendix A. Also, the user can add roof membrane, gypsum board, insulation, vapor barrier to the envelope to create an envelope system of a roof showed in Appendix B. After the user has entered all of information, you can generate a bill of materials report to view the quantity of each material showed in Appendix C and a report on environmental performance of the project which contains Energy Consumption, Acidification Potential, Global Warming Potential, HH Resp. Effects Potential, Ozone Depletion Potential, Smog Potential, Eutrophication Potential, and Weighted Resource Use. Moreover, ATHENA provides a good platform for comparing alternative designs of a project. An example of comparison of Smog Potential between Ethylene-Propylene-Diene-Monomer (EPDM) roofing and Polyvinyl-Chloride (PVC) roofing was showed in Appendix D. The user can add totally

different projects or could be the same project using different materials to compare. It's very helpful tool in comparing your baseline design with other alternatives.

#### 2.3.2.2. BEES<sup>®</sup> (Building for Environmental and Economic Sustainability)

The BEES (Building for Environmental and Economic Sustainability) created by (NIST) National Institute of Standards and Technology Building and Fire Research Laboratory is another software applies LCI. It measures the environmental and economic performance of each product included in its product list by using LCA approach specified in the ISO 14040 series of standards. ISO 14040 series of standards describes the principles and framework in details for LCA users which guarantee the valid results of BEES. Compared to ATHENA, the results of BEES<sup>®</sup> are more understandable. It provides a score for each of the attributes being evaluated in terms of both environmental performance and economic performance, and combines these into an overall score for each green product, showed by **Figure 3** below. Also identical to ATHENA, all stages in the life of a product are analyzed; these include raw material acquisition, manufacture, transportation, installation, use and recycling and waste management.

How BEES online software works was presented using an example of selecting floor coverings. After the user clicked on the BEES online software to analyze building products, the webpage showed by **Appendix E**, he or she came to the analysis parameters section. In this section, the user needed to choose the weights for each environmental impact such as global warming, acidification, eutrophication, etc. The user can define the weights as he or she wants or chooses the optional weights provided by BEES stakeholder panel or EPA experts. Also, the user should define the percentage of environmental performance and economic performance, discount rate and the category of products. In this example, we defined 40% to the environmental performance, 2.7 for the discount rate and chose floor coverings of interior finishes. Afterward, the user clicked "Next" button on the right corner, he or she came to the webpage of product selection showed in **Appendix F**. We selected Forbo Linoleum and Generic Nylon Carpet Tile for a comparison and required the system to compute and show the results for us. An example of the report showed in **Appendix G**.

Although BEES contains 230 building products, the selection of green materials is still limited. Neither customized products nor products beyond their product list can be selected and compared.

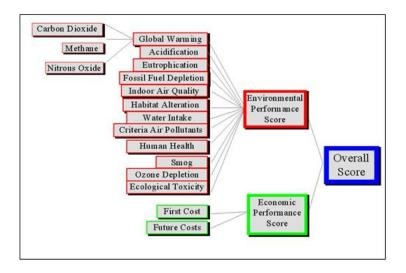


Figure 3-BEES Model (Barbara Lippiatt, Anne Lanfield Greig and Priya Lavappa, 2011)

## 2.3.2.3. U.S. Life-Cycle Inventory (LCI) Database

This database is created by National Renewable Energy Laboratory (NREL) and its partners. This publicly available database allows users to review objectively and compare analysis results that are based on similar data collection and analysis methods. It covers 19 categories in the industry from air, rail, and truck to mining, utilities and water.

In this chapter, some basic knowledge of material/product selection has been reviewed, such as the material/product selection process, all participants responsibility of material/product selection, information and methods the industry used in this process, etc. Both product information and existed rating methods help architects understand the products better and make their minds clear. However, LEED MR takes material/product selection as a whole by ignoring the selection of each material, especially for materials/products without LEED features. Moreover, even though materials with LEED features such as the recycled content, certified wood and regional materials did use less energy in certain phases of their life time than materials without LEED features, LEED MR doesn't care about the total life-cycle consumption of materials. And for now, although software of LCA and LCI fill the gap ignored by LEED, the limited amount of products in product lists and limited software design make customized software and freely information insert out of the question. Also, if LCA cannot combine with LEED requirements, it is not easy for the industry to accept such difficult and time-consuming assessment of each material/product.

# Chapter 3 <u>A Proposed Comprehensive Rating Method</u>

## 3.1 A Proposed Comprehensive Rating Method

In order to address the issues noted in the previous chapter, it is herein proposed to develop the concept of a comprehensive rating method by combining two of the existing green material /product methods: LEED and BEES, and matching these to building performance as indicated in **Figure 4** below. In this way the initial LEED requirements for environmental performance of the product are tracked through its long-term impact to the environment during its life cycle. In addition, the economic performance measured by the initial and life cycle product costs are also incorporated in the assessment. Finally, the expected environmental and economic performance of the selected material/product is correlated to the expected design performance for the building. For example, the choice of the wall insulation products directly influences the thermal comfort of building. And the materials credits are sourced from LEED requirements and extended to the product life cycle. All of the requirements in LEED related to the materials are included in the material credits-LEED section.

Building Performance	LEED	BEES	Comprehensive Rating Method
Building Performance	Materials Credits- LEED	Environmental Performance	Environmental Performance
		Economic Performance	Economic Performance
			Building Performance
			Materials Credits-LEED

#### Figure 4-Three Components Integration

The proposed comprehensive rating method contains four sections: environmental performance, economic performance, building performance and material credits-LEED as shown in Figure 5 below. The Environmental Performance is assessed through eight factors: fossil fuel consumption, acidification potential, global warming potential, human health respiratory potential, ozone depletion potential, smog potential, eutrophication potential and weighted resources use (water intake). Those factors are either internationally accepted or are referenced measures in various international standards documents related to buildings and their evaluations are from international standards such as ISO 21930 & ISO 21931 and International Green Construction Code. The Economic Performance of the material/product is measured through two cost factors: first cost and future costs of a product which cover the life cycle of the product. The Building Performance covers aesthetic aspect of a product like available colors and texture, energy efficiency, indoor air quality, thermal comfort, lighting comfort and acoustic comfort. A given product may not have all of them. As an example, an interior light fixture can only relate to the lighting comfort and aesthetic aspect of the building. The Material credits are often involved in the specifications of any project. Architects require each manufacturer to provide the information about their products and all the information related to the LEED requirements are enclosed in the material credits sheet (Appendix I). This information acknowledges states whether the product can reduce the heat island effect or not; whether it contains FSC certified wood or recycled content; whether the materials made of the product are regional materials or low emitting materials. For instance, PVC (Polyvinyl-Chloride) roof membrane produced by Sika Corporation contains 9% pre-consumer/ 1% post-consumer recycled content refer to the technical report of PVC roof membrane (Sika Corporation).

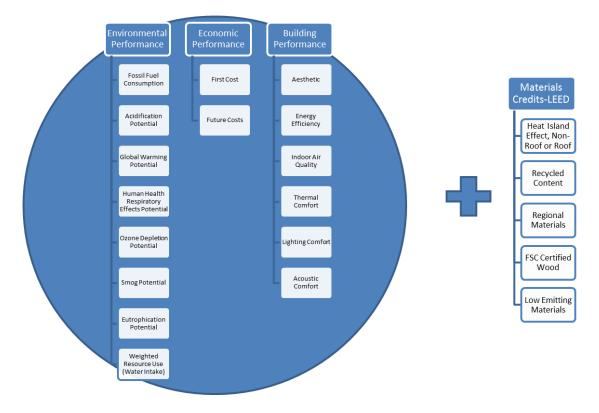


Figure 5-The Comprehensive Rating Method

## 3.2 Advantages of the Comprehensive Rating Method

From the comparison of the two existing rating methods and the comprehensive rating method, the latter method captures mainly three important aspects needed for a thorough evaluation of the "green" characteristics of any given material/product: it provides an integrated short term/long term approach for the selection of sustainable materials, it integrates ideology and practice, and it quantifies benefits and costs.

First, the comprehensive rating method includes almost every consideration the architect thinks about during material selection and all of the considerations are grouped into four categories. This ideology guides the architect to systematically and explicitly consider the requirements of environment, economy, building performance and LEED rating system. The more comprehensive considerations the architects give to these factors, the better selections on materials they make. From the owner's perspective, their concerns about the economic performance of the project are also addressed. The first cost of the project must be controlled within the budget, but given considerations to long-term cost implications for the facility operation and maintenance provides a wider picture of the real economic benefits on the use of green products. Building performance is the second most important factor to the owner, the comprehensive approach allows to include considerations such as how the building looks like, how to reduce the energy bill and how comfortable the people feel when they go inside the building or stay in the building. The comprehensive rating method for material/product selection allows the architect to address most of the owner concerns.

Second, the part of requirements about the selection of materials embodied in the LEED rating system is involved in this comprehensive rating method. The combination of environmental performance, economic performance, building performance for the project together with material credits-LEED allows the architect to take a more comprehensive approach in improving the whole performance of the project by considering not only factors specific to the materials, but also from the standard used by the industry in measuring sustainability of a building. Any updating information about the industry and the requirements of LEED can be included in Material Credits-LEED section of the comprehensive rating method. Moreover, by the guide of this comprehensive rating method, it is easy for the architects who have not been involved in any sustainable building design to follow the important factors they should be concerned when they first select materials for sustainable building projects.

Third, when all the different considerations can be quantified, tradeoffs become less difficult. The comprehensive rating method is to provide a helpful way of measuring all of the tradeoffs for architects. Using this method, the architect can first assign an equal weight to each category when they only have a general understanding on the project. As the project development proceeds and the design becomes more detailed, architects can change these weights as they sees it fit based on the specific demands and objectives of the project. For environmental and economic performance, architects can refer to LCA tools and the weighted grade provided by the experts of EPA (Environmental Protection Agency). For material credits-LEED, architects can use the LEED rating system and its checklist. Only for the building performance, architects should refer to their experiences about the materials or ask contractors and manufacturers for such information.

The next chapter illustrates the application of the method through a case study.

## Chapter 4 Case Study: WPI Sports and Recreation Center

In this chapter, information such as the specifications and design drawings of WPI Sports and Recreation center was used to provide a specific example of material/product selection applying the comprehensive rating method. The EPDM (Ethylene-Propylene-Diene-Monomer) roof and PVC (Polyvinyl-Chloride) roof derived from the specifications were used to simulate the architect's considerations on how to select material/product between a baseline design (PVC roof) and an alternative design (EPDM roof). These two roofs are analyzed separately and compared with each other under heading evaluation. Same weights for each factor are applied in the comparison to show how architects make material/product decision in the beginning of the project when they only had a general understanding on the project. The result of the comparison showed in the section of preliminary results. Afterwards, different weights for factors are enclosed under heading quantification in order to create the level of green of each material/product.

### 4.1 Case Introduction

The case study used in this thesis is the Sports and Recreation Center (Rec. Center) in Worcester Polytechnic Institute (WPI). The Rec. Center is under construction and is scheduled to open in August 2012. Rec. Center was chose by this thesis because of two reasons. The first one is that The Rec. Center was designed to attain at least LEED silver certification which is exactly the case of selecting sustainable materials. Second, information of the Rec. Center is reachable since the writer of this thesis is studying in WPI. There are basically 12 LEED features<sup>1</sup> designed for Rec. Center:

- High efficiency lighting systems. The average lighting power density target was in the 0.6 to 0.8 W/SF range, compared with the code allowed 1.5w/sf. This was achieved using high efficiency ballasts and luminaires and LED lighting as appropriate.
- Energy saving ceiling mounted passive infrared and dual technology type sensors occupancy sensors, are used. These sensors automatically turn off lights and HVAC equipment after a pre-set time delay when the space is not occupied.
- A time clock / photocell lighting control system for exterior lighting systems.
- A desiccant wheel energy recovery ventilation system for all suites and apartments.
- Evaporative coolers on the ventilation units to supplement the air-cooled DX cooling system.
- ECM motors and a variable flow fan coil system for each HVAC unit serving each suite and apartment.
- Chilled beam systems for common, low occupancy areas.
- Substantial day lighting usage for the different occupancies in the building.
- Exterior shading components (non-mechanical) for the optimization of energy and day lighting.

<sup>&</sup>lt;sup>1</sup> 12 LEED features as provided by the lead architect of the Rec. Center

- Building envelope options for optimizing building performance.
- Demand control ventilation systems.
- Solar thermal domestic water heating.

Besides the 12 LEED features, according to the LEED scorecard designed for the Rec. Center (see **Appendix H**) and the Material Credits Documentation Sheet of the specifications (see **Appendix I**), materials with LEED features such as heat island effect, recycled content, FSC certified wood, regional materials and low emitting materials are required.

## 4.2 Interview with Building Designers

In the morning of March 13<sup>th</sup>, 2012, we had a conference call with the building designers. It included three participants from the design team of the architect's firm: the lead architect, the interior architect and the specification writer. Before the conference a set of questions related to the material/product selection process were sent to these individuals for discussion. These questions are listed below.

Question 1. Did you create a list of materials products for the Rec. Center that meet LEEDs requirements? If so, how it was created? What percentage of specified materials/products have you specified before? What percent of these are materials/products you have never specified before? To what extent did you get the owner/contractor's input in selecting these materials? Question 2. Do you use any other criteria beyond Material Credit Documentation Sheet (included in the specifications for the Rec. Center) to meet LEED standard in Material and Resources?

Question3. Do you have any internal rules (company procedures/policies) at your firm on how to go about product selection?

Question4. How do you make a final decision about products without LEED features and with LEED features?

Question5. What criteria do you apply when selecting products and sustainable products?Question6. For green products, do you use any Life-Cycle Assessment tools to determine the green benefits of the material/product?

Question7. With regards to life-cycle assessment, do you use any of ATHENA, BEES, SETAC, ISO 14040 Environmental Management, U.S.Life-Cycle Inventory (LCI) Database?

Question8. Which--between cost and environmental--performance of a product is more important in selecting the material/product?

At the telephone conference, not all the questions were answered in the order they were sent, however a rich discussion around these questions took place. The following text describes the highlights on the most interesting aspects of this discussion.

First, building designers often hire consultants who have significant experience in selecting materials to assist them. The design team also collects information from their own project database on this regard and/or consults internally with their own design experts. When there are some brand new products which they are not familiar with, they typically conduct additional research on how those products are expected to perform and how they have been used in other projects. Also some manufacturers directly contact the firm's design professionals to promote the use of new products and supply written documentation for reference. Before

the design team makes a decision on which product to use, they always go for all the reachable information about the product and its materials, such information as online product technical report, literature about the materials, or LEED checklist to see how the product function and whether the product include requirements in LEED.

Secondly and with relation to the use of Life Cycle tools such as ATHENA and BEES, it was mentioned that they were aware of them but these are not used in all projects. When they do, ATHENA is their most common choice.

Third, the owner project preferences and budget limitations are the most important things the design team should always keep in mind. Whenever the designer chose material/product, he or she had to refer to the preferences of the owner and budget limitations. The designer made a lot of effort to balance the use of materials/products and the budget limitations.

Fourth, although during the design, the lead architect, the interior architect and the specification writer have different responsibility, they communicate with each other quite frequently. Meeting twice a day is the lowest requirements for them to talk about what they have done, what are needed to be done and what are the difficulties they met during the selection.

Fifth, any proposed material substitutions by contractors should be enclosed in the bidding documents in several locations such as specifications, bid form, agreement, etc. And if the substitutions include green properties such as volatile organic compounds (VOC), recycled content and distance from manufacture plant to construction site, that information must be clearly documented in the bidding documents for the design team to make decisions.

Sixth, the design team usually follows up in observing product performance in the long-term performance. However, such follow-up is quite difficult when they ask the feedback from occupants. And when the product has very poor perform during project operation, they will get complains from the owner or the occupants. An example for this is the bamboo flooring they used for previous project. The bamboo flooring is so soft that there will have dents when women wear high heal walking on it.

### 4.3 Compilation of Materials

As mentioned above the Recreation and Sports Center (Rec. Center) was designed to attain at least LEED silver certification. Therefore, in order to better understand how this design is reflected in the materials and products selected for this purpose, a product list attached in **Appendix J-Appendix FFFF** from the design specifications of this facility was compiled. The product list contains major five sections: Concrete showed in **Appendix J-Appendix R**, Masonry showed in **Appendix S-Appendix CC**, Steel showed in **Appendix DD-Appendix TT**, Wood showed in **Appendix UU-Appendix XXX** and Roof showed in **Appendix YYY-Appendix FFFF**. The total amount of products include in the specification of Rec. Center are more than 7000. The major five sections including 1000 products were selected these products are the necessary materials in every project and the common material/product of each section is limited to two or three.

The roof section was selected first for the purpose of illustrating the process of the comprehensive rating method and testing implementation of the proposed method. More specifically, two materials were evaluated: the base line design PVC (Polyvinyl-Chloride) roofing and an alternative design EPDM (Ethylene-Propylene-Diene-Monomer) roofing.

# 4.4 Evaluation

Following the steps of the proposed comprehensive method, the first one is to find out the environmental performance of each product. For this purpose, ATHENA Impact Estimator, one of LCA tools, was used to report the environmental performance. Then preceding sequentially, step by step the economic performance, building performance and material credits for PVC and EPDM roofing were evaluated by following specific rubrics for each factor.

# 4.4.1. Environmental performance

Two kinds of roofing were evaluated according to the eight factors involved their product lifecycle as shown in **Figure 6** below:

ltem	Measurements	EPDM Roofing	Unit	PVC Roofing	Unit
1	Acidification	21,500	millimoles	54,500	millimoles
2	Ozone Depletion Potential	0.000009	Grams	0.0000001	Grams
3	Eutrophication Potential	2	Grams	2	Grams
4	Global Warming Potential	7,160	Grams	9,360	Grams
5	Fossil fuel Consumption	144.06	MegaJoules	214.94	MegaJoules
6	Human Health Respiratory Effects Potential	9	Grams	20	Grams
7	Smog Potential	20	Grams	30	Grams
8	Weighted Resource Use	9.41	L	11.95	L

# Figure 6-Environmental Performance in Life-Cycle<sup>2</sup>

All of the numbers above are derived from ATHENA Impact Estimator for Building. Since the final report from ATHENA cannot show the exactly amount of consumption with the chart, instead, several software adjustments are made to show the consumption beside the project name. In **Appendix GGGG-Appendix NNNN**, the exactly amount of consumption for each factor

<sup>&</sup>lt;sup>2</sup> Figure 6 is source from ATHENA Impact Estimator for Building

of 1 square foot roof was showed. Take the 20 grams smog potential consumption of EPDM roof membrane for an example. Smog potential consumption is measured by NOx equivalent mass; the 20 grams smog potential consumption means EPDM roofing release 20 grams NOx to the environment in its life time. (More information refers to Athena Impact Estimator for Buildings V 4.1 Software and Database Overview (*ATHENA Impact Estimator for Buildings, 2010*)). These different units as indicated in **Appendix GGGG-Appendix NNNN** are transferred into the units shown in **Figure 6** above in order to compare with the yardstick.

#### 4.4.2. Economic Performance

#### First cost

According to online roof price calculator, EPDM roofing cost less than PVC roofing. EPDM roofing cost around \$180,000 and PVC roofing cost around \$250,000 for a 107ft×248ft roof (\$6.78/S.F. for EPDM roof and \$9.42/S.F. for PVC roof) which is a low slope roof and needs R-20 insulation. The dimension of the roof was got from the architectural drawings of the Rec. Center showed in **Appendix OOOO and Appendix PPPP**. Referring to the specification of Rec. Center, "H. Roofing system insulation shall provide a five year aged "R" value of 20.0, unless otherwise indicated on Drawings. I. For tapered insulation the "R" value stated is to be considered an overall average "R" value.", and "J. Energy Performance: Provide roofing system that is listed on the DOE's ENERGY STAR "Roof Products Qualified Product List" for low -slope roof products."

### **Future Cost**

According to online roof price calculator in MA (*Roofing Calculator*), PVC roofing has energy savings in MA (around \$4,000) and has an expected life for more than 30 years. However,

EPDM roofing has no energy savings and its life time is 10-15 years as shown in **Appendix QQQQ**.

When compare the life-cycle cost of EPDM roof and PVC roof, formula  $DPV = \frac{FV}{(1+i)^n}$  from discounted cash flow analysis in finance was used to calculate the discounted present cost of EPDM roof and PVC roof. i is the inflation rate which equal to 2.55% sources from **Appendix RRRR and Appendix SSSS.** Then, the total life-cycle discounted cost of EPDM roof is P =  $\frac{180,000}{(1+2.55\%)^{15}} + 180,000 = 303,377.95$  and the total life-cycle discounted cost of PVC roof is P =  $\frac{-4000}{(1+2.55\%)^{30}} + 250,000 = 248,120.7$ . Therefore, the sub-result of economic performance is that PVC roof cost less than EPDM roof in their 30 years life time.

# 4.4.3. Building Performance

Building performance contains aesthetic aspect, energy efficiency, indoor air quality, lighting comfort, thermal comfort and acoustic comfort which directly relate to the occupants' feeling. Since the use of roof doesn't relate to indoor air quality, lighting comfort and acoustic comfort, these factors are not involving in building performance of roof.

#### Aesthetic Aspect

Referring to product information, PVC membrane provides several colors for the roof; however, EPDM membrane only provides white on black. From this point, the selectable colors PVC membrane provides make other materials such as exterior wall to have more optional colors which meets the aesthetic need of the Rec. Center better. Even though the color of the roof

wasn't explicitly specified in the specifications, the architect can choose a color from several available colors to fit the color of the building façade and the surrounding environment.

#### Energy Efficiency

Energy Efficiency is considered the energy saving of each year or the life time of the product to ensure its durability. As mentioned before, PVC roofing can save around \$4,000 energy for the Rec. Center. According to the data of U.S. Energy Information Administration *(EIA, 2012)*, the average cost per kilowatt hour (KWH) for all sectors and all kinds of project was 9.44 cents. Therefore, the PVC roofing can save around 42372 KWH for its 30 years life time. Comparing PVC and EPDM roofing in energy efficiency, PVC overrides EPDM roofing not only in the energy saving, but also for its twice longer life time.

### **Thermal Comfort**

R-value must be the best measurement for thermal comfort. The Rec. Center requires a five year 20 R-value in the specifications for the roof which both PVC and EPDM roofing must meet.

#### 4.4.4. Material Credits-LEED

### Heat Island Effects

LEED uses Solar Reflectance Index (SRI) to measure the extent of heat island effect. From the product technical report of PVC and EPDM membrane, SRI of Sarnafil G410 PVC white membrane from Sika Sarnafil is 104 and SRI of Non-reinforced White EPDM white on black membrane from Firestone is 105.

### **Recycled Content**

According to the product technical report of PVC membrane (*Sika Corporation*) and EPDM membrane (*Firestone Building Products*), PVC membrane 10' and 5' can provide 9% preconsumer or 1% post-consumer recycled content but EPDM membrane cannot provide any recycle content.

#### **Regional Materials**

PVC membrane produced by Sika Sarnafil Inc. is sold directly to a select group of trained, authorized contractors. In New England region, they have almost 24 elite contractors who not only provide the PVC membrane to their customers, but also provide construction and installation service. However, EPDM produced by Firestone can only produce in Prescott, AR.

#### Low Emitting Materials

The specifications of Rec. Center require the VOC (volatile organic compounds) limits by using EPA Method 24 which attached in **Appendix TTTT**. Requirements for PVC and EPDM roofing are same.

#### 4.5 Preliminary Results

In the step by step evaluation for the four sections above, preliminary results can be achieved. Among these evaluations, not all of them are easy to compare between EPDM and PVC roof. Some of them have the specific results from a specific method, and some are not. When the architect only knows general information of a project, he or she may just place a check mark to show which material is better than the other. The results as shown in tables below are the initial results under this condition. After getting the sub results from each section, the final result can be made.

For the marks below, the one which placed a check mark means the better one. When the analyzed result are same, both of them were put letter "same". And "---"was placed to show the factors are not relevant to the selection of EPDM roof or PVC roof.

Environmental Performance in Life-Cycle
---

		EPDM	PVC
Number	Factors	Roofing	Roofing
1	Ozone Depletion Potential		V
2	Eutrophication Potential	same	same
3	Global Warming Potential	V	
4	Fossil Fuel Consumption	V	
5	Human Health Respiratory Effects Potential	V	
6	Smog Potential	V	
7	Weighted Resource Use	V	
8	Acidification Potential	V	
	Sub-result	V	

Table 1-Environmental Performance in Life-Cycle-EPDM and PVC Roofing

# Economic Performance in Life-Cycle

Number	Factors	EPDM Roofing	PVC Roofing
1	First Cost	<mark>\$6.78/S.F.( √)</mark>	\$9.42/S.F.
2	Future Cost		<mark>\$4000 for 30 Year(v</mark> )
	Sub-result	\$303,377.95	<mark>\$248,120.73 (√)</mark>

Table 2-Economic Performance in Life-Cycle-EPDM and PVC Roofing

٦

Building Pe	erformance		
Number	Factors	EPDM Roofing	PVC Roofing
1	Aesthetic Aspect		V
2	Energy Efficiency		V
3	Indoor Air Quality		
4	Thermal Comfort	same	same
5	Lighting Comfort		
6	Acoustic Comfort		
	Sub-result		V

Table 3-Building Performance-EPDM and PVC Roofing

Materials	Credits-LEED		
		EPDM	PVC
Number	Factors	Roofing	Roofing
1	Heat Island Effects	V	
2	Recycled Content		V
3	Regional Materials		V
4	FSC Certified Wood		
5	Low Emitting Materials	same	same
	Sub-result		V
	Final Result (with equal weight for each		
	factor)		V

Table 4-Material Credits-LEED-EPDM and PVC Roofing

In conclusion, with the equal weight for each factor of the comprehensive rating method, PVC roof is better than EPDM roof. The evaluation and its preliminary result is an example to show how the comprehensive rating method works in the beginning of the project when the architect is not able to give the specific weights for each factor.

# 4.6 Quantification

Although doing research on green materials/products is the responsibility of each architect, with lots of tasks to do architects may not have time to do material/product research. Quantifying the result of material/product selection, first help the architect to have a clear mind and to think about the priority of each factor by giving weights to each factor. Also, guide

them to select materials using the level of green for each material/product. The level of green is a range of scores that can be created for each material/product. For the method of quantification, weighted evaluation approach was used. This approach is commonly applied in value engineering when a project has several available design alternatives to choose. Since the principle of this approach is quite similar to the selection of different materials/products with the same function, the approach will be used for materials/products selection. Moreover, this approach involves the weights and performance rating which can be very helpful to get the level of green based on the final scores of each material/product.

Basically, the process of quantification sourced from weighted evaluation approach (Hunter, 2002) contains the following four steps:

1. Identify decision criteria based on project objectives and requirements.

2. For each criterion *i* define: – Weighting factor Wi based on preferences and trade-off analyses.

3. For each solution alternative *j* calculate:

Performance rating Pij = rating on a scale of 1 (low) to 10 (high).

– Total Performance =∑ Wi Pij

- Value = Total Performance/Cost

4. Use Value to select amongst alternatives.

In the quantification of the comprehensive rating method, the first step of weighted evaluation approach was addressed before. Decision criterions of weighted evaluation approach are factors in the comprehensive rating method such as smog potential in the environmental performance section, first cost in the economic performance section, thermal comfort in the building performance section, and FSC certified wood in the material credits-LEED section, etc. Then the second step becomes identify weight for each factor involved in the evaluation. This is done by comparing the relative importance between two factors in one section. Take environmental performance for example, the rating is from the BEES Normalization Values indicated by **Figure 9** developed by U.S. EPA Office of Research and Development. The third step is to figure out the performance rating Pij for each factor. The rating is on a scale of 1 (low) to 10 (high). Also in the third step, the results, Wi and Pij, from previous two steps are put together and multiply to get the weighted performance of each factor. Then the total weighted performance of particular product is obtained by adding all the weighted performance of each factor. And the total weighted performance of each product called "the level of green". Refer to the principle of the approach, the lower score means the higher level of green. From this point, there is no need to calculate the value mentioned in the step four of the weighted evaluation approach since the comprehensive rating method embodied the life-cycle cost of each material/product in economic performance section.

The following sections illustrate, the process discussed above to determine how "the level of green" is created using the example of one product of Ethylene-Propylene-Diene-Monomer (EPDM) roof membrane called EcoWhite EPDM by Firestone Building Products.

#### 4.6.1. Environmental Performance Scores

As defined above, the second step is to identify the weights for each factor. The process of quantification is staring from the second step. In the environmental performance section of this method, the weights of the factors are sourced from the weights from BEES which were

concluded from the opinions of EPA Science Advisory Board. In **Figure 7**, there are 12 factors and 12 corresponding weights from BEES provided by EPA which are different from the 8 factors from ATHENA. The comparison of these differences was indicated in **Figure 8**. Because the comprehensive rating method uses LCA tools, BEES and ATHENA, and the environmental factors in this method must be consistently; therefore, the same 8 factors are used in the comprehensive rating method and the other 4 factors (highlight in **Figure 8**) were not included. But the only problem here is to transfer the weights for 12 factors into weights for 8 factors. The weights for 12 factors of BEES are showed again in **Table 5**. The weights for the 8 factors based on the weights of 12 factors are calculated and normalized to 100 points as shown by **Table 6**. For example, the raw score of Ozone depletion potential is 5 (see **Table 6**) which is same as the weight of ozone depletion potential in **Table 5**. And the weight 9 of ozone depletion potential in **Table 6** is equal to (5/56)\*100 which is (raw score/total raw scores)\*100.

BEES online			
ne	Analysis	Help	
	<sup>ghting</sup> fined Weights ence Advisory Board-	based 💌	
View Predet	fined Weights ence Advisory Board-		
View Predet	fined Weights ence Advisory Board- Impact	based 💌 Weight	
View Predet	fined Weights ance Advisory Board- Impact ming	Weight	
View Predet	fined Weights ence Advisory Board- Impact ming	Weight 16	
View Predet	fined Weights ance Advisory Board- Impact ming 1 ion	Weight 16 5	
View Predel EPA Scie Global War Acidification Eutrophicat	fined Weights ance Advisory Board- Impact ming 1 ion Depletion	Weight 16 5 5	
View Predel EPA Scie Global War Acidification Eutrophicat Fossil Fuel	fined Weights ence Advisory Board- Impact ming 1 ion Depletion Quality	Weight 16 5 5 5 5	
View Predel EPA Scie Global War Acidification Eutrophicat Fossil Fuel Indoor Air C	fined Weights ence Advisory Board- Impact ming 1 ion Depletion Quality rration	Weight 16 5 5 5 11	
View Predet EPA Scie Global Wan Acidification Eutrophicat Fossil Fuel Indoor Air C Habitat Alte	fined Weights ence Advisory Board- Impact ming 1 ion Depletion Quality eration ie	Weight 16 5 5 5 11 16	
View Predet EPA Scie Global War Acidification Eutrophicat Fossil Fuel Indoor Air O Habitat Alte Water Intak	fined Weights ence Advisory Board- Impact ming 1 ion Depletion Quality eration ie	Weight 16 5 5 5 11 16 3	
Citew Predet	fined Weights ence Advisory Board- Impact ming 1 ion Depletion Quality eration ie	Weight 16 5 5 5 11 16 3 6	
View Predet EPA Scie Global War Acidification Eutrophicat Fossil Fuel Indoor Air O Habitat Alte Water Intak Criteria Air Smog	fined Weights ence Advisory Board- Impact ming Depletion Quality rration e Pollutants	Weight 16 5 5 5 11 16 3 6 6 6	
View Predet EPA Scie Global War Acidification Eutrophicat Fossil Fuel Indoor Air O Habitat Alte Water Intak Criteria Air Smog Ecotoxicity	fined Weights ence Advisory Board- Impact ming n ion Depletion Quality rration e Pollutants letion	Weight 16 5 5 5 11 16 3 6 6 6 11	

# Figure 7-Environmental Performance Weights of BEES

	Environmental Performance					
Number	Factors From ATHENA	Factors From BEES	Number			
1	Ozone Depletion Potential	Ozone Depletion Potential	1			
2	Eutrophication Potential	Eutrophication Potential	2			
3	Global Warming Potential	Global Warming Potential	3			
4	Fossil Fuel Consumption	Fossil Fuel Consumption	4			
5	Human Health Respiratory Effects Potential	Human Health Respiratory Effects Potential	5			
6	Smog Potential	Smog Potential	6			
7	Weighted Resource Use (Water Intake)	Weighted Resource Use (Water Intake)	7			
8	Acidification Potential	Acidification Potential	8			
		Habitat Alteration	9			
		Criteria Air Pollutants	10			
		Ecotoxicity	11			
		Indoor Air Quality	12			

# Figure 8-Comparison of 7 Factors and 12 Factors

Environmental Performance Weights of BEES			
Item	Weight		
A. Ozone Depletion Potential	5		
B. Eutrophication Potential	5		
C. Global Warming Potential	16		
D. Fossil fuel Consumption	5		
E. Human Health Respiratory Effects Potential	11		
F. Smog Potential	6		
G. Weighted Resource Use( Water Intake)	3		
H. Acidification	5		
TOTAL			

# Table 5-Weights for 7 Factors from BEES

Environmental Performance			
Item	Raw Score	Weight	
A. Ozone Depletion Potential	5	9	
B. Eutrophication Potential	5	9	
C. Global Warming Potential	16	29	
D. Fossil fuel Consumption	5	9	
E. Human Health Respiratory Effects Potential	11	20	
F. Smog Potential	6	11	
G. Weighted Resource Use	3	5	
H. Acidification	5	9	
TOTAL	56	100	

Table 6-Environmental Performance Weights

Then the third step is to create a performance rating with a scale of 1 to 10 to determine the specific rating for the factors of each product. According to the scoring method of BEES (The National Institute of Standards and Technology (NIST)), Normalization Values in **Figure 9** can be the yardstick and are the highest ratings for the performance rating. The performance rating equals 10 times of the ratio of the consumption of each factor to the highest rating showed in **Table 7**. For example, the performance rating of item G weighted resource use (water intake) in **Table 9** is 0.000177561, which is calculated from dividing the consumption of each factor by the highest rating in **Table 8** (9.41/529,957.75)\*10. Therefore, the weighted performance in **Table 9** of weighted resource use is 0.0005912 which is the result of multiplying 0.000177561 by 5 which is the item weight.

	Normalization Value		
Impact			
Global Warming	25 582 640.09 g CO2 equivalents/year/capita		
Acidification	7 800 200 000.00 millimoles H+ equivalents/year/capita		
Eutrophication	19 214.20 g N equivalents/year/capita		
Fossil Fuel Depletion	35 309.00 MJ surplus energy/year/capita		
Indoor Air Quality	35 108.09 g TVOCs/year/capita		
Habitat Alteration	0.00335 T&E count/acre/capita <sup>a</sup>		
Water Intake	529 957.75 liters of water/year/capita		
Criteria Air Pollutants	19 200.00 microDALYs/year/capita		
Smog	151 500.03 g NOx equivalents/year/capita		
Ecological Toxicity	81 646.72 g 2,4-D equivalents/year/capita		
Ozone Depletion	340.19 g CFC-11 equivalents/year/capita		
Human Health	158 768 677.00 g C7H7 equivalents/year/capita		

BEES Normalization Values

\*One acre is equivalent to 0.40 hectares.

**Figure 9-BEES Normalization Values** 

Environmental Performance Rating				
	Unit of			
Item	Measurement	0-1(result times 10 to get 1-10 rating scale)		
A. Ozone Depletion Potential	g	0-340.19		
B. Eutrophication Potential	QQ	0-19,214.2		
C. Global Warming Potential	gg	0-25,582,640.09		
D. Fossil fuel Consumption	MJ	0-35,309		
E. Human Health Respiratory Effects Potential	gg	0-158,768,677		
F. Smog Potential	gg	0-151,500.03		
G. Weighted Resource Use (Water Intake)	L	0-529,957.75		
H. Acidification	millimoles	0-7,800,200,000		

Table 7-Environmental Performance Rating Parameters

ltem	Measurements	EPDM Roofing	Unit	Yardstick	Unit
1	Acidification	21,500	millimoles	7,800,200,000.00	millimoles
2	Ozone Depletion Potential	0.000009	Grams	340.19	Grams
3	Eutrophication Potential	2	Grams	19,214.20	Grams
4	Global Warming Potential	7,160	Grams	25,582,640.09	Grams
5	Fossil fuel Consumption	144.06	MegaJoules	35,309.00	MegaJoules
6	Human Health Respiratory Effects Potential	9	Grams	158,768,677.00	Grams
7	Smog Potential	20	Grams	151,500.03	Grams
8	Weighted Resource Use	9.41	L	529,957.75	L

Table 8-Environmetal Performance Report from ATHENA

Environmental Weighted Performance	2			
Item	Item Weight	Unit of Measurement	Performance Rating	Weighted Performance
A. Ozone Depletion Potential	9	g	2.64558E-08	0.000002
B. Eutrophication Potential	9	g	0.001040897	0.0092937
C. Global Warming Potential	29	g	0.002798773	0.0799649
D. Fossil fuel Consumption	9	MJ	0.040799796	0.3642839
E. Human Health Respiratory Effects				
Potential	20	g	5.66862E-07	0.0000111
F. Smog Potential	11	g	0.001320132	0.0141443
G. Weighted Resource Use	5	g	0.000177561	0.0009512
H. Acidification	9	millimoles	2.75634E-05	0.0002461
TOTAL PERFORMANCE				0.46889

 Table 9-Environmental Weighted Performance of EPDM Roof Membrane

# 4.6.2. Economic Performance Scores

Economic Performance	
	B. Future Cost
A. First Cost	A
B. Future Cost	

Table 10-Economic Performance Weighting

In economic performance section showed in **Table 10**, first cost and future cost need to be weighted. Compare first cost to future cost, the first cost typically overrides the future cost unless the life time of a project is between 5 to 10 years refer to the leading architect of the Rec. Center. Then the raw score in **Table 11** shows the weights of two factors. First cost and future cost comprise the total life cycle cost of each product.

Economic Performance								
Item	Raw Score	Weight						
A. First Cost	1	50						
B. Future Cost	1	50						
TOTAL	2	100						

Table 11-Economic Performance Weights

After having the weights for each factor, it is time to figure out the rating parameters. First the unit of measurements for first cost and future cost are dollar per square foot. Also according to RSMeans online version (RSMeans), the cost of most products is below 100 dollar per square

foot, therefore the 10 scales with the same break down extent 10 are showed in **Table 12**. In the case of EPDM roof membrane, the cost of that is around \$6.78/S.F. which is in the range of 0 to 9 as shown in **Table 12**, so the performance rating of EPDM roof membrane's first cost is 1. Using the same way, the future cost is 1. The result of EPDM roof membrane's economic weighted performance is showed in **Table 13**.

Economic Perfo	Economic Performance Rating											
	Unit of											
ltem	Measurement	1	2	3	4	5	6	7	8	9	10	
A. First Cost	\$/sf	0-9	10-19	20-29	30-39	40-49	50-59	60-69	70-79	80-89	90+	
B. Future Cost	\$/sf	0-9	10-19	20-29	30-39	40-49	50-59	60-69	70-79	80-89	90+	

### Table 12-Economic Performance Rating Parameters

Economic Weighted Performance										
Item	Item Weight	Unit of Measurement	Performance Rating	Weighted Performance						
A.First Cost	50	\$/sf	1	50						
B. Future Cost	50	\$/sf	1	50						
TOTAL PERFORMANCE				100						

## Table 13-Economic Weighted Performance of EPDM Roof Membrane

#### 4.6.3. Building Performance Scores

In the building performance section, five factors needed to be weighted first. The weights which showed in **Table 14** were the result of some discussions between the writer and the design team of the Rec. Center. And the result is concluded in **Table 15** using the same method mentioned in environmental performance scores.

The building performance rating parameters were shown in **Table 16**, the parameters and possible results were analyzed one by one.

First, since the aesthetic aspect includes the available colors and textures for each product, the online product categories for most of the products were used. After analyzing, the results are mostly range from 1 to 10 available colors and textures. Then in order to keep the principle that the lower rating, the better performance, 1 was set as more than 10 available options until 10 was set as only 1 option.

Second, the energy efficiency is measured by the electric savings during operation and maintenance. 1 was set as more than \$10000 (105932 KWH) electric savings until 10 was set as less than \$1999 (21175 KWH) electric savings.

Third factor, indoor air quality, is measured by the Section 4 through 7 of ASHRAE Standard 62.1-2010 which is commonly used in the rating system of LEED by USGBC as the minimum requirement of sustainable buildings. A Product which meets the requirement of this standard can get 1 score, but when product doesn't meet the standard, it will be given 10 score.

For the next three factors, thermal comfort can be measured by R value; acoustic comfort and lighting comfort are measured by their relative standards. The most possible R value is from the range of R 0 to R 100. Therefore, under the principle of the comprehensive rating method, 1 was set as R 100 to R 90 until 10 was set as R 9 to R 0.

With all the parameters of building performance mentioned above, the rating of each factor for EPDM roof can be obtained. According to product technical report, the color of EPDM membrane is only white on black. Its energy saving is 0. The standard of indoor air quality doesn't require the performance of roof membrane but its R value 20 is required by the specification. Then using all of information of EPDM roof, the performance rating for each

factor is indicated in **Table 17**. For example, because the R-value of EPDM roof was required to be 20 in the specifications of the Rec. Center, and 20 is within the range of 29 to 20 (**Table 16**), so that the corresponding rating is 8.




Table 14-Building Performance Weighting

Building Performance									
Item	Raw Score	Weight							
A. Aesthetic Aspect	1	6							
B. Energy Efficiency	5	31							
C. Indoor Air Quality	4	25							
D. Thermal Comfort	3	19							
E. Lighting Comfort	2	13							
F. Acoustic Comfort	1	6							
TOTAL	16	100							

Table 15-Building Performance Weights

Building Performance	e Rating										
ltem	Unit of Measure	1	2	3	4	5	6	7	8	9	10
A. Aesthetic Aspect	Availability	10+	9	8	7	6	5	4	3	2	1
B. Energy Efficiency	\$/sf	10000+	9999-9000	8999-8000	7999-7000	6999-6000	5999-5000	4999-4000	3999-3000	2999-2000	1999-0
											doesn't
C. Indoor Air Quality	Qualification	meet Section 4 through 7 of ASHRAE Standard 62.1-2010									meet
D. Thermal Comfort	R Value	100-90	89-80	79-70	69-60	59-50	49-40	39-30	29-20	19-10	9-0
											doesn't
E. Lighting Comfort	Qualification	meet lighting requirements of ASHRAE Standard 90.1-2010									meet
		meet ISO 91.120.20: Aoustices in building. Sound									
		insulation/meet ISO 15665: AcousticesAcoustic insulation									doesn't
F. Acoustic Comfort	Qualification	for pipes, vales and flanges									meet

# Table 16-Building Performance Rating Parameters

Building Weighted Performance				
Item	Item Weight	Unit of Measurement	Performance Rating	Weighted Performance
A. Aesthetic Aspect	6	Availability	10	63
B. Energy Efficiency	31	\$/sf	10	313
C. Indoor Air Quality	25	Qualification	0	0
D. Thermal Comfort	19	R Value	8	150
E. Lighting Comfort	13	Qualification	0	0
F. Acoustic Comfort	6	Qualification	0	0
TOTAL PERFORMANCE				525

# Table 17-Building Weighted Performance of EPDM Roof Membrane

## 4.6.4. Material Credits-LEED Scores

In the last section, material credits-LEED, all six factors are sourced from LEED requirements about the material. The first factor, heat island effects for roof or non-roof building, is from the Sustainable Sites (SS) Credit 7 of LEED rating system. Recycled content, regional materials, FSC (Forest Stewardship Council) certified wood and rapidly renewable materials are derived from Materials and Resources (MR) Credit 4, 5, 6 and 7 of LEED rating system. The last one, low emitting materials, is from Indoor Environmental Quality (IEQ) Credit 4. **Table 18** shows the weighting process of each factor and **Table 19** presents the weights of each factor discussed with the leading architect of Rec. Center.

The performance rating parameters are presented in **Table 20**.

LEED rating system measures how much solar reflectance index (SRI) a roof or non-roof system has and requires SRI at least 29. Therefore, 1 in the scale was set as 90 to more than 100 SRI and 10 was set as 0 to 9 SRI. And then the break down extent is 10.

Recycled content in LEED rating system is measured by the sum of postconsumer recycled content plus ½ of the pre-consumer content and LEED rating system requires it should be at least 10% or 20%. Also it is possible that a product may not contain any recycled content or it can provide 100% of postconsumer plus ½ of the pre-consumer recycled content. According to that, the scale range from 0% to 100% with 10% increment was designed.

For regional materials, LEED requires building materials or products to be extracted, harvested or recovered, as well as manufactured, within 500 miles. In order to grade complying with the LEED requirement, from 401 miles to 500 miles the grade was set as 5. From 0 to 400 miles and from 500 to 900 miles, the grades were quantified with 100 miles increments. In other words, the grades were set respectively from 1 to 4 and 6 to 9. Anything above 900 miles was graded as 10.

The left three factors were graded based on the qualification source from LEED requirements. Wood-based materials and products should be certified in accordance with the FSC's principles

and criteria. Rapidly renewable materials are produced with the materials that are harvested within 10 years. Materials such as adhesive, painting, and sealant should meet the particular requirements in IEQ Credit 4: Low-Emitting Materials.

When took EPDM roof membrane for an example, the grade of each factor is showed in **Table 21**. According to the product technical report, the SRI of EPDM roof membrane is 105, which was graded as 1 for the EPDM roof. Because EPDM membrane cannot provide any recycled content, it got 10 for recycled content factor. For the regional materials, EPDM roof membrane got 10 in this factor since its manufacturer Firestone can only produce EPDM membrane in Prescott, AR. Moreover, EPDM roof membrane does not involved in any LEED requirements of low emitting materials, rapidly renewable materials or FSC certified wood, so they all got 0.

Material Credits-	LEED	B. Recycled Content		C. Regional Materials	D. FSC Certified Wood	E. Low Emitting Materials	F. Rapidly Renewable Mat
A. Heat Island Effects		В	С		D	E	F
B. Recycled Content			В		В	E	В
C. Regional Materials					D	С	С
D. FSC Certified Wood						E	D
E. Low Emitting Mater	ials						E

Table 18-Material Credits-LEED Weighting

Material Credits-LEED									
Item	Raw Score	Weight							
A. Heat Island Effects	1	6							
B. Recycled Content	4	25							
C. Regional Materials	3	19							
D. FSC Certified Wood	3	19							
E. Low Emitting Materials	4	25							
F. Rapidly Renewable Materials	1	6							
TOTAL	16	100							

# Table 19-Material Credits-LEED Weights

Material Credits-LEED Perform	ance Rating			1	1				1		
ltem	Unit of Measurement	1	2	3	4	5	6	7	8	9	10
A. Heat Island Effects	SRI Value	90-100+	80-89	70-79	60-69	50-59	40-49	30-39	20-29 (LEED require >29)	10-19	0-9
B. Recycled Content	%	90-100	80-89	70-79	60-69	50-59	40-49	30-39	20-29	10-19	0-9
C. Regional Materials	miles	0-100	101-200	201-300	301-400	401-500	501-600	601-700	701-800	801-900	901+
D. FSC Certified Wood	Qualification	contain FSC certified wood									doesn't contain
E. Low Emitting Materials	Qualification	meet LEED requirements									doesn't meet
		harvested within a 10-									harvested more thar
F. Rapidly Renewable Materials	Qualification	year or shorter cycle.									10-year

# Table 20-Material Credits-LEED Rating Parameters

Material Credits-LEED Weighted Performance					
Item	Item Weight	Unit of Measurement	Performance Rating	Weighted Performance	
A. Heat Island Effects	6	SRI Value	1	6	
B. Recycled Content	25	%	10	250	
C. Regional Materials	19	miles	10	188	
D. FSC Certified Wood	19	Qualification	0	0	
E. Low Emitting Materials	25	Qualification	0	0	
F. Rapidly Renewable Materials	6	Qualification	0	0	
TOTAL PERFORMANCE				444	

Table 21-Material Credits-LEED Weighted Performance of EPDM Roof Membrane

# 4.6.5. Definition of "the level of green"

After the calculation/quantification of each and every single factor involved in the comprehensive method grades of four sections, it is possible now to make a final conclusion of how sustainable the EPDM roof membrane is. In order to combine the results from four sections, the weight of each section is needed. Using the same weighted evaluation approach, the raw score as shown in **Table 23** is concluded by the times they appeared in **Table 22**. The weights of four sections were presented in **Table 23**, which are normalized to 100%. After having the weight for each section, total performance of EPDM roof presented in **Table 24** is calculated by section total performance multiply each section weight and divided by 100. The section total performance is source from weighted performance scores of each section. The score of the product total performance shows "the level of green" of the product. Compare to other products of roof membrane, the EPDM roof membrane has a lower level of green.

According to the principle of the comprehensive rating method, the lower score of product total performance means the higher level of green for this product. However, how sustainable this EPDM roof membrane is, with 244.71 total performance needed to be compared with other roof membrane products in the industry.

Four Sections Compare	B. Economic Performance	C. Building Performance	D. Material Credits-LEED
A. Environmental Performance	В	С	D
B. Economic Performance		В	В
C. Building Performance			D

# Table 22-Four Sections Weighting

Four Sections Comparison				
Section	Raw Score	Weight		
A. Environmental Performance	1	14		
B. Economic Performance	3	43		
C. Building Performance	1	14		
D. Material Credits-LEED	2	29		
TOTAL	7	100		

## **Table 23-Four Sections Weights**

Firestone Building Products: EcoWhite	e EPDM Roof Membr	ane	
Product Total Performance			
Section	Raw Score	Section Weight	Section Total Performance
A. Environmental Performance	1	14	0.468896
B. Economic Performance	3	43	100
C. Building Performance	1	14	525
D. Material Credits-LEED	2	29	444
PRODUCT TOTAL PERFORMANCE			244.71

# Table 24-Product Total Performance-EPDM Roof Membrane

# 4.6.6. Results and Assessment

In the previous section, the final performance rating of EPDM roof membrane (the level of green of EPDM roof membrane) is 244.71. In the following section, the meaning of level of green is explained, and the ideal number and unacceptable level of level of green. For the purpose of explaining these questions and defining "the level of green" for the common products made with common materials, the comprehensive rating method was applied.

The materials depending on their functions are categorized in three sections: shell, substructure and interiors. For the shell section, Ethylene-Propylene-Diene-Monomer (EPDM) and Polyvinyl-Chloride (PVC) roof membrane are included for the roof coating assessment. Also,

Oriented Strand Board (OSB) and plywood, which are two kinds of wall sheathing, were graded and compared to determine "the level of green". Moreover, brick, stucco and aluminum siding in exterior enclosure are assessed. The steel and wood framing in framing is also included. In the substructure of the project, 15% fly ash cement and 20% fly ash cement for foundation slab were graded and compared. At last, for the interiors, ceramic tile with recycled glass, wool carpet tile with low VOC (volatile organic compounds) adhesive and linoleum floor coverings were assessed.

#### 4.6.6.1. Roof Coating Assessment-EPDM and PVC

In the assessment of roof coating, EPDM and PVC were assessed applying the comprehensive rating method. The score of EPDM is 244.71 and the score of PVC is 193.85 shown in **Appendix VVVV and Appendix XXXX**, respectively. The principle of the rating method is the one with lower score is the better one. Therefore, the PVC is greener than the EPDM roof membrane for their performances in four aspects. Although EPDM has a lower first cost than PVC and PVC has a lower future cost than EPDM, all the costs are so little that same scores are given in the economic performance.

Talking about their environmental performance rating, PVC roof membrane was 0.680420 showed in **Appendix WWWW**, which is 0.21 higher than the rating of EPDM roof membrane as shown in **Appendix UUUU**.

The difference between the two materials in the section related to LEED is remarkable. The rating of EPDM roof membrane in this section is 444, which is almost twice of the PVC roof

membrane, because only one manufacture plant in the United States produces EPDM roof membrane.

According to the final scores of the two products, although EPDM has better environmental performance than PVC, EPDM has a lower level of green than PVC when considering the environmental performance, economic performance, building performance and material credits-LEED as a whole. It is recommended to choose roof membranes products whose score are lower than 193.

### 4.6.6.2. Wall Sheathing Assessment-OSB and Plywood

The use of OSB or plywood is always debatable by builders and architects. According to the book "A Builder's Guide-Green from the Ground Up" wrote by David Johnston and Scott Gibson, OSB is the prime choice from the sustainability stand of point, because it's made from wood fibers instead of whole medium-to large-diameter trees. In the product of plywood, FSC certified wood and regional materials cannot always exist at the same time (Johnston, David and Gibson, Scott, 2008), which is also proved in the assessment process.

The products from the famous wood manufacturer, Georgia-Pacific's, were chosen for the assessment. The final weighted performance of OSB is 182.15 comparing to 214.29 which is the plywood's performance score (See **Appendix ZZZZ and BBBBB).** Judging from the scores, OSB wall sheathing is greener than plywood, which is also commonly accepted by architects and contractors.

The scores are quite different in the last section-Material Credits-LEED. Since the plywood can be transported from the manufacturer to sites from 401 to 500 miles, which is showed in **Appendix YYYY and AAAAA**, the plywood was graded as 5 for regional materials. However, plywood cannot satisfy the requirements of FSC certified wood, which got the highest 10 score.

From these two kinds of wall sheathing products, it is suggested for the architects to choose wall sheathing products with the scores around 182 and no more than 214.29.

## 4.6.6.3. Wall Framing Assessment-Steel and Wood Framings

In the wall framing assessment, two popular framings in the country: steel framing and wood framing were picked.

**Appendix DDDDD and FFFFF** shows the results of the final and section performance of steel framing and wood framing. In the final performance, steel framing got 276.79 and wood framing got 194.64. Differences reside in all four sections. In the environmental performance shown in **Appendix CCCCC and EEEEE**, wood framing scored 0.01, which is less than four times of the environmental performance of the steel framing. In the economic performance shown in **Appendix CCCCC and EEEEE**, steel framing costs more than wood framing, which causes a twice difference in the ratings of first cost between them. The steel framing product was chosen from CEMCO, which has five standardized lengths of studs and five standardized lengths of tracks (CEMCO). And the wood framing has six standardized lengths which scored 4 for the aesthetic aspect (Georgia-Pacific). About the recycled content, according to the CEMCO technical report, steel framing may consist up to 30% recycled content. The last difference in the performance resides in the regional materials section. Referring to BEES product list of generic wood

framing-treated (NIST, Generic Wood Framing), the deliverable distance from the manufacture plant to the sites are around 200 mile. Also, the steel framing produced by CEMCO can provide delivery service within 500 miles.

Therefore, comparing to the steel framing, wood framing is a more sustainable choice. Architects should choose framing with the total performance around 194 and lower.

#### 4.6.6.4. Exterior Enclosure Assessment-Brick, Stucco and Aluminum Siding

The brick, stucco and aluminum siding advantages and disadvantages in different aspects. Although it takes a lot of energy to manufacture brick, the high quality and durability provide a higher performance than the other exterior finish products. Stucco is an effective fire-resistant barrier, so it is often used over wood-frames. The stucco itself is a green material. However, the installation of stucco is very labor intensive, and in some parts of the country professional plasterers who can construct with stucco are scarce. Aluminum siding is the cheapest option in the three finishes alternatives, which cost around \$3 to \$5 per square foot including the labor cost. It can be finished with wood grain texture, and painted into many colors. The most important green feature for the aluminum siding is that, the aluminum can be recycled (Johnston, David and Gibson, Scott, 2008).

The results are showed in **Appendix HHHHH**, **JJJJJ** and **LLLLL**. Stucco has the best final performance whose grade is 171.46, the second best is aluminum siding which scores 191.08. The worst product fired clay brick scores 1.02 greater than aluminum siding. In the section of economic performance, brick has the highest first cost than the other two. The Human Health Respiratory Effects Potential in the environmental performance section showed, (**Appendix** 

**GGGGG**, **IIIII and KKKKK**) the stucco's score in this factor is 10 times more than the other two. The high score means the construction process can be greatly harmful to the plasterers without protective measurements.

For the materials/products selection of exterior enclosure, architects should choose products with grade 170 and lower and considering the grades of environmental performance.

#### 4.6.6.5. Substructure Assessment-15% Fly Ash Cement and 20% Fly Ash Cement

As the development of technology, fly ash is used as a replacement of Portland cement content of concrete. When mixing the fly ash with the Portland cement, the concrete becomes stronger and more durable. Because adding the fly ash to the Portland cement reduces the amount of cement's usage, the environmental impact is accordingly reduced (Fly Ash Concrete, 2005). The two products in substructure only differ in the percentage of fly ash.

In **Appendix NNNNN and PPPPP**, the difference between the total performance of 15% fly ash and 20% fly ash is very small. 15% fly ash got 364.41 and 20% fly ash got 357.26. The only difference came from the volume of recycled content showed in **Appendix MMMMM and OOOOO**. However, comparing to other products such as wall sheathing, framing, sidings, etc., the scores of substructure is very high. The environmental performance rating of cement or concrete is around 0.8, which is 0.6 greater than any other products' ratings. Moreover, the first cost of cement is around \$90 per cubic yard, which is the most expensive products among other assessed products.

For the substructure, architects can choose products with scores less than 360.

#### 4.6.6.6. Interiors Assessment-Ceramic Tile, Wool Carpet Tile and Linoleum Flooring

In the interiors assessment, ceramic tile, wool carpet tile and linoleum flooring were chosen. Each one has their specific features. Linoleum flooring is not vinyl flooring and it is a better choice than vinyl because it's manufactured with less toxic materials. However, linoleum flooring needs more maintenance than ceramic tile to make it polished and clean. Another product also needs to be cleaned is the wool carpet, for which professional clean every year or two is required.

**Appendix RRRR, TTTTT and VVVVV** shows the scores for these products. The final performance score of ceramic tile, wool carpet and linoleum is 150.91, 217.31 and 208.04, respectively. Since wool and linoleum are rapidly renewable materials, the score of this factor for both of them is 1 shown in **Appendix SSSSS and UUUUU**. Ceramic tile's score for rapidly renewable material is 0 showed in **Appendix QQQQQ**. Also the first cost of wool carpet and the future cost is very high comparing to other two products which result in the higher total performance score.

According to the comprehensive rating method, the recommended score for interiors is around 150.

In conclusion, with the quantification of six categories of materials, the recommended level of green for each category shown in **Table 25**. These recommended levels of green came from the products comparison within each category. Within the limited time, the recommended level of green was only concluded from the comparison of two or three products. Even though the comprehensive rating method needed to be improved, this method works in helping balance all

of the considerations from the selection of material/product and quantifying these considerations into the level of green. With the recommended level of green for products, the material/product selection becomes easy. Also, when selecting all of the recommended products, the green of building based on materials are achieved.

Number	Category	Materials	Manufacture	The Level of Green	<b>Recommended Level</b>	
1	Roof Coating	EPDM	Firestone Building Products	244.71	193	
2	Roor Coating	PVC	Sarnafil Inc	193.85	195	
3	Wall Sheathing	OSB	Georgia-Pacific	182.15	182	
4	wan Sheathing	Plywood	Georgia-Pacific	214.29	182	
5	Wall Framing	Steel	Cemco	276.79	194	
6	wan Fiaming	Wood	Georgia-Pacific	194.64	194	
7		Brick	Stiles & Hart Brick Company	194.66		
8	Exterior Enclosure	Stucco	Stucco and Weatherization, Inc	171.46	170	
9		Aluminum Siding	Rollex	191.08		
10	Substructure	15% Fly Ash Cement	Cemex	364.41	360	
11	Substructure	20% Fly Ash Cement	Cemex	357.26	300	
12		Ceramic tile	American Olean Tile Co	150.91		
13	Interiors	Wool Carpet Tile	Flor	217.31	150	
14		Linoleum Flooring	Armstrong	208.04		

Table 25-Recommended Level of Green

### Chapter 5 <u>Conclusions</u>

The goal of this thesis is to help people understanding material selection and to help architects select materials for the purpose of improving buildings' long term performance. In order to fulfill this aim; the industry's current situation about select sustainable materials was reviewed firstly. Then by analyzing the important factors architects often consider when they select materials, a comprehensive rating method was created to help architects make appropriate decision about material. The analysis was carried out by classify important considerations into four sections and measure the weight of each section and the included factors. After having the validated weights, the grade for each product or material can be obtained. Six categories of products have been assessed and their levels of green were created.

The comprehensive rating method systematized the architects thinking process when they select sustainable materials and simplify the trade-offs. The assessments of six categories of products basically proved that the validated weights and the entire rating method are correct in the real world. Also, the weights are changeable, when they should be changed for some particular projects.

For the specific case of the Rec. Center, two kinds of roof membrane are assessed under the comprehensive rating method. The result of the assessment is that PVC roof membrane has a better total performance than EPDM roof membrane which is the exactly choose of Rec. Center. To understand the sustainability of the building, environmental performance, economic performance, building performance and material credits-LEED are considered together. The

62

sustainability of a building is not only relating to the environmental performance of materials or building, but also relating to other three performances.

### Chapter 6 Recommendations

With the limited time, the assessment of materials only covers 12 products. Additional assessments with a large amount of products are needed to implement the comprehensive rating method, therefore to further prove the truth of this method. Also, this method should be validated with enough amounts of experts such as architects and owners. Moreover, the process of the comprehensive rating method may be too difficult and time-consuming to follow which should be simplified.

### 5.1. The Comprehensive Rating Method and LEED

The comprehensive rating method integrated LEED in one section and used LEED requirements to measure the grade for each factor in this section; however, most of LEED requirements are based on the sustainable performance of entire project not material itself. Even though the situations of the entire project can response the condition of each material, it cannot stimulate manufacturers directly to greener their materials and greener the process of production. To improve the level of sustainable materials and building, it is important to satisfy or stimulate materials producers. If LEED can combine the comprehensive rating method in its requirement and give manufacturers some credits or rebate when they can perform this method, they would love to provide the detailed sustainable report of their products and make their products greener.

5.2. The Comprehensive Rating Method and LCA

64

The comprehensive rating method involved LCA tools in environmental performance section to directly get the scores from LCA tools. Since the limitations of each LCA tools, the comprehensive method cannot apply in every product. In the future, as the development of LCA and its tools, this problem will solve. Also, it is possible that manufacturers can measure their products using LCA or its tools to get the information about each environmental impact of the products. Then the LCA report may export directly into the comprehensive rating method to simplify the rating of first section. Moreover, in the future the rating method can add on into LCA tools to get a report combine LCA results and grades.

### 5.3. The Comprehensive Rating Method and Building Information

### Modeling(BIM)

Building Information Modeling (BIM) will be very useful when the well-defined information about the project can be used on LCA tools. If one dimension of BIM like 10D is to show the sustainable information about the project and the materials you clicked on. Everything will become simply. Also, the comprehensive rating method can be one tab involved in software using BIM like Revit. When you click this tab, the total weighted performance for each product and the entire project will showed in a sheet.

### Chapter 7 <u>Bibliography</u>

- ATHENA Impact Estimator for Buildings. (2010, 12). Athena Impact Estimator for Buildings V 4.1 Software and Database Overview. Retrieved 4 24, 2012, from athenasmi.org: http://www.athenasmi.org/wpcontent/uploads/2011/10/ImpactEstimatorSoftwareAndDatabaseOverview.pdf
- *Fly Ash Concrete*. (2005, 08 17). Retrieved 04 10, 2012, from Build It Green: http://www.builditgreen.org/attachments/wysiwyg/3/Fly-Ash-Concrete.pdf
- APA. (n.d.). *apawood.org*. Retrieved 11 11, 2011, from Softwood Plywood Industry Celebrates 100th Anniversary: http://www.apawood.org/level\_b.cfm?content=srv\_med\_new\_bkgd\_ply100
- Association, W. S. (n.d.). *worldsteel. org*. Retrieved 11 11, 2011, from Steel Statistical Yearbook 2012: http://www.worldsteel.org/dms/internetDocumentList/yearbook-archive/Steel-statisticalyearbook-2010/document/Steel%20statistical%20yearbook%202010.pdf
- ATHENA. (n.d.). *The Impact Estimator for Buildings*. Retrieved 01 19, 2012, from Morrison Hershfield: http://www.morrisonhershfield.com/sustainability/OurPartnerAthena/Pages/default.aspx
- Barbara Lippiatt, Anne Lanfield Greig and Priya Lavappa. (2011, 04 18). *BEES-Description/Summary*. Retrieved 03 20, 2012, from NIST-Engineering Laboratory: http://www.nist.gov/el/economics/BEESSoftware.cfm
- CA.gov. (n.d.). Sustainable (Green) Building-Green Building Materials. Retrieved 01 27, 2012, from CA.gov CalRecycle: http://www.calrecycle.ca.gov/greenbuilding/materials/
- CEMCO. (n.d.). *Exterior Load Bearing Studs and Tracks*. Retrieved 04 10, 2012, from CEMCO: http://www.cemcosteel.com/ca-39.aspx
- Curran, M. A. (1996). Environmental Life-Cycle Assessment. McGraw-Hill Professional Publishing.
- EIA. (2012, 03 27). *Electric Power Monthly.* Retrieved 04 20, 2012, from eia.gov: http://www.eia.gov/electricity/monthly/
- EPA. (n.d.). *Life-Cycle Assessment Research*. Retrieved 12 29, 2011, from EPA.gov: http://www.epa.gov/nrmrl/lcaccess/
- Firestone Building Products. (n.d.). *Technical Information Sheet.* Retrieved 04 24, 2012, from firestonebpco.com: http://www.firestonebpco.com/templateFiles/includes/common/displayFile.ashx?fileId=8910
- Froeschle, L. M. (1999, October). Environmental Assessment and Specification of Green Building Materials. *The Construction Specifier*, p. 53.

- Georgia-Pacific. (n.d.). *Georgia-Pacific*. Retrieved 04 10, 2012, from Products/ Engineered Lumber: http://www.gp.com/build/productgroup.aspx?pid=1063
- Hunter, G. a. (2002, Spring). "Beyond the Cost Savings Paradigm- Evaluation and Measurement of Project Performance-Value World". *Society of American Value Engineers*, pp. Vol 25, No.1.
- IAI. (n.d.). *International Aluminum Institute*. Retrieved 12 01, 2011, from The Story of Aluminum: http://www.world-aluminium.org/About+Aluminium/Story+of
- Johnston, David and Gibson, Scott. (2008). *A Builder's Guide-Green from the Ground Up.* Newtown, CT: The Taunton Press.
- Laboratory, N. R. (n.d.). *Life Cycle Assessment (LCA)*. Retrieved 12 15, 2011, from EPA.gov: http://www.epa.gov/nrmrl/std/lca/lca.html#define
- National Risk Management Research Laboratory and U.S. Environmental Protection Agency. (2006 May). *LIFE CYCLE ASSESSMENT: PRINCIPLES AND PRACTICE.* Reston, VA: Scientific Applications International Corporation.
- NIST. (n.d.). *BEES*. Retrieved 01 20, 2012, from NIST.gov: http://www.nist.gov/el/economics/BEESSoftware.cfm/
- NIST. (n.d.). Generic Wood Framing . Retrieved 04 10, 2012, from BEES Online: http://ws680.nist.gov/Bees/(A(tDdEZRFOzQEkAAAAMjE2YjU1NDktM2RkNy00NWM5LWE1OTIt MGEzNDJkYjA2YmNInXE2Efsdf-PJF4HLpZaa0BZpljY1))/ProductListFiles/Generic%20Wood%20Framing.pdf
- Roodman and Lessen. (1995). A Building Revolution: How Ecology and Health Concerns are Transforming Construction. *Worldwatch Paper 124*, 5.
- Roofing Calculator. (n.d.). *Roofing Calculator-Estimate Flat Roof & Metal Roofing Prices*. Retrieved 02 25, 2012, from COOL FLAT ROOF: http://www.coolflatroof.com/roofing-calculator.php
- *RSMeans*. (n.d.). Retrieved 04 01, 2012, from Reed Construction Data: http://rsmeans.reedconstructiondata.com/
- SETAC. (n.d.). *technical Framework for Life-Cycle Assessment*. Retrieved 01 20, 2012, from setac. org: https://www.setac.net/setacssa/ecssashop.show\_product\_detail?p\_product\_serno=45&p\_mod e=detail
- Sika Corporation. (n.d.). Sarnafil G410 EnergySmart Roof Membrane. Retrieved 03 21, 2012, from usesika: http://ussarnafil.webdms.sika.com/fileshow.do?documentID=95
- The National Institute of Standards and Technology (NIST). (n.d.). *Interpreting BEES Environmental Performance Scores: A Primer*. Retrieved 04 02, 2012, from NIST.gov: http://ws680.nist.gov/bees/help/Interpreting%20Environmental%20Performance%20Scores.pdf

- USGBC. (n.d.). *LEED MR 2012 Changes*. Retrieved 12 20, 2011, from usgbc.org: http://www.usgbc.org/DisplayPage.aspx?CMSPageID=2600
- USGBC. (n.d.). usgbc.org. Retrieved 12 20, 2011, from Home: http://www.usgbc.org/
- USGBC. (n.d.). *usgbc.org*, 04/20/2012. Retrieved 4 20, 2012, from Materials and Resources: http://www.usgbc.org/DisplayPage.aspx?CMSPageID=2314
- USGS. (n.d.). USGS. Retrieved 11 04, 2011, from Cement Statistic and Information-2010: http://minerals.usgs.gov/minerals/pubs/commodity/cement/mcs-2011-cemen.pdf

# Appendices

# Appendix A-Assembly Information of EPDM Roof

lame:	Roof Width (ft):	Steel Gauge	
PDM Roofing	247.8	I6	
وسليتهم	Span (ft):	© 18	
<del>₩</del> //.///.	9.8	Joist Type	
	Decking Type	1 5/8 x 6 in     1	
nnn	None 🔘	O 1 5/8 x 8 in	
1997 - 1992 - 1992 - 1993 - 19	O OSB	© 1 5/8 x 10 in	
Units	Plywood	🔘 1 5/8 x 12 in	
O <mark>s</mark> i	Decking Thickness	Joist Spacing	
Imperial	© 1/2 in	12 in	
	5/8 in	🔘 16 in	
	🔘 3/4 in	© 24 in	
Roof area (ft²): 242	28.44		

EPDM Roofing of Rec. Center - Modify Steel Joist Roof	
Assembly Envelope	
Selected Envelope Components	
EPDM membrane (white, 60 mil) Gypsum Moisture Resistant 5/8 "	Insert
PSK Polystyrene Extruded (50.8000 mm)	Move Up
Polylsocyanurate Foam (50.8000 mm) Gypsum Moisture Resistant 5/8 "	Move Down
	Remove
	Clear All
	Save as predefined
Predefined Envelope Systems	
	▼ Add
🗠 Duplicate 🔇 Delete 🎯 Help	OK 🎽 Cancel

# Appendix B-Adding Information to Envelope

### Appendix C-Bill of Materials Report of EPDM Roofing

# **Bill Of Materials Report**

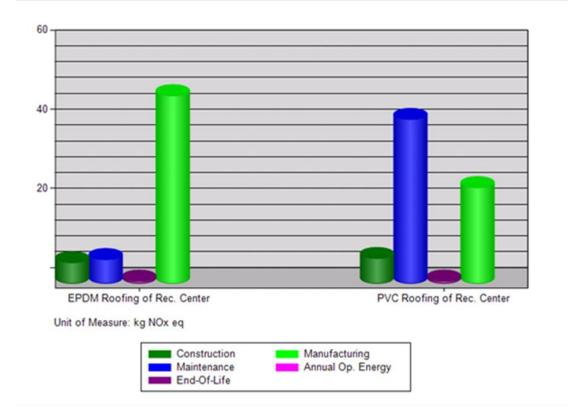
### Project EPDM Roofing

Material	Quantity	Unit
5/8" Moisture Resistant Gypsum Board	5342.5678	sf
EPDM membrane (white, 60 mil)	5110.2446	lbs
Extruded Polystyrene	5054.9305	sf(1")
Foam Polyisocyanurate	5068.6667	sf(1")
Galvanized Studs	3.3513	Tons
Joint Compound	0.5461	Tons
Nails	0.0359	Tons
Paper Tape	0.0063	Tons
Polypropylene Scrim Kraft Vapour Retarder Cloth	2576.0891	sf
Screws Nuts & Bolts	0.0359	Tons
Softwood Plywood	4.0261	msf (3/8 Basis)

Printed By: Layla-PC\Layla

Printed On 4/20/2012 9:44:19 PM

Page 1 of 1



### Comparison Of Smog Potential By Life Cycle Stages

BEES online		Life Cycle Analysis for Building Product
ne <u>Analysis</u>	Help	
ANALYSIS PARAME		Performance Weights Environmental Performance (%): 40 Economic Performance (%): 60
BEES Stakeholder Panel	Weight	Discount Rate(%)(Excluding Inflation): 2.7
Global Warming Acidification Eutrophication	29 3 6	Building Element for Comparison
Lunopinounori	10	Major Group Element Interiors
Fossil Fuel Depletion Indoor Air Quality	3	
Indoor Air Quality Habitat Alteration Water Intake	6 8	Group Element
Indoor Air Quality Habitat Alteration Water Intake Criteria Air Pollutants Smog	6 8 9 4	Interior Finishes
Indoor Air Quality Habitat Alteration Water Intake Criteria Air Pollutants	6 8 9	Interior Finishes

.

### 73

### **Appendix F-Product Selection of BEES**



Select Product Altermatives

#### **Update Product Details**

### View Product Data

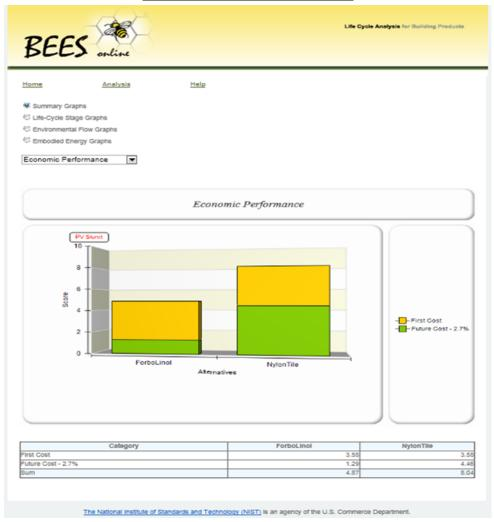
### Forbo Linoleum

Forbo Linoleum/No-VOC Adhsv Generic Ceramic Tile w/ Recycled Glass Generic Composite Marble Tile Generic Linoleum Flooring Generic Nylon Carpet Broadloom Generic Nylon Carpet Broadloom Generic Nylon Carpet Tile/Low-VOC Adhsv Generic Vinyl Composition Tile Generic Wool Carpet Brdlm/Low-VOC Adhsv Generic Wool Carpet Broadloom Generic Wool Carpet Tile/Low-VOC Adhsv Generic Wool Carpet Tile/Low-VOC Adhsv Forbo Linoleum Transportation distance from manufacture to use: 500 miles

804 kilometers Update


Select Alternative

# Appendix G-Report of BEES



### **Appendix H-LEED scorecard of Recreation Center**

Yes 7 No



5 2 6 Mate	rials & Resources	13 Points
Protect 1           1         Credit 1.1           1         Credit 1.2           1         Credit 1.2           1         Credit 2.1           1         Credit 2.1           1         Credit 2.1           1         Credit 3.2           1         Credit 3.2           1         Credit 5.1           1         Credit 5.1           1         Credit 5.1           1         Credit 6           1         Credit 7.7	Storage & Collection of Recyclables Bullding Reuse, Maintain 75% of Existing Walls, Floors & Roof Bullding Reuse, Maintain 100% of Existing Walls, Floors & Roof Bullding Reuse, Maintain 50% of Interior Non-Structural Elements Construction Waste Management, Divert 50% from Disposal Construction Waste Management, Divert 75% from Disposal Materials Reuse, 6% Materials Reuse, 10% Recycled Content, 10% (post-consumer + ½ pre-consumer) Regional Materials, 10% Extracted, Processed & Manufactured Regio Regional Materials, 20% Extracted, Processed & Manufactured Regio Certified Wood	
	or Environmental Quality	15 Points
Protoc 1 Protoc 2 1 Cradi 1 1 Cradi 2 1 Cradi 3.1 1 Cradi 3.1 1 Cradi 3.1 1 Cradi 4.1 1 Cradi 4.2 1 Cradi 4.2 1 Cradi 5 1 Cradi 1 1 Cradi 8.2 1 Cradi 8	Minimum IAQ Performance Environmential Tobacco Smoke (ETS) Control Outdoor Air Delivery Monitoring Increased Ventilation Construction IAQ Management Plan, During Construction Construction IAQ Management Plan, Before Occupancy Low-Emilting Materials, Adhesives & Sealants Low-Emilting Materials, Adhesives & Sealants Low-Emilting Materials, Carpet Systems Low-Emilting Materials, Carpet Systems Low-Emilting Materials, Composite Wood & Agrifiber Products Indoor Chemical & Pollusant Source Control Controllability of Systems, Lighting Controllability of Systems, Thermal Comfort Thermal Comfort, Design Thermal Comfort, Verification Daylight & Views, Views for 90% of Spaces	Required 1 1 1 1 1 1 1 1 1 1 1 1 1 1 1 1 1 1 1
4 1 Inno	vation & Design Process	5 Points
1         Credit 1.1           1         Credit 1.2           1         Credit 1.3           1         Credit 1.4           1         Credit 2           Yma         7	Innovation In Design: Education Panel Innovation In Design: Water Use 40% Innovation In Design: Green House Keeping Supplies Innovation In Design: Regional 40%? Recycled content: 30%? LEED <sup>®</sup> Accredited Professional	1 1 1 1
	ect Totals (pre-certification estimates) led: 28-32 points, Silver: 33-38 points, Gold: 39-51 points, Platinum	69 Points 1: 52-69 points

### **Appendix I-Material Credits Documentation Sheet of Recreation Center**

March 22, 2010

New Recreation Center Worcester Polytechnic Institute Cannon Design Project No. 003074.00

> MATERIALS CREDIT DOCUMENTATION SHEET LEED TO NC 2.2 Rating System

Name:	Signature:
Company:	Date:

Instructions to Contractor/Installer: Please complete the following information an all appropriate categories. Use one document sheet for each product or material (e.g. tile and grout each get their own sheet). Note as N/A if not applicable. Attach manufacturer's letter of certification (MLC) verifying all applicable credits.

MATERIAL OR PRODUCTS: MATERIAL COST (LESS LABOR AND EQUIPMEN	т):	
Contractor/installer: Manufacturer:		
Address:	Manufacturer Address (Location where materi- al/product is manufactured):	
Contact:		

#### LEED CREDIT \$\$ 7.1 Heat Island Effect, Non-Roof

Does site hardscapes meet Solar Reflectance Index (SRI) of at least 29?

Product Material:	SRI Value:	Area:

#### LEED CREDIT \$\$ 7.2 Heat Island Effect, Roof

Does roofing material meet Solar Reflectance Index (SRI) of at least 29 for slope ≥ 2:12 and at least 78 for slope ≤ 2:12?

Product Name:	Slope:	SRI Value:	Area:

LEED CREDIT MR 4 Recycled Content

Does the material/product contain	post-consumer or pre-consumer recycled content?	

Product Name:		Cost:		
Percentage of Post-Consumer Content:				
Percentage of Pre-Consumer Content:				
Assemblies: If only part of the assembly contains recycle content, fill in the detail chart below:				
Assembly Name:	Weight:	% Post Cons.	%Pre Cons.	
Components:				
Total Cost:				

New Recreation Center

Worcester Polytechnic Institute Cannon Design Project No. 003074.00

#### LEED CREDIT MR 5 Regional Material

Has the material/product been extracted, harvested or recovered, as well as manufactured, within 500 miles of the project site?

Dist.between Project & Manufacturing (mlies):	Project &	Information Source:

Assemblies with some regional material.

Assembly Name: Components:	Dist from Project & Extraction (miles):	Percentage:
Total:		

#### LEED CREDIT MR 7 FSC

Does the Product/Material contain FSC Certified Wood?

Product/Material:	Chain-	of-Custody	(#:	Cost of Produ	ct/Material:
Assemblies with some FSC Certified	Wood.				
Assembly Name:		Weight (lbs):	Chain-Of-Custody #:	Contributing Weight (lbs):	Percentage
Components:		( <i>)</i> ,			
Total:					

#### LEED CREDIT EQ 4.1 Low Emitting Materials (Adhesives/Sealants).

Does the product/material comply with VOC limits of SCAQMD Rule 1168 or Gre	en Seal GS-36?
Product/Material:	VOC Content (g/L):

#### LEED CREDIT EQ 4.2 Low Emitting Materials (Paints/Coating).

Does the	product/material comply with VOC limits of SCAQMD Rule 1113 or Greek	1 Seal GS-03 or GS-11?
Product/	Material:	VOC Content (g/L):

#### LEED CREDIT EQ 4.3 Low Emitting Materials (Carpet System).

Does the Carpet/Cushion comply Carpet	t Institute's Green Label Plus (Gree	n Label for Cushion) Program?
Product/Material:	Backing Type:	CRI Identification:

#### LEED CREDIT EQ 4.4 Low Emitting Materials (Composite Wood & Agrifiber products).

Does the Product/Material and Laminating Adhesives contain	added Urea-formaldehy	de (UF) resins?
Product/Material:	Added UF(Yes/No): 8	Binder Type:

March 22, 2010

Concrete		
Section 03	3713 Shotcrete	
	1 Form Materials	Form-facing panels that will provide continuous, straight, smooth, concrete surfaces.
		Furnish panels in largest practicable sizes to minimize number of joints.
	2 Reinforcing Materials	
	Recycled Content of Steel Products	Provide products with an average recycled content of steel products so postconsumer recycled content plus one-half of preconsumer recycled content is not less than 25 percent.
	Reinforcing Bars	ASTM A 615/A 615M, Grade 60, deformed
	Low-Alloy-Steel Reinforcing Bars	ASTM A 706/A 706M, deformed.
	Plain-Steel-Wire	ASTM A 82, as drawn.
	Plain-Steel-Welded Wire Fabric	ASTM A 185, fabricated from as-drawn steel wire into flat sheets.
		Bolsters, chairs, spacers, ties, and other devices for spacing, supporting,
		and fastening reinforcing steel in place according to CRSI's "Manual of
	Supports	Standard Practice" and as follows:
		1. Use CRSI Class 2, stainless-steel bar supports.
	Reinforcing Anchors	ASTM A 36/A 36M, unheaded rods.
		1. Finish: Plain, uncoated.
	3 Shotcrete Materials	
		ASTM C 150, Type I or III. Use only one brand and type of cement for
	Portland Cement	Project
	Silica Fume	ASTM C 1240, amorphous silica
	Normal-Weight Aggregates	ASTM C 33, from a single source, and as follows:
		<ol> <li>Aggregate Gradation: ACI 506R, Gradation No. 1 with 100 percent passing 3/8-inch sieve.</li> </ol>

# Appendix J-Product List-Concrete-Shotcrete-1

	Potable, complying with ASTM C 94/C 94M, free from deleterious materials that
Water	may affect color stability, setting, or strength of shotcrete
Ground Wire	High-strength steel wire, 0.8 to 1 mm in diameter
	ASTM D 1751, asphalt-saturated cellulosic fiber or ASTM D 1752, cork or self-
Joint Filler Strips	expanding cork.
Chemical Admixtures	
	General: ASTM C 1141, Class A or B, but limited to the following admixture
	materials. Provide admixtures for shotcrete that contains not more than 0.1
	percent chloride ions. Certify compatibility of admixtures with each other and
	with other cementitious materials.
	1. Air-Entraining Admixture: ASTM C 260.
	2. Water-Reducing Admixture: ASTM C 494/C 494M, Type A.
	3. Water-Reducing and Retarding Admixture: ASTM C 494/C 494M, Type D.
	4. Water-Reducing and Accelerating Admixture: ASTM C 494/C 494M, Type E.
	5. High-Range, Water-Reducing Admixture: ASTM C 494/C 494M, Type F.
	6. Accelerating Admixture: ASTM C 494/C 494M, Type C.
Curing Materials	
<u> </u>	AASHTO M 182, Class 2, burlap cloth made from jute or kenaf, weighing
Absorptive Cover	approximately 9 oz./sg. yd. dry
Moisture-Retaining Cover	ASTM C 171, polyethylene film or white burlap-polyethylene sheet
Water	Potable
Shotcrete Mixtures, General	Propers design mixes for each two and strength of shotsrate
	Prepare design mixes for each type and strength of shotcrete
	Limit water-soluble chloride ions to maximum percentage by weight of cemer or cementitious materials permitted by ACI 301.
	When included in shotcrete design mixes, use admixtures and retarding
Admixtures	admixtures according to manufacturer's written instructions.
	When included in shotcrete design mixes, use admixtures and retarding
Admixtures	admixtures according to manufacturer's written instructions.
	Subject to compliance with requirements, shotcrete design-mix adjustments
	may be proposed when characteristics of materials, Project conditions, weat
Design-Mix Adjustments	test results, or other circumstances warrant.
7 Shotcrete Mixtures	
	Proportion dry mixtures by field test data methods and wet mixtures accordi
	to ACI 211.1 and
	ACI 301, using materials to be used on Project, to provide shotcrete with the
	following properties:
	1. Compressive Strength (28 Days): 4000 psi 3500 psi.
8 Shotcrete Equipment	
9 Batching and Mixing	

### Appendix K-Product List-Concrete-Shotcrete-2

Section 03	4100	Precast Structural Concrete	
1	Formwork		
2	Reinforcin	g Materials	
	Reinforcin	g Bars	ASTM A 615, Grade 60, deformed, unless otherwise indicated.
	Weldable	Reinforcing Bars	ASTM A 706, Grade 60, deformed
			ASTM A 775, Grade 60, deformed bars, epoxy coated, with less than 2 percent
	Epoxy-Coat	ed Reinforcing Bars	damaged coating in each 12-inch bar length.
	Steel Wire		ASTM A 82, plain, cold-drawn, steel.
	Welded Pl	ain-Steel Wire Fabric	ASTM A 185, flat sheets.
			Provide supports for reinforcement including bolsters, chairs, spacers and other
	Supports f	or Reinforcement	devices for spacing, supporting and fastening reinforcing, complying with CRSI
3	Prestressi	ng Tendons	
			Uncoated, 7-wire stress-relieved strand complying with ASTM A 416. Use either
			Grade 250 or Grade 270 unless grade specifically indicated on drawings.
4	Concrete N	laterials	
	Portland C	ement	ASTM C 150, Type I or Type III.
			ASTM C 33, and as herein specified. Provide aggregates from a single source
	Aggregates	5	throughout project for exposed concrete.
	Water		Potable; free from deleterious material that may affect color stability, setting, or strength of concrete and complying with chemical limits of PCI MNL 116.
			ASTM C 260, certified by manufacturer to be compatible with other required
	Air-Entrain	ing Admixture	admixtures.
		ucing Admixture	ASTM C 494, Type A.
	Calcium Ch	loride or Admixture	Containing more than 0.1% chloride ions is expressly prohibited from use.

# Appendix L-Product List-Concrete-Precast Structural Concrete-1

Corrosion	n-Inhibitin	g Admixture	Commercially formulated, anodic inhibitor or mixed catholic and anodic inhibitor; capable of forming a protective barrier and minimizing chloride reactions with steel reinforcement in concrete.		
5 Connectio	on Materia	als			
	pes and P		ASTM A 36		
			ASTM F 1554, Gr. 36, low-carbon steel bolts, regular hexagon nuts and carbon		
Anchor Bo	olts		steel washers.		
High-Stre	ngth Threa	aded Fasteners	Heavy hexagon structural bolts, heavy hexagon nuts, and hardened washers complying with ASTM A 325		
	-		ASTM A 108, AISI 1018 through AISI 1020, cold finished, AWS D1.1, Type B, with arc		
Welded H	Headed Stu	uds	shields and with minimum mechanical properties of PCI MNL 116.		
Stainless	-Steel Plat	te	ASTM A 666, Type 304, of grade suitable for application		
Finish of	Steel Unit	s	Stainless steel ASTM A666, Type 304.		
Shim Stop	ck		Stainless steel, ASTM A666, Type 304		
Bearing P	ads		Provide bearing pads for precast concrete units as indicated on drawings		
			AASHTO M 251, plain, vulcanized, 100 percent chloroprene (neoprene) elastome		
			molded to size or cut from a molded sheet, 50 to 70 Shore, Type A durometer		
	Elastom	eric Pads	hardness, ASTM D 2240; minimum tensile strength 2250 psi, ASTM D 412.		
			Preformed, randomly oriented synthetic fibers set in elastomer. 70 to 90 Shore,		
			Type A durometer hardness, ASTM D 2240; capable of supporting a compressive		
	Ran	dom-Oriented, Fiber-Reinforced	stress of 3000 psi with no cracking, splitting, or delaminating in the internal		
		Elastomeric Pads	portions of pad. Test 1 specimen for every 200 pads used in Project.		
			Manufactured assembly with Polyetrafluoroethylene (PTFE) surface, with glass		
			fiber reinforcing as required for service load bearing stress. Combine with		
	Sliding F	Pads	elastomeric base where required for full contact bearing.		
Welding	Electrodes	;	Comply with AWS standards.		
			Provide clips, hangers, and other accessories required for installation of project		
Accessori	ies		units and for support of subsequent construction or finishes.		
Grout Mate	rials				
			Non-metallic Shrinkage-Resistant Grout: Proprietary pre-mixed, non-metallic, non-corrosive, non-staining product containing selected silica sands, portland		
			cement, shrinkage compensating agents, plasticizing and water reducing		
			agents, complying with ASTM C 1107, Grade A for drypack and Grades B and C for		
			flowable grout and of consistency suitable for application within a 30-minute		
			working time Minimum cube strength of 9000 psi at 28 days when placed at		
		Products: Subject to compliance	with requirements, provide one of the following:		
		1. Euco N.S.; Euclid Chemical Co.			
		2. Crystex; L&M Construction Che	micals.		

# Appendix M-Product List-Concrete-Precast Structural Concrete-2

6	Grout Materi	als	
			Non-metallic Shrinkage-Resistant Grout: Proprietary pre-mixed, non-metallic, non-corrosive, non-staining product containing selected silica sands, portland cement, shrinkage compensating agents, plasticizing and water reducing agents, complying with ASTM C 1107, Grade A for drypack and Grades B and C for flowable grout and of consistency suitable for application within a 30-minute working time Minimum cube strength of 9000 psi at 28 days when placed at
		Products: Subject to co	ompliance with requirements, provide one of the following:
		1. Euco N.S.; Euclid Che	emical Co.
		2. Crystex; L&M Constru	uction Chemicals.
		3. Masterflow 713; Ma	ster Builders
		4. Five Star Grout; U.S.	Grout Corp.
		5. Upcon; Upco Chem.	Div., USM Corp.
		6. Propak; Protex Indus	stries, Inc.
		7. Other approved equ	

Section 03	4500 Precast Architectural Concrete	
	1 Mold Materials	
	Molds	Rigid, dimensionally stable, non-absorptive material, warp and buckle free, that will provide continuous and true precast concrete surfaces within fabrication tolerances indicated; nonreactive with concrete and suitable for producing required finishes.
		<ol> <li>Mold-Release Agent: Commercially produced liquid-release agent that will not bond with, stain or adversely affect precast concrete surfaces and will not impair subsequent surface or joint treatments of precast concrete.</li> </ol>
	2 Reinforcing Materials	
	Recycled Content of Steel Products	Provide products with an average recycled content of steel products so postconsumer recycled content plus one-half of preconsumer recycled content not less than 60 percent.
	Reinforcing Bars	ASTM A 615/A 615M, Grade 60Grade 420, deformed.
	Galvanized Reinforcing Bars	ASTM A 706/A 706M, deformed bars, ASTM A 767/A 767M
		Class II zinc coated, hot-dip galvanized, and chromate wash treated after fabrication and bending.
	Epoxy-Coated Reinforcing Bars	ASTM A 706/A 706M, deformed bars, ASTM A 775/A 775M or ASTM A 934/A 934M epoxy coated.
	Plain-Steel Weled Wire Reinforcement	ASTM A 185, fabricated from galvanized steel wire into flat sheets.
	Deformed-Steel Welded Wire Reinforcement	ASTM A 497/A 497M, flat sheet
		ASTM A 884/A 884M, Class A coated, plain or deformed, flat sheet, Type 1
	Epoxy-Coated-Steel Wire	bendable coating.
		Suspend reinforcement from back of mold or use bolsters, chairs, spacers, and other devices for spacing, supporting, and fastening reinforcing bars and
	Supports	welded wire reinforcement in place according to PCI MNL 117.

3 0	Concrete Materials	
P	Portland Cement	ASTM C 150, Type I or Type III, gray, unless otherwise indicated.
		1. For surfaces exposed to view in finished structure, mix gray with white
		cement, of same type, brand, and mill source.
S	Supplementary Cementitious Materials	Fly Ash: ASTM C 618, Class C or F, with maximum loss on ignition of 3 percent.
		Except as modified by PCI MNL 117, ASTM C 33, with coarse aggregates complying
		with Class 5S. Stockpile fine and coarse aggregates for each type of exposed
1	Normal-Weight Aggregates	finish from a single source (pit or quarry) for Project.
		1. Face-Mixture-Coarse Aggregates: Selected, hard, and durable; free of materia
		that reacts with cement or causes staining; to match selected finish sample.
		2. Face-Mixture-Fine Aggregates: Selected, natural or manufactured sand of
		same material as coarse aggregate, unless otherwise approved by Architect.
		ASTM C 979, synthetic or natural mineral-oxide pigments or colored water
C	Coloring Admixtures	reducing admixtures, temperature stable, and nonfading.
		Potable; free from deleterious material that may affect color stability, setting, o
N	Vater	strength of concrete and complying with chemical limits of PCI MNL 117.
		ASTM C 260, certified by manufacturer to be compatible with other required
F	Air-Entraining Admixture	admixtures.
		Certified by manufacturer to be compatible with other admixtures and to not
		contain calcium chloride, or more than 0.15 percent chloride ions or other salts
0	Chemical Admixtures	by weight of admixture
		1. Water-Reducing Admixtures: ASTM C 494/C 494M, Type A.
		2. Retarding Admixture: ASTM C 494/C 494M, Type B.
		3. Water-Reducing and Retarding Admixture: ASTM C 494/C 494M, Type D.
		4. Water-Reducing and Accelerating Admixture: ASTM C 494/C 494M, Type E.
		5. Plasticizing and Retarding Admixture: ASTM C 1017/C 1017 M.

# Appendix O-Product List-Concrete-Precast Architectural Concrete-2

4 Steel Connection Materials	
Carbon-Steel Shapes and Plates	ASTM A 36/A 36M
	ASTM A 108, AISI 1018 through AISI 1020, cold finished, AWS D1.1/D1.1M, Type A o
	B, with arc shields and with minimum mechanical properties of PCI MNL 117,
Carbon-Steel-Headed Studs	Table 3.2.3.
Carbon-Steel Plate	ASTM A 283/A 283M
Malleable Iron Castings	ASTM A 47/A 47M
Carbon-Steel Castings	ASTM A 27/A 27M, Grade 60-30Grade 415-205
Wrought Carbon-Steel Bars	ASTM A 675/A 675M, Grade 65Grade 450
Deformed-Steel Wire or Bar Anchors:	ASTM A 496 or ASTM A 706/A 706M
	ASTM A 307, Grade AASTM F 568M, Property Class 4.6; carbon-steel, hex-head
	bolts and studs; carbon-steel nuts, ASTM A 563ASTM A 563M; and flat,
Carbon-Steel Bolts and Studs	unhardened steel washers, ASTM F 844.
	For exterior steel items, steel in exterior walls, and items indicated for
	galvanizing, apply zinc coating by hot-dip process according to ASTM A 123/A
Zinc-Coated Finish	123M or ASTM A 153/A 153M.
	1. For steel shapes, plates, and tubing to be galvanized, limit silicon content of
	steel to less than 0.03 percent or to between 0.15 and 0.25 percent or limit sum
	of silicon and 2.5 times phosphorous content to 0.09 percent.
	2. Galvanizing Repair Paint: High-zinc-dust-content paint with dry film
	containing not less than 94 percent zinc dust by weight, and complying with
	DOD-P-21035A or SSPC-Paint 20.
	Prepare surfaces of nongalvanized steel items, except those surfaces to be
	embedded in concrete, according to requirements in SSPC-SP 3 and shop-apply
	lead- and chromate-free, rust-inhibitive primer, complying with performance
Shop-Primed Finish	requirements in MPI 79 according to SSPC-PA 1
Welding Electrodes	Comply with AWS standards

# Appendix P-Product List-Concrete-Precast Architectural Concrete-3

### Appendix Q-Product List-Concrete-Precast Architectural Concrete-4

	Provide one of the following bearing pads for architectural precast concrete
5 Bearing Pads	units as recommended by precast fabricator for application:
	1. Elastomeric Pads: AASHTO M 251, plain, vulcanized, 100 percent
	polychloroprene (neoprene) elastomer, molded to size or cut from a molded
	sheet, Type A durometer
	hardness of 50 to 70, ASTM D 2240, minimum tensile strength 2250 psi15.5 MPa, ASTM D 412.
	2. Random-Oriented, Fiber-Reinforced Elastomeric Pads: Preformed, randomly
	oriented synthetic fibers set in elastomer. Type A durometer hardness of 70 to
	90, ASTM D 2240; capable of supporting a compressive stress of 3000 psi 20.7
	MPa with no cracking, splitting, or delaminating in the internal portions of pad.
	Test one specimen for every 200 pads used in Project.
	3. Cotton-Duck-Fabric-Reinforced Elastomeric Pads: Preformed, horizontally
	layered cotton-duck fabric bonded to an elastomer; Type A durometer hardness
	of 80 to 100,
	ASTM D 2240; complying with AASHTO's "AASHTO Load and Resistance Factor
	(LRFD) Bridge Design Specifications, Division II, Section 18.10.2, or with MIL-C-
	<ol><li>Frictionless Pads: Tetrafluoroethylene (Teflon), glass-fiber reinforced, bonded</li></ol>
	to stainless or mild-steel plate, of type required for in-service stress.
	<ol><li>High-Density Plastic: Multimonomer, nonleaching, plastic strip.</li></ol>
6 Accessories	
	Provide clips, hangers, plastic or steel shims, and other accessories required to
Precast Accessories	install architectural precast concrete units.
7 Grout Materials	
	Portland cement, ASTM C 150, Type I, and clean, natural sand, ASTM C 144 or
	ASTM C 404. Mix at ratio of 1 part cement to 2-1/2 parts sand, by volume, with
Sand-Cement Grout	minimum water required for placement and hydration.

# Appendix R-Product List-Concrete-Precast Architectural Concrete-5

	Premixed, nonmetallic, noncorrosive, nonstaining grout containing selected
	silica sands, portland cement, shrinkage-compensating agents, plasticizing and
	water-reducing agents, complying with ASTM C 1107, Grade A for drypack and
	Grades B and C for flowable grout and of consistency suitable for application
Nonmetallic, Nonshrink Grout	within a 30-minute working time.
	Two-component, mineral-filled epoxy resin; ASTM C 881/C 881M, of type, grade,
Epoxy-Resin Grout	and class to suit requirements.
	Hydrophobic polyurethane grout designed to seal leaking joints and cracks in
	concrete structures by forming a flexible gasket or plug in the joint or crack.
	Milky white nonflammable liquid uncured, grout expands when coming into
	contact with water and curing to tough flexible, closed-cell foam essentially
Polyurethane Grout	unaffected by corrosive environments.
	1. Basis-of-Design Product: "Hydro Active® Flex 1000" by De Neef Construction
	Chemicals, Inc. Subject to compliance with requirements, provide Basis-of-
	Design product or an acceptable equivalent product.
Concrete Mixtures	
	A. Prepare design mixtures for each type of precast concrete required.
	<ol> <li>Limit use of fly ash and silica fume to 20 percent of portland cement by</li> </ol>
	weight; limit metakaolin and silica fume to 10 percent of portland cement by
	B. Design mixtures may be prepared by a qualified independent testing agency
	or by qualified precast plant personnel at architectural precast concrete
	fabricator's option.
	C. Limit water-soluble chloride ions to maximum percentage by weight of
	cement permitted by ACI 318 ACI 318M or PCI MNL 117 when tested according to
	ASTM C 1218/C 1218M.
	Proportion face and backup mixtures or full-depth mixtures, at fabricator's
Normal-Weight Concrete Mixtures	option by either laboratory trial batch or field test data methods according to
	211.1, with materials to be used on Project, to provide normal-weight concrete
	with the following properties:
	1. Compressive Strength (28 Days): 5000 psi 34.5 MPa minimum.
	2. Maximum Water-Cementitious Materials Ratio: 0.45.
Water Absorption	6 percent by weight or 14 percent by volume, tested according to PCI MNL 117
	G. When included in design mixtures, add other admixtures to concrete mixture

according to manufacturer's written instructions.

Masonry		
ection 04	2000 Unit Masonry	
:	1 Masonry Units, Geneal	
	Defective Units	Referenced masonry unit standards may allow a certain percentage of units to contain chips, cracks, or other defects exceeding limits stated in the standard. Do not use units where such defects will be exposed in the completed Work.
	Fire-Resistance Ratings	Where indicated, provide units that comply with requirements for fire-resistance ratings indicated as determined by testing according to ASTM E 119, by equivalent masonry thickness, or by other means, as acceptable to authorities having jurisdiction.
	2 Concrete Masonry Units	
	Regional Materials	Provide CMUs that have been manufactured within 500 miles (800 km) of Project site from aggregates and cement that have been extracted, harvested, or recovered, as well as manufactured, within 500 miles (800 km) of Project site.
	Shapes	Provide shapes indicated and as follows, with exposed surfaces matching exposed faces of adjacent units unless otherwise
		<ol> <li>Provide special shapes for lintels, corners, jambs, sashes, movement joints, headers, bonding, and other special conditions.</li> </ol>
		<ol><li>Provide square-edged units for outside corners unless otherwise indicated.</li></ol>
	CMUs	ASTM C 90.
		1. Density Classification: Lightweight.
		<ol><li>Size (Width): Manufactured to dimensions 3/8 inch less than nominal dimensions.</li></ol>

# Appendix S-Product List-Masonry-Unit Masonry-1

	<ol><li>Size (Width): Manufactured to dimensions 3/8 inch less than</li></ol>
	nominal dimensions.
	3. Exposed Faces: Provide color and texture matching the range
	represented by Architect's sample.
Concrete Building Brick	ASTM C 55.
	1. Density Classification: Lightweight.
	2. Size (Actual Dimensions): 3-5/8 inches (92 mm) wide by 2-1/4
	inches (57 mm) high by
	7-5/8 inches (194 mm) long, unless otherwise indicated or required
	by applications.
	Lightweight hollow concrete units complying with ASTM C 90, with
	manufacturer's standard smooth resinous facing complying with
Pre-faced CMUs	ASTM C 744.
	1. Size: Manufactured to dimensions specified in "CMUs" Paragraph
	but with pre-faced surfaces having 1/16-inch- (1.5-mm-) wide return
	of facing to create 1/4-inch- (6.5-mm-) wide mortar joints with
	modular coursing.
	2. Colors and Patterns: As selected by Architect from manufacturer's
	full range.
	Lightweight hollow concrete units complying with ASTM C90, with
	two slot type apertures and two factory-installed noise attenuating
Acoustical CMUs	fibrous fillers with laminated metal septum.
	1. Products: Subject to compliance with requirements, provide
	"SOUNDBLOX Acoustical Concrete Masonry Units" by The Proudfoot
	Company.

3 Brick	
	Provide brick that has been manufactured within 500 miles (800 km)
	of Project site from materials that have been extracted, harvested,
	or recovered, as well as manufactured, within 500 miles (800 km) of
Regional Materials	Project site.
	Provide shapes indicated and as follows, with exposed surfaces
General	matching finish and color of exposed faces of adjacent units:
	1. For ends of sills and caps and for similar applications that would
	otherwise expose unfinished brick surfaces, provide units without
	cores or frogs and with exposed surfaces finished.
	2. Provide special shapes for applications where stretcher units
	cannot accommodate special conditions, including those at corners
	movement joints, bond beams, sashes, and lintels.
	3. Provide special shapes for applications requiring brick of size,
	form, color, and texture on exposed surfaces that cannot be
	produced by sawing.
	4. Provide special shapes for applications where shapes produced
	by sawing would result in sawed surfaces being exposed to view.
Face Brick	Facing brick complying with ASTM C 216.
	1. Products: Subject to compliance with requirements, provide the
	following: a. "College Blend - Waterstruck" by Morin Brick Co.
	2. Grade: SW.
	3. Type: FBX.
	<ol> <li>Initial Rate of Absorption: Less than 30 g/30 sq. in. (30 g/194 sq.</li> </ol>
	cm) per minute when tested per ASTM C 67.
	5. Efflorescence: Provide brick that has been tested according to
	ASTM C 67 and is rated "not effloresced."
	6. Size (Actual Dimensions): 3-1/2 inches (89 mm) wide by 2-1/4
	inches (57 mm) high by
	7-1/2 inches (190 mm) long, unless otherwise indicated on

### Appendix V-Product List-Masonry-Unit Masonry-4

	7-1/2 inches (190 mm) long, unless otherwise indicated on
	7. Application: Use where brick is exposed unless otherwise
	Provide aggregate for mortar and grout, cement, and lime that have
	been extracted, harvested, or recovered, as well as manufactured,
Regional Materials	within 500 miles (800 km) of Project site.
	ASTM C 150, Type I or II, except Type III may be used for cold-weather
	construction. Provide natural color or white cement as required to
Portland Cement	produce mortar color indicated.
Hydrated Lime	ASTM C 207, Type S.
	Packaged blend made from portland cement and hydrated lime and
	mortar pigments, all complying with specified requirements, and
Colored Cement Product	containing no other ingredients.
	1. Products: Subject to compliance with requirements, provide one of
	the following:
	a. Colored Portland Cement-Lime Mix:
	1) Capital Materials Corporation; "Riverton Portland Cement Lime
	Custom Color."
	2) Holcim (US) Inc.; "Rainbow Mortamix Custom Color Cement/Lime."
	3) Lafarge North America Inc.; "Eaglebond Portland & Lime."
	2. Formulate blend as required to produce color indicated or, if not
	indicated, as selected from manufacturer's standard colors.
	3. Pigments shall not exceed 10 percent of portland cement by
Aggregate for Mortar	ASTM C 144.
	1. For mortar that is exposed to view, use washed aggregate
	consisting of natural sand or crushed stone.
	2. For joints less than 1/4 inch (6 mm) thick, use aggregate graded
	with 100 percent passing the No. 16 (1.18-mm) sieve.
	3. White-Mortar Aggregates: Natural white sand or crushed white
	stone.

	<ol> <li>Colored-Mortar Aggregates: Natural sand or crushed stone of color necessary to produce required mortar color.</li> </ol>
Aggregate for Grout	ASTM C 404
Cold-Weather Admixture	Nonchloride, noncorrosive, accelerating admixture complying with ASTM C 494/C 494M, Type C, and recommended by manufacturer for use in masonry mortar of composition indicated.
Water	Potable
4 Reinforcement	
Masonry Joint Reinforcement, General	ASTM A 951/A 951M.
	1. Interior Walls: Hot-dip galvanized, carbon steel.
	2. Exterior Walls: Hot-dip galvanized, carbon steel.
	3. Wire Size for Side Rods: 0.148-inch (3.77-mm) diameter.
	4. Wire Size for Cross Rods: 0.148-inch (3.77-mm) diameter.
	5. Wire Size for Veneer Ties: 0.148-inch (3.77-mm) diameter.
	<ol> <li>Spacing of Cross Rods, Tabs, and Cross Ties: Not more than 16 inches (407 mm) o.c.</li> </ol>
	<ol> <li>Provide in lengths of not less than 10 feet (3 m), with prefabricated corner and tee units.</li> </ol>
Masonry Joint Reinforcement for Single-Wythe Masonry	Either ladder or truss type with single pair of side rods.
Masonry Joint Reinforcement for Multiwythe Masonry	1. Ladder type with 1 side rod at each face shell of hollow masonry units more than 4 inches
	(100 mm) wide, plus 2 side rods at each wythe of masonry 4 inches (100 mm) wide or less.
	<ol> <li>Adjustable (two-piece) type, either ladder or truss design, with one side rod at each face shell of backing wythe and with separate adjustable ties with pintle-and-eye connections having a maximum</li> </ol>
	adjustment of 1-1/4 inches (32 mm). Size ties to extend at least halfway through facing wythe but with at least 5/8-inch (16-mm) cover on outside face.

# Appendix W-Product List-Masonry-Unit Masonry-5

Appendix X-Product List-Masonry-Unit Masonry-6
--

		Ties have hooks or clips to engage a continuous horizontal wire in			
		the facing wythe.			
		Single 0.187-inch- (4.76-mm-) diameter, hot-dip galvanized, carbon -			
	Masonry Joint Reinforcement for Veneers Anchored with Sisteel continuous wire.				
5	Ties and Anchors				
		Provide ties and anchors specified in this article that are made from			
	Materials	materials that comply with the following unless otherwise			
		1. Hot-Dip Galvanized, Carbon-Steel Wire: ASTM A 82/A 82M; with			
		ASTM A 153/A 153M,			
		Class B-2 coating.			
		2. Steel Sheet, Galvanized after Fabrication: ASTM A 1008/A 1008M,			
		Commercial Steel, with ASTM A 153/A 153M, Class B coating.			
		3. Stainless-Steel Sheet: ASTM A 666, Type 304.			
		4. Steel Plates, Shapes, and Bars: ASTM A 36/A 36M.			
		Unless otherwise indicated, size wire ties to extend at least			
		halfway through veneer but with at least 5/8-inch (16-mm) cover on			
		outside face. Outer ends of wires are bent 90 degrees and extend 2			
	Wire Ties, General	inches (50 mm) parallel to face of veneer.			
		Rectangular units with closed ends and not less than 4 inches (100			
	Individual Wire Ties	mm) wide.			
		1. Where wythes do not align or are of different materials, use			
		adjustable ties with pintle-and-eye connections having a maximum			
		adjustment of 1-1/4 inches (32 mm).			
		2. Wire: Fabricate from 1/4-inch- (6.35-mm-) diameter, hot-dip			
		galvanized steel wire.			
		Provide anchors that allow vertical or horizontal adjustment but			
	Adjustable Anchors for Connecting to Stru	ctural Steel Fram resist tension and compression forces perpendicular to plane of			
		1. Anchor Section for Welding to Steel Frame: Crimped 1/4-inch-			
		(6.35-mm-) diameter, hot-dip galvanized steel wire.			

# Appendix Y-Product List-Masonry-Unit Masonry-7

	<ol> <li>Tie Section: Triangular-shaped wire tie, sized to extend within 1 inch (25 mm) of masonry face, made from 0.187-inch- (4.76-mm-)</li> </ol>
	diameter, hot-dip galvanized steel wire.
	0.105-inch- (2.66-mm-) thick metal plate with 3/8-inch- (9.5-mm-)
	diameter metal rod 6 inches (152 mm) long welded to plate and
	with closed-end plastic tube fitted over rod that allows rod to move
Partition Top anchors	in and out of tube. Fabricate from steel, hot-dip galvanized after
	Fabricate from steel bars 1-1/2 inches (38 mm) wide by 1/4 inch (6.35
Rigid Anchors	mm)
	thick by 24 inches (610 mm) long, with ends turned up 2 inches (51
	mm) or with cross pins unless otherwise indicated.
	1. Corrosion Protection: Hot-dip galvanized to comply with ASTM A
	153/A 153M
	1. General: Provide anchors that allow vertical adjustment but resist
Adjustable Masonry-Veneer Anchors	tension and compression forces perpendicular to plane of wall, for
	attachment over sheathing to wood or metal studs, and as follows:
	a. Structural Performance Characteristics: Capable of withstanding a
	100-Ibf (445-N) load in both tension and compression without
	deforming or developing play in excess of 0.05 inch (1.3 mm).
	2. Screw-Attached, Masonry-Veneer Anchors: Units consisting of a
	wire tie and a metal anchor section.
	a. Wire Tie: V-shape; 0.19-inch (4.76-mm) diameter wire; hot-dip
	galvanized with not less than 1.5 oz per sq ft per side (460 g per sq
	m per side); length as required to accommodate details shown on
	Drawings.
	b. Metal Anchor: Slotted design with holes in body of anchor to
	minimize thermal transmission; 16 gage (1.367 mm) base steel
	thickness; hot-dip galvanized with not less than 1.5 oz per sq ft per
	side (460 g per sq m per side) ; 0.7-inch (18 mm) overall between

# Appendix Z-Product List-Masonry-Unit Masonry-8

c. Insulation Support Plate: Polyethylene, fitting over outboard end
of metal anchor.
d. Basis-of-Design Product: "Slotted Heavy-Duty Rap-Tie" by Fero
Corporation.
3. Seismic Masonry-Veneer Anchors: Units consisting of a metal
anchor section and a connector section designed to engage a
continuous wire embedded in the veneer mortar joint.
a. Products: Subject to compliance with requirements, provide the
following:
1) Dayton Superior Corporation, "Dur-O-Wal Division; D/A 213S."
2) Hohmann & Barnard, Inc.; "DW-10-X-Seismiclip."
3) Wire-Bond; "RJ-711 with Wire-Bond clip."
b. Fabricate sheet metal anchor sections and other sheet metal
parts from 1.05-inch-
(2.66-mm-) thick, steel sheet, galvanized after fabrication.
c. Fabricate wire connector sections from 0.187-inch- (4.76-mm-)
diameter, hot-dip galvanized, carbon -steel wire.
4. Polymer-Coated, Steel Drill Screws for Steel Studs: ASTM C 954
except manufactured with hex washer head and neoprene or EPDM
washer, No. 10 (4.83-mm) diameter by length required to penetrate
steel stud flange with not less than three exposed threads, and
with organic polymer coating with salt-spray resistance to red rust
of more than 800 hours per ASTM B 117.
a. Products: Subject to compliance with requirements, provide one
of the following:
1) ITW Buildex: "Teks Maxiseal" with "Climaseal" finish.
2) Textron Inc., Textron Fastening Systems; "Elco Dril-Flex" with

6 Embedded Flashing Materials	
	Provide metal flashing complying with SMACNA's "Architectural
Metal Flashing	Sheet Metal
	Manual" " and as follows:
	1. Stainless Steel: ASTM A 240/A 240M, Type 304, 0.016 inch (0.40 mm)
	thick.
	2. Fabricate continuous flashings in sections 96 inches (2400 mm)
	long minimum, but not exceeding 12 feet (3.7 m). Provide splice
	plates at joints of formed, smooth metal flashing.
	3. Fabricate through-wall flashing with drip edge unless otherwise
	indicated. Fabricate by extending flashing 1/2 inch (13 mm) out from
	wall, with outer edge bent down 30 degrees and hemmed.
	1. Solder for Stainless Steel: ASTM B 32, Grade Sn60, with acid flux o
Solder and Sealants for Sheet Metal Flashings	type recommended by stainless-steel sheet manufacturer.
	2. Elastomeric Sealant: ASTM C 920, chemically curing urethane
	sealant; of type, grade, class, and use classifications required to
	seal joints in sheet metal flashing and trim and remain watertight.
	Flashing manufacturer's standard products or products
	recommended by flashing manufacturer for bonding flashing sheets
Adhesives, Primers, and Seam Tapes for Flashings	to each other and to substrates.
7 Miscellaneous Masonry Accessories	
	Premolded filler strips complying with ASTM D 1056, Grade 2A1;
	compressible up to 35 percent; of width and thickness indicated;
Compressible Filler	formulated from neoprene, urethane, or PVC.
	Made from styrene-butadiene-rubber compound, complying with
	ASTM D 2000, Designation M2AA-805 or PVC, complying with ASTM D
	2287, Type PVC-65406 and designed to fit standard sash block and to
	maintain lateral stability in masonry wall; size and configuration a
Preformed Control-Joint Gaskets	indicated.

# Appendix AA-Product List-Masonry-Unit Masonry-9

# Appendix BB-Product List-Masonry-Unit Masonry-10

Weep/Vent Products	Use the following unless otherwise indicated:
	1. Cellular Plastic Weep/Vent: One-piece, flexible extrusion made
	from UV-resistant polypropylene copolymer, full height and width of
	head joint and depth 1/8 inch (3 mm) less than depth of outer
	wythe, in color selected from manufacturer's standard.
	a. Products: Subject to compliance with requirements, provide one
	of the following:
	1) Advanced Building Products Inc.; "Mortar Maze" weep vent.
	2) Dayton Superior Corporation, Dur-O-Wal Division; "Cell Vents."
	3) Heckmann Building Products Inc.; "No. 85 Cell Vent."
	4) Hohmann & Barnard, Inc.; "Quadro-Vent."
	5) Wire-Bond; "Cell Vent."
	Free-draining mesh, made from polymer strands that will not
Cavity Drainage Material	degrade within the wall cavity.
	1. Products: Subject to compliance with requirements, provide one of
	the following:
	a. Advanced Building Products Inc.; "Mortar Break II."
	b. Dayton Superior Corporation, Dur-O-Wal Division; "Polytite
	MortarStop."
	c. Mortar Net USA, Ltd.; "Mortar Net."
	<ol><li>Provide one of the following configurations:</li></ol>
	a. Strips, full-depth of cavity and 10 inches (250 mm) high, with
	dovetail shaped notches 7 inches (175 mm) deep that prevent
	dovetail shaped notches 7 inches (175 mm) deep that prevent clogging with mortar droppings.
	clogging with mortar droppings.

8 Mortar and Grout Mixes	
	Do not use admixtures, including pigments, air-entraining agents,
	accelerators, retarders, water-repellent agents, antifreeze
General	compounds, or other admixtures, unless otherwise indicated.
	1. Do not use calcium chloride in mortar or grout.
	2. Use portland cement-lime mortar unless otherwise indicated.
	3. For exterior masonry, use portland cement-lime mortar.
	Comply with ASTM C 270, Proportion Specification. Provide the
	following types of mortar for applications stated unless another
Mortar for Unit Masonry	type is indicated.
	1. For masonry below grade or in contact with earth, use Type M.
	2. Cannon Note: Delete first subparagraph below if no masonry is
	grouted and reinforced with steel reinforcing bars. For exterior,
	above-grade, load-bearing and non-loadbearing walls and parape
	walls; for interior load-bearing walls; for interior non-load-bearing
	partitions; and for other applications where another type is not
	indicated, use Type N.
	Use colored cement product or select and proportion pigments with
	other ingredients to produce color required. Do not add pigments t
Pigmented Mortar	colored cement products.
	1. Pigments shall not exceed 10 percent of portland cement by
	2. Mix to match Architect's sample.
	Produce required mortar color by using colored aggregates and
Colored-Aggregate Mortar:	natural color or white cement as necessary to produce required
	1. Mix to match Architect's sample.
Grout for Unit Masonry	Comply with ASTM C 476.
	1. Use grout of type indicated or, if not otherwise indicated, of type
	(fine or coarse) that will comply with Table 1.15.1 in ACI 530.1/ASCE
	6/TMS 602 for dimensions of grout spaces and pour height.
	2. Provide grout with a slump of 8 to 11 inches (203 to 279 mm) as
	measured according to ASTMIC 143/C 143M

# Appendix CC-Product List-Masonry-Unit Masonry-11

Steel					
Section 05	1200	Structural Steel Framin	g		
	1 Materials				
	Structural Steel	Minimum requirement	nts		
		Shape/Type	ASTM Grade	Yield Strength (Fy in Ksi)	Post Consumer and Pre-Consumer
					Recycled Content
		Rolled WF & WT	A992	50	50%, 5%
		Plates	A36	36	85%, 10%
		Base Plates	A572	42	85%, 10%
		Structural Pipe	A53 Grade B	35	50%, 5%
		Square/Rectangular	A500 Grade B	46	50%, 5%
		All Other Steel	A36	36	50%, 5%
	High Strength Bolts	, Nuts and Washers		ASTM A325 or A490; cold forged with rolled threads. Do not mix A325 and A490 bolts of the same diameter. Different grade bolts must vary in diameter by a minimum of 1/4 inch.	
	Anchor Rods for ba	se plates		ASTM F-1554 Grade 36, 55, or 105 as given on the drawings	
	Headed Studs			ASTM A108, Grades 1010, 1015, 1017 or 1020, and cold finished carbon steel	
	Galvanizing			Hot dips galvanize steel where indicated as follows:	
				1. Rolled, forged and pressed shapes - ASTM A123.	
				2. Iron and steel hardware - ASTM A153.	
				3. Assembled steel products - ASTM A123.	
				<ol><li>Welds subsequent to galvanizing - coat with approved zinc rich primer.</li></ol>	

# Appendix DD-Product List-Steel-Structural Steel Framing-1

Appendix EE -Product List-Steel-Structural Steel Framing-2
--

		Conform to AWS Code D1.1 with addenda and the following	
Filler Metal for Welding		requirements:	
		1. Shielded metal-arc welding, AWS A5.1 and A5.5, E70 series.	
		2. Submerged arc-welding, AWS A5.17 and A5.23.	
		3. Flux Core Arc Welding: AWS A5.20 and A5.29.	
		4. Gas Metal Arc Welding: AWS A5.18 and A5.28.	
Torque Control Bolts		: ASTM F1852 Type I:	
		1. LeJeune T.C. Bolts, LeJeune Bolt Company, Burnsville,	
		Minnesota.	
		2. Tru-Tension Bolts, Nucor Corporation, St. Joe, Indiana.	
Direct Tension Indicatros		ASTM F959	
		1. "Coronet Load Indicators" by TurnaSure, LLC, Langhorne, PA	
		Install in accordance with manufacturer's printed instructions.	
		Use only with prior review and acceptance by the	
		Architect/Engineer for the specific applications indicated.	
Expansion Anchors		Minimum service load capacity in pounds per anchor:	
	Diameter	Tension	Shear
	3/8"	900	1200
	1/2"	1400	2200
	5/8"	2500	3300
	3/4"	3800	4200
	7/8"	4500	6000
		Install in accordance with manufacturers printed instructions.	
		Use only with prior review and acceptance by	
Adhesive Anchors		Architect/Engineer for the specific applications indicated.	
		Subject to compliance with requirements, provide one of the	
		following:	
		1. HY-150 by Hilti.	
		2. Power-Fast by Powers Fastening.	

# Appendix FF-Product List-Steel-Structural Steel Framing-3

	<ol><li>Ceramic Six by Ramset/Red Head.</li></ol>
Paint-Shop Primer	(Steel not exposed to the elements):
	1. Series 10-99 Alkyd Primer by Tnemec Co.
	2. Carbocoat 115 by Carboline Co.
Paint-Shop Primer	(Steel exposed to the elements):
	1. Series 90-97 Urethane Zinc Primer by Tnemec Co.
	2. Carbozinc 859 by Carboline Co.
	SSPC - Paint 20 with dry film containing a minimum of 94
Galvanizing Repair Paint	percent zinc dust by weight.
	1. Galvilite by ZRC Worldwide.
	2. Approved equal.
	1. Maximum static and kinetic coefficients of friction do not
Structural Slide Bearings	exceed 0.06 at pressures over 600 psi, as installed.
	2. Lower elastomeric pad consists of bonded multiple plies o
	reinforced elastomer having a top surface of pure unfilled
	"Teflon" (PTFE). Upper pad has a bottom sliding surface of
	polished stainless steel.
	3. Bearings are chemically inert, weatherproof and require no
	maintenance.
	Comply with AASHTO "Standard Specifications for Highway
Elastomeric Bearing Pads	Bridges" - Section 25. Minimum durometer rating of 60.
	Type best suited for the purpose intended. Follow
	manufacturer's recommendations.

# Appendix GG-Product List-Steel-Steel Decking-1

ection 05	3100	Steel Decking	
			Subject to compliance with project requirements, provide
1	Manufacturers		products of one of the following:
			<ol> <li>Canam Steel Corp.; The Canam Manac Group.</li> </ol>
			2. Consolidated Systems, Inc.
			3. Epic Metals Corp.
			4. Nucor Corp.; Vulcraft Div.
			5. United Steel Deck, Inc.
			6. Wheeling Corrugating Company; Div. Of Wheeling-Pittsburgh
			Steel Corporation
2	Materials		
			Fabricate panels, without top-flange stiffening grooves, to
			comply with "SDI Specifications and Commentary for Steel Roof
	Steel Roof Deck		Deck," in SDI Publication No. 30, and with the following:
			<ol> <li>Galvanized Steel Sheet: ASTM A 653/A 653M, Structural Steel</li> </ol>
			(SS), Grade 33, G90 zinc coating.
			<ol><li>Recycled Content: Minimum 50% post-consumer and 5% pre-</li></ol>
			consumer recycled content.
			Fabricate panels, without top-flange stiffening grooves, to
			comply with "SDI Specifications and Commentary for Steel Roof
	Acoustic Cellular St	eel Roof Deck	Deck," in SDI Publication
			No. 30, and with the following:
			1. Galvanized Steel Sheet: ASTM A 653/A 653M, Structural Steel
			(SS), Grade 33, G90 zinc coating.
			2. Acoustic Perforations: Cellular deck units with manufacturer's
			standard perforated flatbottom plate welded to ribbed deck.

# Appendix HH-Product List-Steel-Steel Decking-2

	3. Sound-Absorbing Insulation: Manufacturer's standard
	premolded roll or strip of glass or mineral fiber.
	a. Factory install sound-absorbing insulation into cells of
	cellular deck.
	<ul> <li>Installation of sound-absorbing insulation is specified in</li> </ul>
	Division 07.
	<ol><li>Acoustic Performance: NRC 0.75, tested according to ASTM C</li></ol>
	423.
	Fabricate panels, with integrally embossed or raised pattern
	ribs and interlocking side laps, to comply with "SDI
Composite Steel Floor Deck	Specifications and Commentary for Composite
	Steel Floor Deck," in SDI Publication No. 30, with the minimum
	section properties indicated, and with the following:
	1. Galvanized Steel Sheet: ASTM A 653/A 653M, Structural Steel
	(SS), Grade 33, G60 zinc coating.
	Fabricate panels with integrally embossed or raised pattern
	ribs and interlocking side laps, to comply with "SDI
	Specifications and Commentary for Composite Steel Floor Deck,
	" in SDI Publications N0. 30, with the minimum section
	properties indicated, and with the following:
Acoustic Composite Cellular Steel Deck	properties indicated, and with the following.
	1. Galvanized Steel Sheet: ASTM A653/A653M, Structural Steel
	(55), Grade 33, G60 zinc coating.
	2. Acoustic Perforations: Cellular deck units with manufacturer's

	<ol> <li>Sound-absorbing Insulation: Manufacturer's standard premolded roll or strip of glass or mineral fiber:</li> </ol>
	<ul> <li>a. Factory install sound-absorbing insulation into cells of cellular deck.</li> </ul>
	<ul> <li>b. Installation of sound-absorbing insulation is specified in Division 07.</li> </ul>
	4. Acoustic performance: NRC 0.75, tested according to ASTM
Miscellaneous Steel Shapes	ASTM A 36.
	<ol> <li>Recycled Content: Minimum 80% post-consumer and 10% pre consumer recycled content.</li> </ol>
	Through deck welded headed stud type, ASTM A 108, Grade 1015, 1017 or 1020, cold finished carbon steel; AWS D1.1, with arc shields; with dimensions complying with Contract
	Documents. Studs shall extend a minimum of 1-1/2 inches
Shear Connectors	above the top of the steel upper deck surface. Minimum yield
Welding electrode	E60XX min.
Galvanizing	ASTM A 653
Acoustic Sound Barrier Closures	Manufacturer's standard mineral fiber closures.

Section 05	4000	Cold-Formed Metal Framing			
			Subject to compliance with requirements, provide cold-formed		
	1 Manufacturers		metal framing by one of the following:		
			1. Clark Steel Framing.		
			2. Dale/Incor.		
			3. Dietrich Metal Framing; a Worthington Industries Company.		
			4. MarinoWare; a division of Ware Industries.		
			5. Super Stud Building Products, Inc.		
			6. United Metal Products, Inc.		
	2 Materials				
			Provide products with an average recycled content of steel		
			products so postconsumer recycled content plus one-half of		
	Recycled Content of	f Steel Products	preconsumer recycled content is not less than 25 percent.		
			ASTM A 1003/A 1003M, Structural Grade, Type H, metallic coated,		
	Steel Sheet		of grade and coating weight as follows:		
			1. Grade: As required by structural performance.		
			2. Coating: G90 (Z275) or equivalent.		
			ASTM A 653/A 653M, structural steel, zinc coated, of grade and		
	Steel Sheet for vert	ical deflection or Drift Clips	coating as follows:		
			1. Grade: As required by structural performance.		
			2. Coating: G90 (Z275).		
	3 Exterior Non-Load-E	Bearing Wall Framing			
			Manufacturer's standard C-shaped steel studs, of web depths		
	Steel Studs		indicated, punched, with stiffened flanges, and as follows:		
			1. Minimum Base-Metal Thickness: 0.0538 inch (1.37 mm),		
			unless otherwise required by structural performance.		

## Appendix II-Product List-Steel-Cold-Formed Metal Framing-1

	<ol><li>Flange Width: 1-5/8 inches (41 mm).</li></ol>
	Manufacturer's standard U-shaped steel track, of web depths
Steel Track	indicated, unpunched, with unstiffened flanges, and as
	1. Minimum Base-Metal Thickness: Matching steel studs.
Vertical deflection Clips	Manufacturer's standard [bypass] [head] clips, capable of accommodating upward and downward vertical displacement of primary structure through positive mechanical attachment to stud web.
	Manufacturer's single, deep-leg, U-shaped steel track; unpunched, with unstiffened flanges, of web depth to contain studs while allowing free vertical movement, with flanges designed to support horizontal and lateral loads and transfer
Single Deflection Track	them to the primary structure, and as follows:
	<ol> <li>Minimum Base-Metal Thickness: 0.0677 inch (1.72 mm).</li> </ol>
Double Deflection Tracks	Manufacturer's double, deep-leg, U-shaped steel tracks, consisting of nested inner and outer tracks; unpunched, with unstiffened flanges
Drift Clips	Manufacturer's standard bypass or head clips, capable of isolating wall stud from upward and downward vertical displacement and lateral drift of primary structure.
4 Framing Accessories	
5 Anchors, Clips, and Fasteners	
Steel Shapes and Clips	ASTM A 36/A 36M, zinc coated by hot-dip process according to ASTM A 123/A 123M.
Anchors Bolts	ASTM F 1554, Grade 55, threaded carbon-steel bolts and carbon steel nuts; and flat, hardened-steel washers; zinc coated by hot-dip process according to ASTM A 153/A 153M, Class C

# Appendix JJ-Product List-Steel-Cold-Formed Metal Framing-2

## Appendix KK-Product List-Steel-Cold-Formed Metal Framing-3

to sustain, without failure, a load equal to 5 times design load, as determined by testing per ASTM E 488 conducted by a qualified independent testing agency. ASTM C 1513, corrosion-resistant-coated, self-drilling, self- tapping steel drill screws. 1. Head Type: Low-profile head beneath sheathing,
nanufacturer's standard elsewhere.
Comply with AWS standards
ASTM A 780
Portland cement, ASTM C 150, Type I; and clean, natural sand, ASTM C 404.
Mix at ratio of 1 part cement to 2-1/2 parts sand, by volume, with minimum water required for placement and hydration.
Premixed, nonmetallic, noncorrosive, nonstaining grout containing selected silica sands, portland cement, shrinkage- compensating agents, and plasticizing and water-reducing agents, complying with ASTM C 1107, with fluid consistency and 30-minute working time.
Load bearing, high-density multimonomer plastic, nonleaching
Closed-cell neoprene foam, 1/4 inch (6.4 mm) thick, selected from manufacturer's standard widths to match width of bottom track or rim track members.

tion 05	5	000 Metal Fabrications	
1	Metals, Genera		Provide materials with smooth, flat surfaces unless otherwise indicated. For metal fabrications exposed to view in the completed Work, provide materials without seam marks, roller marks, rolled trade names, or blemishes.
-	wetars, cenera		nons, ronce adde nones, or oremsnes.
2	Ferrous Metals		
	Recycled Conter	nt of Steel Products	Post-consumer recycled content plus one-half of preconsumer recycled content not less than 25 percent.
	Steel Plates, Sh		ASTM A 36/A 36M Steel plate with abrasive granules rolled into surface with
	Abrasive-Surfac	e Floor Plate	abrasive material metallically bonded to steel. 1. Products: Subject to compliance with requirements, available products that may be incorporated into the Work include, but are not limited to, the following:
			<ul> <li>a. IKG Industries, a division of Harsco Corporation; "Mebac."</li> <li>b. SlipNOT Metal Safety Flooring, a W. S. Molnar company; "</li> </ul>
	Stool tubing		SlipNOT."
	Steel tubing		ASTM A 500, cold-formed steel tubing ASTM A 53/A 53M, standard weight (Schedule 40) unless
	Steel Pipe		otherwise indicated or required by structural loads.
	Slotted Channe	Framing	Cold-formed metal box channels (struts) complying with MFMA-
			1. Size of Channels: As indicated.
			<ol> <li>Material: Galvanized steel, ASTM A 653/A 653M, commercial steel, Type B, with G90 (2275) coating; 0.108-inch (2.8-mm) nominal thickness.</li> </ol>
			<ol> <li>Material: Cold-rolled steel, ASTM A 1008/A 1008M, commercia steel, Type B; 0.0966- inch (2.5-mm) minimum thickness; hot-dip</li> </ol>
			galvanized after fabrication.
Cast Iro	on		Either gray iron, ASTM A 48/A 48M, or malleable iron, ASTM A 47/A 47M, unless otherwise indicated or required by structural
3 Nonfer	rous Metals		
Alumin	um Plate and S	heet	ASTM B 209 (ASTM B 209M), Alloy 6061-T6.
Alumin	um Extrusions		ASTM B 221 (ASTM B 221M), Alloy 6063-T6.
4 Fasten	ers		
5 Miscel	laneous Materia	als	
Weldir	ng Rods and Bar	e Electrodes	Select according to AWS specifications for metal alloy welded.
Epoxy Z	inc-Rich Primer		Complying with MPI#20 and compatible with topcoat.
			<ol> <li>Products: Subject to compliance with requirements, [provide the following] [provide one of the following] [available products that may be incorporated into the Work include, but</li> </ol>

# Appendix LL-Product List-Steel-Metal Fabrications

are not limited to, the following]:

Section 05	510	0 Metal Stairs	
1	Metals, General		
	, Metal Surfaces, Ge	eneral	Provide materials with smooth, flat surfaces, unless otherwise indicated. For components exposed to view in the completed Work, provide materials without seam marks, roller marks, rolled trade names, or blemishes.
	Recycled Content of	of Steel Products	Provide products with an average recycled content of steel products so postconsumer recycled content plus one-half of preconsumer recycled content is not less than 25 percent.
2	Ferrous Metals		
	Steel Plates, Shap	es, and Bars	ASTM A 36/A 36M
	Iron Castings		Either gray or malleable iron, unless otherwise indicated.
			<ol> <li>Gray Iron: ASTM A 48/A 48M, Class 30, unless another class is indicated or required by structural loads.</li> </ol>
			2. Malleable Iron: ASTM A 47/A 47M.
	Uncoated, Cold-Ro	lled Steel Sheet	ASTM A 1008/A 1008M, either commercial steel, Type B, or structural steel, Grade 25 (Grade 170), unless another grade is required by design loads; exposed.
3	Fasteners		
	General		Provide zinc-plated fasteners with coating complying with ASTM B 633, Class Fe/Zn
			25 for exterior use, and Class Fe/Zn 5 where built into exterior walls. Select fasteners for type, grade, and class required.
	Bolts and Nuts		Regular hexagon-head bolts, ASTM A 307, Grade A (ASTM F 568M, Property
			Class 4.6); with hex nuts, ASTM A 563 (ASTM A 563M); and, where indicated, flat washers.

# Appendix MM-Product List-Steel-Metal Stairs-1

# Appendix NN-Product List-Steel-Metal Stairs-2

Anchor Bolts	ASTM F 1554, Grade 36.
	1. Provide hot-dip or mechanically deposited, zinc-coated
	anchor bolts for stairs indicated to be shop primed with zinc-
Machine Screws	ASME B18.6.3 (ASME B18.6.7M
Plain Washers	Round, ASME B18.22.1 (ASME B18.22M).
Lock Washers	Helical, spring type, ASME B18.21.1 (ASME B18.21.2M).
4 Miscellaneous Materials	
Welding Rods and Bare Electrodes	Select according to AWS specifications for metal alloy welded.
Zinc-Rich Primer	Complying with SSPC-Paint 20 or SSPC-Paint 29 and compatible with topcoat.
	1. Use primer with a VOC content of 420 g/L (3.5 lb/gal.) or less
	when calculated according to 40 CFR 59, Subpart D (EPA Method 24).
	2. Available Products:
	a. Carboline Company; Carbozinc 621.
	b. ICI Devoe Coatings; Catha-Coat 313.
	c. International Coatings Limited; Interzinc 315 Epoxy Zinc-Rich Primer.
	d. Moore, Benjamin, & Co.; Epoxy Zinc-Rich Primer CM18/19.
	e. PPG Architectural Finishes, Inc.; Aquapon Zinc-Rich Primer 97 670.
	f. Sherwin-Williams Company (The); Corothane I GalvaPac Zinc Primer.
	g. Tnemec Company, Inc.; Tneme-Zinc 90-97.
Bituminous Paint	Cold-applied asphalt emulsion complying with ASTM D 1187.
	Factory-packaged, nonstaining, noncorrosive, nongaseous grou complying with ASTM C 1107. Provide grout specifically
Nonshrink, Nonmetallic Grout	recommended by manufacturer for interior and exterior applications.

# Appendix OO-Product List-Steel-Metal Stairs-3

Concrete Materials and Properties	Comply with requirements in Division 03 Section "Cast-in-
	Place Concrete" for normal-weight, air-entrained, ready-mix
	concrete with a minimum 28-day compressive strength of 3000
	psi (20 MPa), unless otherwise indicated.
	Factory-packaged abrasive aggregate made from fused,
	aluminum-oxide grits or crushed emery; rustproof and
Nonslip-Aggregate Concrete Finish	nonglazing; unaffected by freezing, moisture, or cleaning
	ASTM A 185, 6 by 6 inches (152 by 152 mm)W1.4 by W1.4, unles
Welded Wire Fabric	otherwise indicated.
5 Farication, General	
6 Steel-Framed Stairs	
Available Manufacturers	1. Alfab, Inc.
	2. American Stair, Inc.
	3. Sharon Companies Ltd. (The).
Stair Framing	1. Fabricate stringers of steel plates or channels.
	a. Provide closures for exposed ends of channel stringers.
	2. Construct platforms of steel headers and miscellaneous
	framing members as needed to comply with performance
	3. Weld stringers to headers; weld framing members to
	stringers and headers.
	4. Where stairs are enclosed by gypsum board assemblies,
	provide hanger rods or struts to support landings from floor
	construction above or below. Locate hanger rods and struts
	where they will not encroach on required stair width and will
	be within the fire-resistancerated stair enclosure.
	5. Where masonry walls support metal stairs, provide
	temporary supporting struts designed for erecting steel stair
	components before installing masonry.

Metal-Pan Stairs	Form risers, subtread pans, and subplatforms to configurations shown from steel sheet of thickness needed to comply with performance requirements but not less than 0.0677 inch (1.7
	<ol> <li>Steel Sheet: Uncoated cold -rolled steel sheet, unless otherwise indicated.</li> </ol>
	<ol> <li>Directly weld metal pans to stringers; locate welds on top of subtreads where they will be concealed by concrete fill. Do not weld risers to stringers.</li> </ol>
	3. Shape metal pans to include nosing integral with riser.
	<ol> <li>At Contractor's option, provide stair assemblies with metal- pan subtreads filled with reinforced concrete during</li> </ol>
	<ol> <li>Provide subplatforms of configuration indicated or, if not indicated, the same as subtreads. Weld subplatforms to platform framing.</li> </ol>

Section 05	5213 Pipe and Tube Railings	
1 Manufacturers		Subject to compliance with requirements, provide products by one of the following:
1 Manaractarers		1. Steel Pipe and Tube Railings:
		a. Pisor Industries, Inc.
		b. Wagner, R & B, Inc.; a division of the Wagner Companies.
		2. Stainless-Steel Pipe and Tube Railings:
		a. Blum, Julius & Co., Inc.
		b. Pisor Industries, Inc.
		<ul> <li>c. Sterling Dula Architectural Products, Inc.; Div. of Kane Manufacturing.</li> </ul>
		d. Wagner, R & B, Inc.; a division of the Wagner Companies.
2 Metals, Genera	al l	
Metal Surfaces	, General	Provide materials with smooth surfaces, without seam marks, roller marks, rolled trade names, stains, discolorations, or blemishes
Brackets, Flang	es, and Anchors	Cast or formed metal of same type of material and finish as supported rails unless otherwise indicated
3 Steel and Iron		
Recycled Conte	nt of Steel Products	Provide products with average recycled content of steel products so postconsumer recycled content plus one-half of preconsumer recycled content is not less than 25 percent.
Plates, Shapes	and Bars	ASTM A 36/A 36M
Cast Iron		Either gray iron, ASTM A 48/A 48M, or malleable iron, ASTM A 47/A 47M, unless otherwise indicated.

# Appendix PP-Product List-Steel-Pipe and Tube Railings-1

4 Stainless Steel	
Tubing	ASTM A 554, Grade MT 304
Pipe	ASTM A 312/A 312M, Grade TP 304
Plate and Sheet	ASTM A 240/A 240M or ASTM A 666, Type
5 Fasteners	
General	Provide the following:
	1. Hot-Dip Galvanized Railings: Type 304 stainless-steel or hot-
	dip zinc-coated steel fasteners complying with ASTM A 153/A
	153M or ASTM F 2329 for zinc coating.
	2. Stainless-Steel Railings: Type 304 stainless-steel fasteners.
	Select fasteners of type, grade, and class required to produce
	connections suitable for anchoring railings to other types of
Fasteners for Anchoring Railings to Other Construction	construction indicated and capable of withstanding design
6 Miscellaneous Materials	
Welding Robs and Bare Electrodes	Select according to AWS specifications for metal alloy welded.
	1. For stainless-steel railings, provide type and alloy as
	recommended by producer of metal to be welded and as
	required for color match, strength, and compatibility in
Etching Cleaner for Galvanized Metal	Complying with MPI#25.
	High-zinc-dust-content paint complying with SSPC-Paint 20 and
Galvanizing Repair Paint	compatible with paints specified to be used over it.
Shop Primer for Galvanized Steel	Water based galvanized metal primer complying with MPI#134
Bituminous Paint	Cold-applied asphalt emulsion complying with ASTM D 1187
	Factory-packaged, nonstaining, noncorrosive, nongaseous grout
	complying with ASTM C 1107. Provide grout specifically
	recommended by manufacturer for interior and exterior
Nonshrink, Nonmetallic Grout	applications.

tion 05	7300	Decorative Metal Railings	
			Subject to compliance with requirements, provide products by
1	Manufacturers		one of the following:
			1. Stainless-Steel Decorative Railings:
			a. Blum, Julius & Co., Inc.
			b. Blumcraft of Pittsburgh.
			c. CraneVeyor Corp.
			d. Wagner, R & B, Inc.; a division of the Wagner Companies.
			2. Glass-Supported Railings:
			a. Blum, Julius & Co., Inc.
			b. Blumcraft of Pittsburgh.
			c. CraneVeyor Corp.
2	Metals, General		
			Provide materials with smooth surfaces, without seam marks,
			roller marks, rolled trade names, stains, discolorations, or
	Metal Surfaces, Ge	neral	blemishes.
			Same metal and finish as supported rails unless otherwise
	Brackets, Flanges, a	and Anchors	indicated.
3	Stainless Steel		
	Tubing		ASTM A 554, Grade MT 304
	Pipe		ASTM A 312/A 312M, Grade TP 304
	Castings		ASTM A 743/A 743M, Grade CF 8 or CF 20
	Sheet, Strip, Plate a	and Flat Bar	ASTM A 666, Type 304
	Bars and Shapes		ASTM A 276, Type 304

# Appendix RR-Product List-Steel-Decorative Metal Railings-1

<b>Appendix SS-Product List-Steel-Decorative I</b>	Metal Railings-2

	ASTM C 1048, Kind FT (fully tempered), Condition A (uncoated),
	Type 1 (transparent flat glass), Quality-Q3. Provide products tha
	have been tested for surface and edge compression according
	to ASTM C 1048 and for impact strength according to 16 CFR 1201
Tempered Glass	for Category II materials.
	1. Glass Color: Clear.
	2. Thickness for Structural Glass Balusters: 19.0 mm, unless
	otherwise indicated on Drawings.
	3. Thickness for Structural Glass Balusters: As required by
	structural loads, but not less than 19.0 mm.
	ASTM C 1172, Condition A (uncoated), Type I (transparent flat
Laminated Glass	glass),
	Quality-Q3 with two plies of glass and polyvinyl butyral
	interlayer not less than 0.060 inch (1.52
	mm) thick.
	1. Kind: LT (laminated tempered) .
	2. Glass Color: Clear.
	3. Interlayer Color: Clear.
	<ol><li>Glass Plies for Structural Glass Balusters: Thickness required</li></ol>
	by structural loads, but not less than 8.0 mm thick, each.
	5. Glass Plies for Glass Infill Panels: Thickness required by
	structural loads, but not less than 5.0 mm, each.
	Glazing cement, setting blocks, shims, and related accessories
	as recommended or supplied by railing manufacturer for
Glazing Cement and Accessories for Structural G	azing installing structural glazing in metal subrails.
	1. Glazing Cement: Non-shrinking organic cement designed for
	curing by passing an electric current through metal subrail
	holding glass panel, as standard with manufacturer.

5 Fasteners		
Fastener Materials		Unless otherwise indicated, provide the following:
		1. Stainless-Steel Components: Type 304 stainless-steel
		2. Dissimilar Metals: Type 304 stainless-steel fasteners.
Fasteners for Anchoring to Other	Construction	Select fasteners of type, grade, and class required to produce connections suitable for anchoring railings to other types of construction indicated
		Provide concealed fasteners for interconnecting railing components and for attaching railings to other work unless otherwise indicated.
Anchors, General		Anchors capable of sustaining, without failure, a load equal to six times the load imposed when installed in unit masonry and four times the load imposed when installed in concrete, as determined by testing according to ASTM E 488, conducted by a qualified independent testing agency.
Post-Installed Anchors		Torque-controlled expansion anchors.
		<ol> <li>Material for Interior Locations: Carbon-steel components zinc plated to comply with</li> </ol>
		ASTM B 633 or ASTM F 1941 (ASTM F 1941M), Class Fe/Zn 5, unless otherwise indicated
6 Miscellaneous Materials		
Wood Rails		Clear, straight-grained hardwood rails secured to metal
		1. Species: Maple, unless otherwise indicated on Drawings.
		2. Finish: Manufacturer's standard.
		<ol> <li>Staining: As selected by Architect from manufacturer's full range.</li> </ol>
		4. Profile: As indicated.

## Appendix TT-Product List-Steel-Decorative Metal Railings-3

Welding Robs and Bare Electrodes	Select according to AWS specifications for metal alloy welded
	Factory-packaged, non-staining, non-corrosive, non-gaseous grout complying with ASTM C 1107. Provide grout specifically recommended by manufacturer for interior and exterior
Non-Shrink, Non-Metallic Grout	applications.

Wood		
Section 06	1053 Miscellaneous Roug	h Carpentry
1 Wood	Products, General	
Certifi	ed Wood	Lumber and plywood shall be produced from wood obtained from forests certified by an FSC- accredited certification body to comply with FSC STD-01-001, "FSC Principles and Criteria for Forest Stewardship."
Lumbe	er	DOC PS 20 and applicable rules of grading agencies indicated. If no grading agency is indicated, provide lumber that complies with the applicable rules of any rules-writing agency certified by the ALSC Board of Review. Provide lumber graded by an agency certified by the
		ALSC Board of Review to inspect and grade lumber under the rules indicated.
		<ol> <li>Factory mark each piece of lumber with grade stamp of grading agency.</li> </ol>
		<ol> <li>Where nominal sizes are indicated, provide actual sizes required by DOC PS 20 for moisture content specified. Where actual sizes are indicated, they are minimum dressed sizes for dry lumber.</li> </ol>
		<ol> <li>Provide dressed lumber, S4S, unless otherwise indicated</li> </ol>
Maxin	num Moisture Content of Lumber	19 percent unless otherwise indicated

# Appendix UU-Product List-Wood-Miscellaneous Rough Carpentry-1

Wood-Preservative-Tr	eated Materials	
		AWPA U1; Use Category UC2 for interior
		construction not in contact with the ground, Use
		Category UC3b for exterior construction not in
		contact with the ground, and Use Category UC4a
Preservative Treatment by Pressure Process		for items in contact with the ground.
		1. Preservative Chemicals: Acceptable to
		authorities having jurisdiction and containing
		no arsenic or chromium. Do not use inorganic
		boron (SBX) for sill plates.
		Kiln-dry lumber after treatment to a maximum
		moisture content of 19 percent. Do not use
		material that is warped or does not comply
Kiln-Dry Lumber		with requirements for untreated material.
		Mark lumber with treatment quality mark of an
		inspection agency approved by the ALSC Board
Mark Lumber		of Review
		Treat items indicated on Drawings, and the
Application		following:
		1. Wood cants, nailers, curbs, equipment
		support bases, blocking, stripping, and similar
		members in connection with roofing, flashing,
		vapor barriers, and waterproofing.
		2. Wood sills, sleepers, blocking, furring, and
		similar concealed members in contact with
		masonry or concrete.

# Appendix VV-Product List-Wood-Miscellaneous Rough Carpentry-2

3 Fire-Retardant-Treated Materials	
General	Use materials complying with requirements in this article, that are acceptable to authorities having jurisdiction, and with fire-test-response characteristics specified as determined by testing identical products per test method indicated by a qualified testing agency.
Fire-Retardant- Treated Lumber and Plywood by Pressure Process	Products with a flame spread index of 25 or less when tested according to ASTM E 84, and with no evidence of significant progressive combustion when the test is extended an additional 20 minutes, and with the flame front not extending more than 10.5 feet (3.2 m) beyond the centerline of the burners at any time during the test.
	1. Use treatment that does not promote corrosion of metal fasteners.
	<ol> <li>Exterior Type: Treated materials shall comply with requirements specified above for fire- retardant-treated lumber and plywood by pressure process after being subjected to accelerated weathering according to ASTM D</li> <li>Use for exterior locations and where indicated.</li> </ol>

## Appendix WW-Product List-Wood-Miscellaneous Rough Carpentry-3

	<ol> <li>Interior Type A: Treated materials shall have a moisture content of 28 percent or less when tested according to ASTM D 3201 at 92 percent relative humidity. Use where exterior type is not indicated.</li> </ol>
Kiln-Dry Lumber	Kiln-dry lumber after treatment to a maximum moisture content of 19 percent. Kiln-dry plywood after treatment to a maximum moisture content of 15 percent.
Identify Fire-Retardant-Treated Wood	Identify fire-retardant-treated wood with appropriate classification marking of testing and inspecting agency acceptable to authorities having jurisdiction.
Application	Treat items indicated on Drawings, and the following:
	1. Concealed blocking.
	<ol> <li>Wood cants, nailers, curbs, equipment support bases, blocking, and similar members in connection with reading.</li> </ol>
	in connection with roofing. 3. Plywood backing panels.

#### Appendix XX-Product List-Wood-Miscellaneous Rough Carpentry-4

	Provide miscellaneous lumber indicated and
	lumber for support or attachment of other
A General	construction, including the following:
	1. Blocking.
	2. Nailers.
	3. Rooftop equipment bases and support curbs.
	4. Cants.
	5. Furring.
	For items of dimension lumber size, provide
	Construction or No. 2 grade lumber of any
В	species.
	1. Hem-fir (north); NLGA.
	2. Mixed southern pine; SPIB.
	3. Spruce-pine-fir; NLGA.
	4. Hem-fir; WCLIB or WWPA.
	<ol> <li>Spruce-pine-fir (south); NeLMA, WCLIB, or WWPA.</li> </ol>
	For concealed boards, provide lumber with 19
	percent maximum moisture content and any of
с	the following species and grades:
	1. Mixed southern pine, No. 2 grade; SPIB.
	2. Hem-fir or hem-fir (north), Construction or No.
	2 Common grade; NLGA, WCLIB, or WWPA.
	3. Spruce-pine-fir (south) or spruce-pine-fir,
	Construction or No. 2 Common grade; NeLMA,
	NLGA, WCLIB, or WWPA.

# Appendix YY-Product List-Wood-Miscellaneous Rough Carpentry-5

Appendix ZZ-Product List-Wood-Miscellaneous Rough Carpentry-6
---

D	For blocking not used for attachment of other construction, Utility, Stud, or No. 3 grade lumber of any species may be used provided that it is cut and selected to eliminate defects that will interfere with its attachment and purpose For blocking and nailers used for attachment of
E	other construction, select and cut lumber to eliminate knots and other defects that will interfere with attachment of other work
5 Plywood Backing Panels	
Equipment Backing Panels	DOC PS 1, Exterior, AC, fire-retardant treated, in thickness indicated or, if not indicated, not less than 3/4-inch (19-mm) nominal thickness.
6 Fasteners	
General	Provide fasteners of size and type indicated that comply with requirements specified in this article for material and manufacture.
	<ol> <li>Where carpentry is exposed to weather, in ground contact, pressure-preservative treated, or in area of high relative humidity, provide fasteners with hot-dip zinc coating complying with ASTM A 153/A 153M</li> </ol>
Nails, Brads, and Staples	ASTM F 1667
Wood Screws	ASME B18.6.1
Screws for Fastening to Metal Framing	ASTM C 1002 or ASTM C 954 as applicable, length as recommended by screw manufacturer for material being fastened

Lag Bolts	ASME B18.2.1 (ASME B18.2.3.8M).
Bolts	Steel bolts complying with ASTM A 307, Grade A (ASTM F 568M, Property Class 4.6); with ASTM A 563 (ASTM A 563M) hex nuts and, where indicated, flat washers
Expansion Anchors	Anchor bolt and sleeve assembly of material indicated below with capability to sustain, without failure, a load equal to 6 times the load imposed when installed in unit masonry assemblies and equal to 4 times the load imposed when installed in concrete as determined by testing per ASTM E 488 conducted by a qualified independent testing and inspecting agency.
	<ol> <li>Material: Carbon-steel components, zinc plated to comply with ASTM B 633, Class Fe/Zn</li> </ol>
7 Miscellaneous Materials	
Adhesives for Gluing Furring to Concrete or Masonry	Formulation complying with ASTM D 3498 that is approved for use indicated by adhesive manufacturer.
	<ol> <li>Adhesives shall have a VOC content of 70 g/L or less when calculated according to 40</li> </ol>
	CFR 59, Subpart D (EPA Method 24).

## Appendix AAA-Product List-Wood-Miscellaneous Rough Carpentry-7

Section 06	1600	Sheathing	
1	Performance Requiren	nents	
	Fire-Test-Response Ch	naracteristic	For assemblies with fire-resistance ratings, provide materials and construction identical to those of assemblies tested for fire resistance per ASTM
			E 119 by a testing and inspecting agency acceptable to authorities having jurisdiction.
			<ol> <li>Fire-Resistance Ratings: Indicated by design designations from UL's "Fire Resistance Directory."</li> </ol>
2	Wall Sheathing		
	Glass-Mat Gypsum Wa	all Sheathir	ASTM C 1177/1177M
			<ol> <li>Products: Subject to compliance with requirements, provide the following:</li> </ol>
			a. CertainTeed Corporation; "GlasRoc."
			b. G-P Gypsum Corporation; "Dens-Glass Gold."
			c. United States Gypsum Co.; "Securock."
			<ol> <li>Type and Thickness: Type X, 5/8 inch (15.9 mm) thick.</li> </ol>
			3. Size: Not less than 48 by 96 inches (1219 by 2438 mm) for vertical installation.

# Appendix BBB-Product List-Wood-Sheathing-1

3 Fasteners	
	Provide fasteners of size and type indicated
	that comply with requirements specified in this
General	article for material and manufacture.
	1. For sheathing, provide fasteners with hot-dip
	zinc coating complying with ASTM A 153/A
	153M.
Nails, Brads, and Staples	ASTM F 1667
	Steel drill screws, in length recommended by
	sheathing manufacturer for thickness of
Screws for Fastening	sheathing to be attached, with organic-polymer
Sheathing to Cold-	or other corrosion-protective coating having a
Formed Metal	salt-spray resistance of more than 800 hours
Framing:	according to ASTM B 117.
	1. For steel framing from 0.033 to 0.112 inch
	(0.84 to 2.84 mm) thick, use screws that comply
	with ASTM C 954.
Sheathing Joint-and-	
Penetration	
4 Treatment Materials	
	Self-adhering glass-fiber tape, minimum 2
Sheathing Tape	inches (50 mm) wide, 10 by 10 or
	10 by 20 threads/inch (390 by 390 or 390 by 780
	threads/m), of type recommended by sheathing
	and tape manufacturers for use with silicone
	emulsion sealant in sealing joints in
	1. Glass-mat gypsum sheathing and with a
	history of successful in-service use.

# Appendix CCC-Product List-Wood-Sheathing-2

Section 06	4023 Interior Architectural Woodwork			
:	1 Materials			
	General	Provide materials that comply with requirements of AWI's quality standard for each type of woodwork and quality grade specified, unless otherwise indicated		
	Wood Species and Cut for Transparent Finish (WD-2)	Bamboo Moso (Phyllostachys Pubescens); cut as indicated in Finish Legend.		
	Wood Products	Comply with the following:		
		<ol> <li>Recycled Content of Medium-Density Fiberboard and Particleboard: Provide products with an average recycled content so postconsumer recycled content plus one-half of preconsumer recycled content is not less than 20 percent.</li> </ol>		
		2. Hardboard: AHA A135.4.		
		<ol> <li>Medium-Density Fiberboard: ANSI A208.2, Grade MD, made with binder containing no urea formaldehyde.</li> </ol>		
		4. Particleboard: ANSI A208.1, Grade M-2-Exterior Glue.		
		<ol> <li>Particleboard: Straw-based particleboard complying with requirements in ANSI A208.1, Grade M-2, except for density.</li> </ol>		
		<ol> <li>Softwood Plywood: DOC PS 1, Medium Density Overlay.</li> </ol>		

# Appendix DDD-Product List-Wood-Interior Architectural Woodwork-1

	<ol> <li>Softwood Plywood: DOC PS 1, Medium Density Overlay.</li> </ol>
	<ol> <li>Veneer-Faced Panel Products (Hardwood Plywood): HPVA HP-1, made with adhesive containing no urea formaldehyde.</li> </ol>
High-Pressure Decorative Laminate (PL-1 through PL-6)	NEMA LD 3, grades as indicated or, if not indicated, as required by woodwork quality standard.
	<ol> <li>Manufacturer: Subject to compliance with requirements, provide high-pressure decorative laminates by one of the following:</li> </ol>
	a. Formica Corporation. b. Lamin-Art, Inc.
	c. Nevamar Company, LLC; Decorative Products Div.
	d. Panolam Industries International
	e. Westinghouse Electric Corp.; Specialty Products Div.
	f. Wilsonart International; Div. of Premark International, Inc.
Solid-Surfacing Material (SS-1):	Homogeneous solid sheets of filled plastic resin complying with ISSFA-2.
	<ol> <li>Manufacturers: Subject to compliance with requirements, provide products by one of the following:</li> </ol>

# Appendix EEE-Product List-Wood-Interior Architectural Woodwork-2

	a. Avonite, Inc.
	b. E. I. du Pont de Nemours and Company.
	c. Formica Corporation.
	d. LG Chemical, Ltd.
	<ul> <li>e. Meganite Inc.; a division of the Pyrochem Group.</li> </ul>
	f. Nevamar Company, LLC; Decorative Products Div.
	g. Samsung; Cheil Industries Inc.
	h. Swan Corporation (The).
	i. Transolid, Inc.
	j. Wilsonart International; Div. of Premark International, Inc.
	<ol><li>Type: Standard type or Veneer type made from material complying with requirements for</li></ol>
	Standard type, as indicated, unless Special Purpose type is indicated.
	<ol> <li>Colors and Patterns: As indicated by manufacturer's designations in Finish Legend.</li> </ol>
Recycled Glass Solid Surfacing (SS-2)	85 percent recycled glass with Portland cement, water and proprietary inert ingredients such as minerals, pigments and other non-VOC substances.
	<ol> <li>Basis-of-Design Product: Subject to compliance with requirements, provide " Vetrazzo Surfacing" by Vetrazzo or an</li> </ol>
	<ol> <li>Style and Color: As indicated in Room Finish Legend.</li> </ol>
	<ol> <li>Recycled Glass Content: 100 percent post- consumer.</li> </ol>

# Appendix FFF-Product List-Wood-Interior Architectural Woodwork-3

Resin Panels (RP-1 and RP-2)	Acrylic panels in thickness and dimensions as indicated on Drawings.
	1. Basis-of-Design Product: "Acrylic Lightblocks" by MB Wellington Studio, Inc.
	2. Color and Pattern: As indicated in Finish Legend on Drawings.
2 Fire-Retardant-Treated Materials	
General	<ul> <li>Where fire-retardant-treated materials are indicated, use materials complying with requirements in this Article that are acceptable to authorities having jurisdiction, and with firetest- response characteristics specified.</li> <li>1. Do not use treated materials that do not comply with requirements of referenced woodworking standard or that are warped, discolored exceptables of statements.</li> </ul>
	discolored, or otherwise defective. 2. Use fire-retardant-treatment formulations that do not bleed through or otherwise adversely affect finishes. Do not use colorants to distinguish treated materials from untreated materials.
	<ol> <li>Identify fire-retardant-treated materials with appropriate classification marking of UL, U.S.</li> </ol>
	Testing, Timber Products Inspection, or another testing and inspecting agency acceptable to authorities having jurisdiction.

# Appendix GGG-Product List-Wood-Interior Architectural Woodwork-4

Fire-Retardant- Treated Lumber and Plywood by Pressure Process	Comply with performance requirements of AWPA C20 (lumber) and AWPA C27 (plywood). Use the following treatment type:
	<ol> <li>Exterior Type: Organic-resin-based formulation thermally set in wood by kiln</li> </ol>
	2. Interior Type A: Low-hygroscopic formulation.
	<ol> <li>Mill lumber after treatment within limits set for wood removal that do not affect listed firetest-response characteristics, using a woodworking plant certified by testing and inspecting agency.</li> </ol>
	4. Mill lumber before treatment and implement special procedures during treatment and drying processes that prevent lumber from warping and developing discolorations from drying sticks or other causes, marring, and other defects affecting appearance of treated
	<ol><li>Kiln-dry materials before and after treatment to levels required for untreated materials.</li></ol>
	Panels complying with the following requirements, made from softwood particles and fire-retardant chemicals mixed together at time of panel manufacture to achieve flame- spread index of 25 or less and smoke-
Fire-Retardant Particleboard	developed index of 25 or less per ASTM E 84.

# Appendix HHH-Product List-Wood-Interior Architectural Woodwork-5

	<ol> <li>For panels 3/4 inch (19 mm) thick and less, comply with ANSI A208.1 for Grade M-2 except for the following minimum properties: modulus of rupture, 1600 psi (11 MPa); modulus of elasticity, 300,000 psi (2070 MPa); internal bond, 80 psi (550 kPa); and screw-holding capacity on face and edge, 250 and 225 lbf (1100 and 1000 N), respectively.</li> </ol>
	2. For panels 13/16 to 1-1/4 inches (20 to 32 mm) thick, comply with ANSI A208.1 for
	Grade M-1 except for the following minimum properties: modulus of rupture, 1300 psi (9 MPa); modulus of elasticity, 250,000 psi (1720 MPa); linear expansion, 0.50 percent; and screw-holding capacity on face and edge, 250 and 175 lbf (1100 and 780 N), respectively.
	<ol> <li>Product: Subject to compliance with requirements, provide "Duraflake FR" by Weyerhaeuser.</li> </ol>
3 Cabinet Hardware and Accessories	
Butt Hinges	2-3/4-inch (70-mm), 5-knuckle steel hinges made from 0.095-inch- (2.4-mm-) thick metal, and as follows:
	<ol> <li>Semiconcealed Hinges for Flush Doors: BHMA A156.9, B01361.</li> </ol>
	2. Semiconcealed Hinges for Overlay Doors: BHMA A156.9, B01521.

	a. Basis-of-Design Product: "No. 1592-4 Interleaf
	Casework Hinge" by Stanley
	Hardware, or approved equal.
	Back mounted, solid brass, 4 inches (100 mm)
Wire Pulls	long, 5/16 inch (8 mm) in diameter
	1. Available Products:
	a. No. 4484 by Stanley Hardware.
	b. No. MC-4024 by Epco Hardware.
	c. No. 6208 by National Lock and Cabinet
	Hardware.
	Magnetic catches, BHMA A156.9, B03141, Grade
	1, with clear anodized aluminum case and
	impregnated floating rubber magnet, zinc
	plated strike, slotted screw holes in case and
Catches	off-center hole in strike.
	1. Basis-of-Design Product: "No. SP41" or "No.
	SP45" by Stanley Hardware.
Adjustable Shelf	End-Mounted Cabinet Shelving: BHMA A156.9.
Standards and	B04071; with shelf rests, B04081
Supports	004071, With Sherriests, 004001
	a. Basis-of-Design Product: "No. 255-256" by
	Knape and Vogt Manufacturing Co.
	<ol><li>Back-Mounted Wall Shelving - Heavy Duty:</li></ol>
	BHMA A156.9, B04102; with shelf brackets,
	B04112.
	a. Basis-of-Design Product: "No. 87-187" with "
	No. 104-103 Series Back and Front Shelf Rests"
	at each bracket by Knape and Vogt
Shelf Rests	BHMA A156.9, B04013; metal

# Appendix JJJ-Product List-Wood-Interior Architectural Woodwork-7

Counter Support Brackets	6063 T6 "T" shaped extruded aluminum bracket with MIG welding across 45-degree miters and back.
	<ol> <li>Load Capacity: 450 pounds per bracket minimum.</li> </ol>
	<ol><li>Finish: Custom powder coat finish as selected by Architect from manufacturer's full</li></ol>
	<ol> <li>Basis-of-Design Product: "Rakks Counter Support Bracket" by the Rangine Corporation.</li> </ol>
Drawer Slides	BHMA A156.9, B05091.
	<ol> <li>Standard Duty (Grade 1, Grade 2, and Grade</li> <li>Side mounted; full-extension type;</li> <li>zincplated steel with polymer rollers.</li> </ol>
	<ul> <li>a. Drawers 6-inches (152mm) or less in depth and up to 16-inches (406mm) in width:</li> </ul>
	100 lb./pr. (45kg) load rating, telescoping, self- closing movement
	<ol> <li>Basis-of-Design Product: "Model 3832SC" by Accuride International.</li> </ol>
	<ul> <li>b. Drawers 6-inches (152 mm) or less in depth and up to 24-inches (610 mm) in width: 100</li> <li>lb./pr. (45kg) load rating, progressive movement</li> </ul>
	<ol> <li>Basis-of-Design Product: "Model 7432" by Accuride International.</li> </ol>
	<ol> <li>Heavy Duty (Grade 1HD-100 and Grade 1HD- 200): Side mounted; full-extension type; zinc- plated steel ball-bearing slides.</li> </ol>

## Appendix KKK-Product List-Wood-Interior Architectural Woodwork-8

	<ul> <li>a. Drawers over 6-inches (152mm) in depth and up to 42-inches (1067mm) in width: 2001b./pr.</li> <li>(90 kg) load rating, sequential movement</li> </ul>
	<ol> <li>Basis-of-Design Product: "Model 3640" by Accuride International.</li> </ol>
	<ol> <li>Box Drawer Slides: Grade 1HD-100; for drawers not more than 6 inches 150 mm high and 24 inches 600 mm wide.</li> </ol>
	<ol> <li>File Drawer Slides: Grade 1HD-100; for drawers more than 6 inches 150 mm high or 24 inches 600 mm wide.</li> </ol>
	<ol> <li>Keyboard Slides: Grade 1; for computer keyboard shelves.</li> </ol>
Exposed Hardware Finishes	For exposed hardware, provide finish that complies with
	BHMA A156.18 for BHMA finish number
	<ol> <li>Satin Chromium Plated: BHMA 626 for brass or bronze base; BHMA 652 for steel base.</li> </ol>
	For concealed hardware, provide manufacturer's standard finish that complies with product class requirements in BHMA
	A156.9, unless otherwise indicated

## Appendix LLL-Product List-Wood-Interior Architectural Woodwork-9

4	Miscellaneous Materials	
	Anchors	Select material, type, size, and finish required for each substrate for secure anchorage. Provide nonferrous-metal or hot-dip galvanized anchors and inserts on inside face of exterior walls and elsewhere as required for corrosion resistance. Provide toothed-steel or lead expansion sleeves for drilled-in-place anchors
	Adhesives, General	Do not use adhesives that contain urea formaldehyde.
	VOC Limits for Installation Adhesives and Glues	Use installation adhesives that comply with the following limits for VOC content when calculated according to 40 CFR 59, Subpart D
		Method 24): 1. Wood Glues: 30 g/L.
		2. Contact Adhesive: 250 g/L.
	Adhesive for Bonding Plastic Laminate	Unpigmented contact cement .
		1. Adhesive for Bonding Edges: Hot-melt adhesive or adhesive specified above for faces
5	Fabrication, General	
6	Wood Cabinets for Transparent Finiah	
	Grade	Custom
	AWI Type of Cabinet Construction	Flush overlay, unless otherwise indicated on Drawings.
	Wood Species and Cut for Exposed	As indicated in Finish Legend.

## Appendix MMM-Product List-Wood-Interior Architectural Woodwork-10

	1. Grain Direction: Vertically for drawer fronts,
	doors, and fixed panels, unless otherwise
	indicated on Drawings.
	2. Matching of Veneer Leaves: Book match.
	3. Vertical Matching of Veneer Leaves: End
Semiexposed Surfaces	Provide surface materials indicated below:
	1. Surfaces Other Than Drawer Bodies: Same
	species and cut indicated for exposed surfaces
	2. Drawer Sides and Backs: Solid-hardwood
	lumber.
	3. Drawer Bottoms: Hardwood plywood
7 Plastic-Laminate Cabinets	
Grade	Custom
	Flush overlay, unless otherwise indicated on
AWI Type of Cabinet Construction	Drawings .
Laminate Cladding	High-pressure decorative laminate complying
for Exposed Surfaces	with the following requirements:
	1. Horizontal Surfaces Other Than Tops: Grade
	HGS.
	<ol><li>Postformed Surfaces: Grade HGP.</li></ol>
	<ol><li>Vertical Surfaces: Grade HGS.</li></ol>
	4. Edges: Grade HGS .
	Surfaces Other Than Drawer Bodies: High-
Materials for Semiexposed Surfaces	pressure decorative laminate, Grade VGS .
	a. Edges of Plastic-Laminate Shelves: PVC tape,
	0.018-inch (0.460-mm) minimum thickness,
	matching laminate in color, pattern, and finish

### Appendix NNN-Product List-Wood-Interior Architectural Woodwork-11

	b. For semiexposed backs of panels with
	exposed plastic-laminate surfaces, provide
	surface of high-pressure decorative laminate,
	2. Drawer Sides and Backs: Solid-hardwood
	lumber.
	3. Drawer Bottoms: Hardwood plywood.
Concealed Backs of	
Panels with Exposed Plastic Laminate	High-pressure decorative laminate, Grade BKL.
Surfaces	
	Colors, Patterns, and Finishes: Provide
	materials and products that result in colors
	and textures of exposed laminate surfaces
	complying with the following requirements:
	As indicated by laminate manufacturer's
	designations.
8 Wood Countertops	
Grade	Custom
	Solid wood for transparent finish, edge glued,
	with crown direction reversed in adjacent
	boards, to produce widths indicated. Select
	boards for similarity of color and grain and
	arrange boards for optimum match between
Type of Top	adjacent boards. Species and cut as follows:
	1. Wood Species and Cut: As indicated in Finish
	Legend or on Drawings.

### Appendix OOO-Product List-Wood-Interior Architectural Woodwork-12

9	Solid-Surfacing-Mate	rial Countertops					
	Grade		Custom				
	Solid-Surfacing-Mate	rial Thickness	<ul> <li>3/4 inch (19 mm), unless otherwise indicated on Drawings.</li> <li>Provide materials and products that result in colors of solid surfacing material complying with the following requirements:</li> </ul>				
	Colors, Patterns, and	Finishes					
			<ol> <li>As indicated by manufacturer's designations in Finish Legend.</li> </ol>				
	Fabricate Tops		Fabricate tops in one piece, unless otherwise indicated. Comply with solid-surfacing-materia manufacturer's written recommendations for adhesives, sealers, fabrication, and finishing.				
			<ol> <li>Fabricate tops with shop-applied edges of materials and configuration indicated.</li> </ol>				
	Sink Bowls		<ol> <li>Fabricate tops with shop-applied</li> <li>Install integral sink bowls in countertops in</li> </ol>				
	Holes in Countertops		Drill holes in countertops for plumbing fittings and soap dispensers in shop				
10	Shop Finishing						
	Grade		Provide finishes of same grades as items to be finished.				
	General		Finish architectural woodwork at fabrication shop as specified in this Section. Defer only final touchup, cleaning, and polishing until after installation.				

### Appendix PPP-Product List-Wood-Interior Architectural Woodwork-13

Shop Priming	Shop apply the prime coat including back priming, if any, for transparent-finished items specified to be field finished. Refer to Division 09 painting Sections for material and application requirements.
Preparation for Finishing	Comply with referenced quality standard for sanding, filling countersunk fasteners, sealing concealed surfaces, and similar preparations for finishing architectural woodwork, as applicable to each unit of work.
	<ol> <li>Back priming: Apply one coat of sealer or primer, compatible with finish coats, to concealed surfaces of woodwork. Apply two coats to back of paneling and to end-grain surfaces. Concealed surfaces of plastic- laminate-clad woodwork do not require back priming when surfaced with plastic laminate, backing paper, or thermoset decorative panels</li> </ol>
Transparent Finish	1. Grade: Custom.     2. AWI Finish System: Catalyzed lacquer.     3. AWI Finish System: Conversion varnish.     4. Staining: Match approved sample for color.
	<ul> <li>4. Starring, Match approved sample for color.</li> <li>5. Wash Coat for Stained Finish: Apply wash- coat sealer to woodwork made from closedgrain wood before staining and</li> <li>6. Open Finish for Open-Grain Woods: Do not</li> </ul>
	apply filler to open-grain woods.

### Appendix QQQ-Product List-Wood-Interior Architectural Woodwork-14

	<ol> <li>Filled Finish for Open-Grain Woods: After staining (if any), apply paste wood filler to open-grain woods and wipe off excess. Tint filler to match stained wood.</li> </ol>				
	<ul> <li>Apply wash-coat sealer after staining and before filling.</li> </ul>				
	8. Sheen: Satin, 31-45 gloss units measured on 60-degree gloss meter per ASTM D 523.				
11 Lighting for Architectural Woodwork					
Fluorescent Under- Shelf / Under- Cabinet Lighting	<ol> <li>Products: Subject to compliance with requirements, provide one of the following products:</li> </ol>				
Cabinet Lighting	a. "Little Inch SFHP Series" by Alkco.				
	b. "Spectra SF Series" by Healthcare Lighting.				
	c. "UCSL Series" by Kenall.				
	d. "TSF Series" by Lightolier.				
	e. "1SF Series" by Williams.				
	2. Description				
	<ul> <li>a. Size: Not greater than 1-1/8-inch by 5-inches</li> <li>(28 by 127 mm) in cross section; provide length required for applications indicated on</li> </ul>				
	<ul> <li>b. Lamping: T5 lamps of length and wattage required.</li> </ul>				
	c. Housing: Cold rolled steel, formed to specified size and shape, solid metal front, concealed knockouts.				

### Appendix RRR-Product List-Wood-Interior Architectural Woodwork-15

d. Finish: White polyester powder coat.
e. Lens: Clear lay-in prismatic acrylic.
f. Ballast: Electronic T5.
3. Accessories
a. Integral ON/OFF rocker style switch.
b. 6-foot long, 3-wire cord and plug, white.
c. Integral 3-wire single receptacle.
<ol> <li>Provide individual single unit luminaires or multiple ganged luminaires as required to provide a continuous, uniformly lighted element within the woodwork.</li> </ol>
<ul> <li>a. Short woodwork dimensions corresponding to a standard lamp length dimension (nominal 2 foot, 3 foot, or 4 foot) provided with single luminaires of applicable length.</li> </ul>
b. Woodwork dimensions not corresponding to standard lamp length dimension provided with multiple luminaires, installed end-to-end along entire length of lighted woodwork application. Provide fewer luminaires of longer lamp length rather than more luminaires of

## Appendix SSS-Product List-Wood-Interior Architectural Woodwork-16

Section 06	4200	Wood Paneling	
1	Materials		
	Materials		Provide materials that comply with
			requirements of AWI's guality standard for
	General		quality grade specified, unless otherwise
	Wood Products		Comply with the following:
			1. Medium-Density Fiberboard: ANSI A208.2,
			Grade MD, made with binder containing no
			urea formaldehyde.
			2. Particleboard: ANSI A208.1, Grade M-2-Exterior
			3. Bamboo: Moso (Phyllostachys Pubescens).
			4. Softwood Plywood: DOC PS 1. Medium Density
			Overlay.
			Do not use adhesives that contain urea
	Adhesives		formaldehyde.
	VOC Limits for		Use installation adhesives that comply with
	installation		the following limits for VOC content when
	Adhesives and Glues		calculated according to 40 CFR 59, Subpart D
			Method 24):
			1. Wood Glues: 30 g/L.
			2. Panel Adhesives: 50 g/L.
			3. Contact Adhesive: 80 g/L.
			4. Special Purpose Contact Adhesive (contact
			adhesive that is used to bond melamine
			covered board, metal, unsupported vinyl,
			Teflon, ultra-high molecular weight
			polyethylene, rubber or wood veneer 1/16 inch
			or less in thickness to any surface): 250 g/L.

## Appendix TTT-Product List-Wood-Wood Paneling -1

2 Fire-Retardant-Treated Materials	Where Constants to the destruction is the sec
	Where fire-retardant-treated materials are
	indicated, use materials that are acceptable to
	authorities having jurisdiction and that comply
	with requirements in this Article and with fire-
General	test-response characteristics specified.
	<ol> <li>Do not use treated materials that do not</li> </ol>
	comply with requirements of referenced
	woodworking standard or that are warped,
	discolored, or otherwise defective.
	2. Use fire-retardant-treatment formulations
	that do not bleed through or otherwise
	adversely affect finishes. Do not use colorants
	to distinguish treated materials from untreated
	materials.
	3. Identify fire-retardant-treated materials with
	appropriate classification marking of UL, U.S.
	Testing, Timber Products Inspection, or another
	testing and inspecting agency acceptable to
	authorities having jurisdiction.
	Panels complying with the following
	requirements, made from softwood particles
	and fire-retardant chemicals mixed together at
	time of panel manufacture to achieve flame-
	spread index of 25 or less and smoke-
Fire-Retardant Particleboard	developed index of 25 or less per ASTM E84

## Appendix UUU-Product List-Wood-Wood Paneling -2

## Appendix VVV-Product List-Wood-Wood Paneling -3

	<ol> <li>For panels 3/4 inch (19 mm) thick and less, comply with ANSI A208.1 for Grade M-2 except for the following minimum properties: modulus of rupture, 1600 psi (11 MPa); modulus of elasticity, 300,000 psi (2070 MPa); internal bond, 80 psi (550 kPa); and screw-holding capacity on face and edge, 250 and 225 lbf (1110 and 1000 N), respectively.</li> </ol>
	<ol> <li>For panels 13/16 to 1-1/4 inches (20 to 32 mm) thick, comply with ANSI A208.1 for Grade</li> </ol>
	M-1 except for the following minimum properties: modulus of rupture, 1300 psi (9 MPa); modulus of elasticity, 250,000 psi (1720 MPa); linear expansion, 0.50 percent; and screw-holding capacity on face and edge, 250 and 175 lbf (1110 and 780 N), respectively. 3. Product: Subject to compliance with
	requirements, provide "Duraflake FR" by Weyerhaeuser.
Fire-Retardant Fiberboard	Medium-density fiberboard panels complying with ANSI A208.2, made from softwood fibers, synthetic resins, and fire-retardant chemicals mixed together at time of panel manufacture to achieve flame-spread index of 25 or less and smoke-developed index of 200 or less per ASTM E 84.
	1. Product: Subject to compliance with requirements, provide "Medite FR" by
	Ltd.; Medite Div.

3 Installation Materials	
Anchors	Select material, type, size, and finish required for each substrate for secure anchorage. Provide nonferrous-metal or hot-dip galvanized anchors and inserts on inside face of exterior walls and elsewhere as required for corrosion resistance. Provide toothed-steel or lead expansion sleeves for drilled-in-place anchors.
4 Fabrication, General	
Paneling Grade	Provide Custom grade paneling complying with referenced quality standard.
	Complete fabrication, including assembly and finishing, to maximum extent possible, before shipment to Project site. Disassemble components only as necessary for shipment and installation. Where necessary for fitting at site, provide ample allowance for scribing, trimming, and fitting.
	Shop cut openings, to maximum extent possible, to receive hardware, appliances, plumbing fixtures, electrical work, and similar items. Locate openings accurately and use templates or roughing-in diagrams to produce accurately sized and shaped openings. Sand edges of cutouts to remove splinters and burrs

## Appendix WWW-Product List-Wood-Wood Paneling -4

Flush Wood Paneling for Transparent 5 Finish (WD-3)	
Grade	Custom
Wood Species and Cut	Bamboo
Panel Construction	Edge grain, 5/8 inch solid plank flooring (standard size 5/8-inch by 3 3/4-inch by 76-1/4- inch), prefinished, urea formaldehyde-free.
Basis-of-Design	"Plyboo Bamboo Flooring, Amber Edge Grain," by Smith & Fong Company.
Matching within Panel Face	Running match
Panel-Matching Method	Premanufactured sets used full width within each separate area.
	Provide paneling of thickness shown or, if not shown, 3/4-inch (19-mm) minimum thickness.
	Assemble by gluing and concealed fastening.

## Appendix XXX-Product List-Wood-Wood Paneling -5

## Appendix YYY-Product List-Roofing-EPDM Roofing-1

Roofing											
Section	07-5323	Ethylene-Pr	opylene-Die	ne-Monomer	r EPDM Roof	ing					
PART 2 - P	RODUCTS										
2.1 EPDM	MEMBRANE	ROOFING									
	A. EPDM:	ASTM D 4637,	Type I, nor	-reinforced	, uniform, f	lexible EPD	M sheet.		EPDM Memb	rane, 60mils	, white on black
		1. Manufa	cturers: Sub	ject to comp	pliance with	n requireme	ents, provid	e products			Roof Envelope
		by one of	the followi	ng:							
			a. Carlisle	SynTec Inco	prporated.G	eoEPDM Po	nd Liner				
			b. Firestor	e Building	Products. Ed	coWhite EPI	DM				
			c. Johns M	anville.JM N	Vonreinford	ed EPDM					
		2. Thicknes	ss: 60 mils (	1.5 mm), no	minal.						
		3. Exposed	Face Color	White on b	olack.						
2.2 AUXILI	ARY MEMB	ANE ROOFIN	G MATERIAL	.S							
	A. Genera	al: Auxiliary n	nembrane r	oofing mate	erials recon	nmended b	y roofing sy	stem manuf	acturer		
	for intend	ded use and	compatible	with memb	orane roofir	ng.					
		1. Liquid-t	ype auxiliar	y materials	shall comp	oly with VO	limits of a	uthorities h	aving jurisdict	ion.	
		2. Adhesiv	es and seal	ants that a	re not on th	e exterior s	ide of wea	ther barrier	shall comply		

### Appendix ZZZ-Product List-Roofing-EPDM Roofing-2

	a. Plastic Foam Adhesives: 50 g/L.	
	b. Gypsum Board and Panel Adhesives: 50 g/L.	
	c. Multipurpose Construction Adhesives: 70 g/L.	
	d. Fiberglass Adhesives: 80 g/L.	
	e. Contact Adhesive: 80 g/L.	
	f. Single-Ply Roof Membrane Sealants: 450 g/L.	
	g. Nonmembrane Roof Sealants: 300 g/L.	
	h. Sealant Primers for Nonporous Substrates: 250 g/L.	
	i. Sealant Primers for Porous Substrates: 775 g/L.	
	j. Other Adhesives and Sealants: 250 g/L.	
B. Sheet Flashing: 60	D-mil- (1.5-mm-) thick EPDM, partially cured or cured, according to application.	
C. Protection Sheet:	Epichlorohydrin or neoprene non-reinforced flexible sheet, 55- to 60-mil-	
(1.4- to 1.5-mm-) thic	k, recommended by EPDM manufacturer for resistance to hydrocarbons,	
non-aromatic solver	nts, grease, and oil.	
D. Bonding Adhesive	e: Manufacturer's standard, water based or solvent based materials as	
recommended for pa	articular use	
E. Seaming Material	: Manufacturer's standard, synthetic-rubber polymer primer and 3-inch-	
(75-mm-) wide minin	mum, butyl splice tape with release film.	
F. Lap Sealant: Man	ufacturer's standard, single-component sealant, colored to match membrane	
roofing.		
G. Water Cutoff Mas	tic: Manufacturer's standard butyl mastic sealant.	
H. Metal Terminatio	n Bars: Manufacturer's standard, predrilled stainless-steel or aluminum bars,	
approximately 1 by 1	l/8 inch (25 by 3 mm) thick; with anchors.	
I. Miscellaneous Acc	cessories: Provide pourable sealers, preformed cone and vent sheet	
flashings, preforme	d inside and outside corner sheet flashings, reinforced EPDM securement	
strips, T-joint covers	, in-seam sealants, termination reglets, cover strips, and other accessories.	
J. Night Seal: Manuf	acturer's standard products compatible with membrane materials.	
K. Solvent Cleaners:	Liquid cleaner(s) to be used to remove contaminants from membrane seam	
and flashing areas	prior to application of splice tape or adhesive.	

## Appendix AAAA-Product List-Roofing-EPDM Roofing-3

2.3 SUBSTRATE BOARD	)S								
A. Substra	te Board: ASTM C 117	7/C 1177M, gl	ass-mat, wat	ter-resistan	t gypsum su	ibstrate,	Gypsum Bo	oard, X, 5/8 inch	
Type X, 5/	8 inch (16 mm) thick.								
	1. Products: Subject	to compliand	e with requi	irements, pr	ovide the fo	ollowing or an			
	acceptable equiva	ent product:							
	a. Geor	gia-Pacific Co	rporation; "D	ens Deck."					
B. Fasten	ers: Factory-coated st	eel fasteners	and metal o	or plastic pl	ates comply	ying with			
corrosion	-resistance provisior	is in FM Appro	ovals 4470, d	esigned for	fastening s	ubstrate panel to			
roof deck.									
2.4 VAPOR RETARDER									
A. Lamina	ted Sheet: Kraft pape	er, two layers,	laminated v	with asphal	t and edge		Polypropylene Scrim Kraft-PSK		
woven fib	erglass yarn with ma	ximum perme	eance rating	of			PSK Vapou	r Barrier	
0.50 perm	(29 ng/Pa x s x sq. m	and with ma	nufacturer's	standard a	dhesive.				
2.5 ROOF INSULATION									
A. Genera	I: Preformed roof ins	ulation board	ds manufactu	ured or appr	oved by EPD	M membrane			
roofing m	anufacturer, selecte	d from manufa	acturer's sta	ndard sizes	suitable fo	r application, of			
thickness	es indicated and tha	t produce FM	Approvals-a	pproved roc	ofinsulation	n		FM Approvals	
B. Extrude	d-Polystyrene Board	Insulation: A	STM C 578, Ty	pe IV, 1.6-Ib	/cu. ft. (26-l	(g/cu. m)		Insulation	XPS
minimum	density, square edg	ad						thickness unknown assumed to be 2 inches(51mm) to provide R 10	

C. Polyisocyanurate Board Insulatio	n: ASTM C 1289, Type II, Cla	ss 1, Grade 2, felt o	r glass-fiber	Insulation
mat facer on both major surfaces.				thickness unknown assumed to 2 inches to provide R 12
	th a minimum compressive	strength of 20 psi	and minimum density	
of 1.5 pcf.				
D. Tapered Insulation: Provide facto	ory-tapered insulation boa	rds fabricated to sl	ope of 1/4 inch	
per 12 inches (1:48) unless otherwis	se indicated.			
1. Thickness: As require	d to obtain an overall aver	age "R" value speci	fied under the	
Performance Requireme	nt paragraph.			
2. Factory pre-cut boards	not to exceed 4-inches by	4-inches with top s	surface cut to provide	
a continuous slope indi	cated on Drawings.			
3. Tapered insulation ex	ceeding 4 inches shall be	in two layers, to in	clude starter and filler	
	ure staggering of all vertic			
	tory cut, consisting of two	diagonally cut abu	tting blocks with	
matching edges and thi				
E. Provide preformed saddles, crick		nd other insulation	shapes where	
indicated for sloping to drain. Fabr	icate to slopes indicated.			

## Appendix BBBB-Product List-Roofing-EPDM Roofing-4

2.6 INSULATIO	ON ACCESS	ORIES								
A	. General:	Furnish ro	of insulation	on accessori	es recomm	ended by in	sulation ma	anufacturer	for	
ir	ntended u	se and cor	npatibility	vith membra	ane roofing					
В	. Fastener	s: Factory-	coated stee	l fasteners	and metal o	or plastic pl	ates comply	ing with		
C	orrosion-r	esistance	provisions i	n FM Appro	vals 4470, de	esigned for	fastening r	oof insulati	ion	
a	nd cover b	oards to s	ubstrate, ar	nd acceptab	le to roofing	g system ma	nufacturer.			
C.	Cover Bo	ard: ASTM (	C 1177/C 117	7M, glass-m	at, water-re	esistant gyp	sum substra	ate, 5/8 incl	h	Gypsum Boar
()	16 mm) thi	ck, factory	primed.							
		1. Products	s: Subject to	compliance	e with requi	rements, pr	ovide the fo	ollowing or	an	
		acceptabl	e equivalen	t product:						
			a. Georgia	-Pacific Corp	poration; "D	ens Deck."				
2.7 WALKWAY	rs									
A	. Flexible	Walkways	: Factory-for	med, nonpo	rous, heavy	-duty, solid	rubber, slip	p-resisting,		
S	urface-tex	tured walk	way pads, a	approximate	ely 3/16 inch	(5 mm) thic	k, and acce	ptable to		
m	nembrane	roofing sy	stem manuf	acturer.						

Section	07-5429	Polyvinyl-	Chloride PVC Roofing								
PART 2 - F	PRODUCTS										
2.1 PVC N	IEMBRANE R	OOFING									
	A. PVC Sh	eet: ASTM D	4434, Type II, Grade I,	glass fiber re	einforced, fe	It backed.				PVC Membrane,	48 mils
		1. Product	s: Subject to complian	- ce with requ	irements, pr	ovide the fo	llowing:			Roof Envelope	
			a. Sarnafil Inc.; "Sarr	afil G410."							
		2. Thickne	ess: 48 mils (1.2 mm), n	ninimum.							
		3. Expose	d Face Color: As select	ed by Archite	ect from man	ufacturer's	available	selection.			
2.2 AUXIL	IARY MEMBR	ANE ROOFI	NG MATERIALS								
	A. Genera	al: Auxiliary	membrane roofing ma	terials recon	nmended by	roofing sys	tem manu	ifacturer			
	for intend	ded use, and	d compatible with mer	nbrane roofi	ng.						
		1. Liquid-	type auxiliary material	s shall comp	oly with VOC	limits of au	thorities	having jurisd	iction.		
		2. Adhesi	ves and sealants that	are not on th	e exterior s	de of weat	her barrie	r shall compl	y		
		with the f	ollowing limits for VO	C content wh	en calculate	ed according	to 40 CFR	59, Subpart I	O (EPA Meth	nod 24):	
			a. Plastic Foam Adhe	esives: 50 g/L							
			b. Gypsum Board and	d Panel Adhe	esives: 50 g/l						
			c. Multipurpose Con	struction Adh	nesives: 70 g	/L.					
			d. Fiberglass Adhesi	ves: 80 g/L.							
			e. Contact Adhesive:	80 g/L.							
			f. Other Adhesives: 2	50 g/L.							
			g. PVC Welding Comp	ounds: 510 g	g/L.						
			h. Adhesive Primer f	or Plastic: 65	0 g/L						
			i. Single-Ply Roof Me	mbrane Sea	lants: 450 g/	L.					
			j. Nonmembrane Roo	of Sealants:	300 g/L.						
			k. Sealant Primers fo	r Nonporous	Substrates	250 g/L.					

## Appendix CCCC-Product List-Roofing-PVC Roofing-1

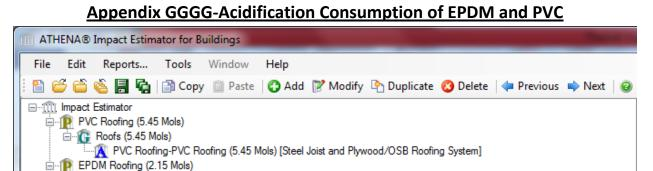
### Appendix DDDD-Product List-Roofing-PVC Roofing-2

-	
B. Sheet F	Flashing: Manufacturer's standard sheet flashing of same material, type, reinforcement,
thickness	s, and color as PVC sheet membrane.
C. Bondin	g Adhesive: Manufacturer's standard, water based or solvent based.
D. Slip Sh	eet: Manufacturer's standard, of thickness required for application.
E. Metal C	Components: 0.020-inch thick PVC membrane laminated to 25 gauge galvanized sheet
metal; "Sa	arnaclad" by Sarnafil.
F. Non-As	phaltic Polyester Felt: Use as asphalt barrier and leveling layer.
	1. Products: Subject to compliance with requirements, provide one of the following:
	a. Saranfil; "Sarnafelt."
G. Solvent	t cleaner: For removal of adhesives or other contaminants from exposed membrane
	1. Products: Subject to compliance with requirements, provide one of the following:
	a. Saranfil; "Sarnasolv."
H. Metal 1	Termination Bars: Manufacturer's standard, predrilled stainless-steel or aluminum bars,
approxim	ately 1 by 1/8 inch (25 by 3 mm) thick; with anchors.
	1. Products: Subject to compliance with requirements, provide one of the following:
	a. Saranfil; "Sarnabar."
I. Metal B	Battens: Manufacturer's standard, aluminum-zinc-alloy-coated or zinc-coated steel
sheet, ap	proximately 1 inch wide by 0.05 inch (25 mm wide by 1.3 mm) thick, prepunched.
	1. Products: Subject to compliance with requirements, provide one of the following:
	a. Saranfil; "Sarnastop."
J. Fastene	ers: Factory-coated steel fasteners and metal or plastic plates complying with
corrosion	-resistance provisions in FM Approvals 4470, designed for fastening membrane to
substrate	e, and acceptable to membrane roofing system manufacturer.
K. Expansi	ion Joints: Prefabricated expansion joint made with Sarnafil S327 polyester-reinforced
membran	e, neoprene foam and galvanized metal flanges and welding flaps.
	1. Products: Subject to compliance with requirements, provide one of the following:
	a. Saranfil; "Sarnaflash."
L. Miscell	aneous Accessories: Provide pourable sealers, preformed cone and vent sheet
flashings	, preformed inside and outside corner sheet flashings, T-joint covers, lap sealants,
terminati	on reglets, and other accessories.

N. Nigh	t Seal: Compatible with membrane materials as recommended by Sarnafil.	
2.3 SUBSTRATE BOA	RDS	
A. Subs	trate Board: ASTM C 1177/C 1177M, glass-mat, water-resistant gypsum substrate,	Gypsum Board, X, 5/8 inch
Type X,	5/8 inch (16 mm) thick.	
	1. Products: Subject to compliance with requirements, provide the following or an	
	acceptable equivalent product:	
	a. Georgia-Pacific Corporation; "Dens Deck."	
B. Faste	eners: Factory-coated steel fasteners and metal or plastic plates complying with	
corrosio	on-resistance provisions in FM Approvals 4470, designed for fastening substrate board	
to roof	deck.	
2.4 VAPOR RETARDE	R	
A. Lami	nated Sheet: Kraft paper, two layers, laminated with asphalt and edge	Polypropylene Scrim Kraft-PS
reinfor	ced with woven fiberglass yarn with maximum permeance rating of	PSK Vapour Barrier
0.50 pe	rm (29 ng/Pa x s x sq. m) and with manufacturer's standard adhesive.	
2.5 ROOF INSULATIO	DN	
A. Gene	ral: Preformed roof insulation boards manufactured or approved by PVC membrane	
roofing	manufacturer, selected from manufacturer's standard sizes suitable for application, of	
thickne	sses indicated and that produce FM Approvals-approved roof insulation.	
B. Polyi	socyanurate Board Insulation: ASTM C 1289, Type II, Class 1, Grade 2,	Insulation
felt or g	lass-fiber mat facer on both major surfaces.	R-20.4 with 83mm thickness.
	1. Products: Subject to compliance with requirements, provide one of the following:	
	a. Saranfil; "Sarnatherm."	
C. Provid	de preformed saddles, crickets, tapered edge strips, and other insulation shapes where	
indicate	ed for sloping to drain. Fabricate to slopes indicated.	

Appendix FFFF-Product List-Roofing-PVC Roofing-	4
---	---

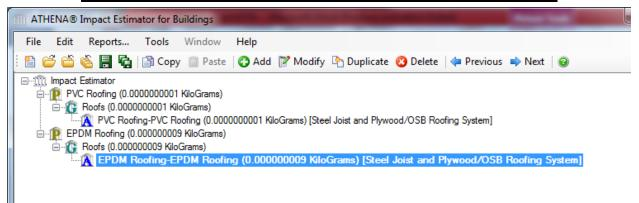
2.0 11/50	LATION ACCESSOR					-	
	A. General: F	rnish roof insulation	n accessories reco	mmended by ins	ulation manufa	cturer for	
	intended use	and compatibility w	ith membrane roo	fing.			
	B. Fasteners:	Factory-coated steel	fasteners and me	tal or plastic pla	ites complying v	vith	
	corrosion-res	istance provisions in	FM Approvals 447	70, designed for i	astening roof ir	nsulation	
	and cover bo	ards to substrate, and	d acceptable to ro	ofing system ma	nufacturer.		
	C. Full-Spread	Applied Insulation	Adhesive: Insulati	ion manufacture	r's recommende	d	
	spray-applie	l, low-rise, two-comp	onent urethane a	dhesive formula	ted to attach roo	of insulation	
	to substrate	or to another insulati	ion layer.				
	D. Cover Boar	d: ASTM C 1177/C 1177	/M, glass-mat, wat	ter-resistant gyp	sum substrate, 5	5/8 inch	Gypsum Board
	(16 mm) thick	, factory primed.					
	1.	Products: Subject to	compliance with re	equirements, pro	vide the follow	ing:	
		a. Georgia-	Pacific Corporation	n: "Dens Deck."			
2.7 WALK	WAYS						
	A. Flexible W	alkways: Factory-forn	ned, nonporous, h	eavy-duty, slip-re	esisting, surface	-textured	
	walkway pad	s or rolls, approxima	tely 3/16 inch (5 m	m) thick, and ac	eptable to mem	ibrane	
	roofing syste	n manufacturer.					



#### Appendix HHHH-Ozone Depletion Potential of EPDM and PVC

Republic Content of the second section of the second section (Content of the second section of the sec

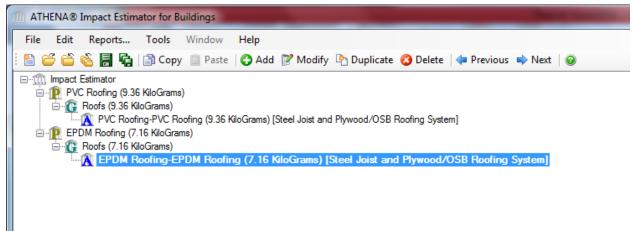
E-Roofs (2.15 Mols)



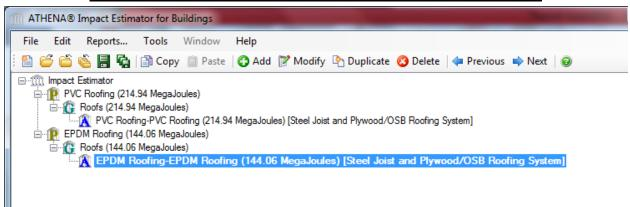
#### **Appendix IIII-Eutrophication Potential of EPDM and PVC**



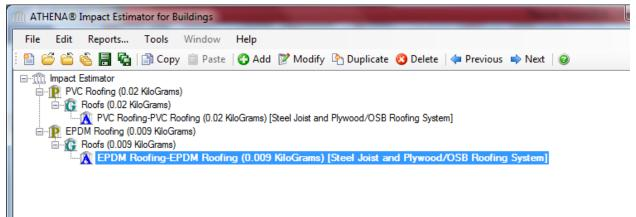
#### Appendix JJJJ-Global Warming Potential of EPDM and PVC



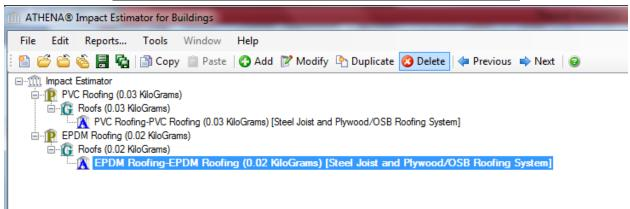
#### **Appendix KKKK-Fossil Fuel Consumption of EPDM and PVC**



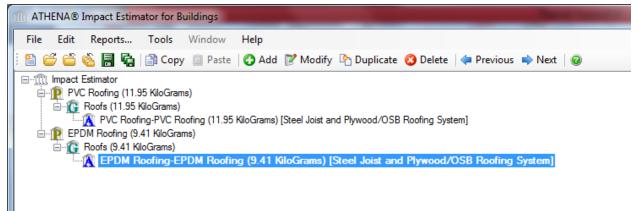
#### Appendix LLLL-Human Health Respiratory Effects Potential of EPDM and PVC

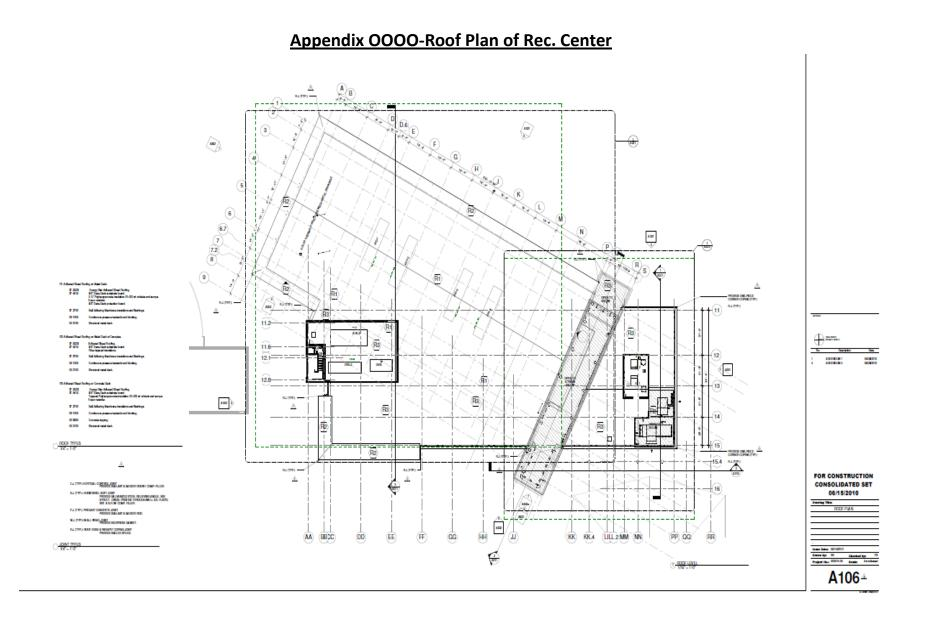


#### **Appendix MMMM-Smog Potential of EPDM and PVC**

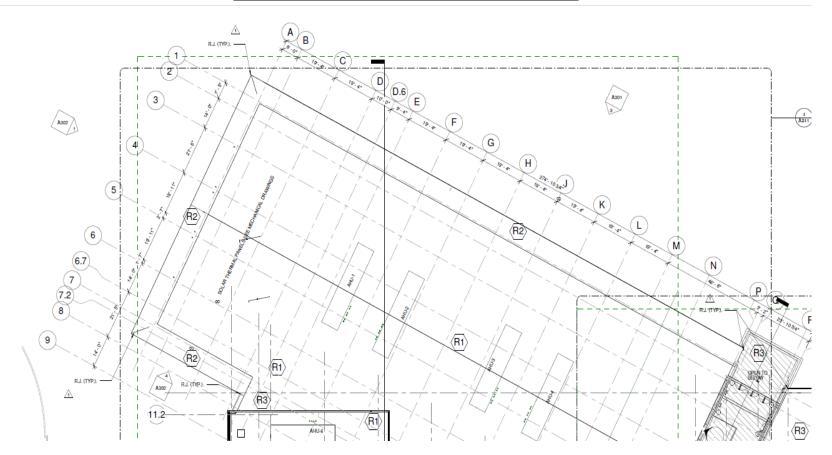


#### Appendix NNNN-Weighted Resources of EPDM and PVC









# Appendix QQQQ-Energy Savings of EPDM and PVC

Roof dimensions:	107	x									
	248	# ft. (numbers only	0								
Insulation thickness:	3.3" ISO (20-R value)										
Relative Roof Difficulty:	Simple	(Few Pipe Penetr	ation)								
Tear off existing roof:	NO										
Sky-lights:	0 💌										
Chimney:	0 -										
Parapet Wall (# ft):	0										
Roof Slope: (Metal Roofs only)	Roof slo your fla prices.	*	1/2" fan-fold roof insulation' w	<u>,</u>							
Material Ty	ype:	Price:	Energy Saving in MA	Expected Roof Life							
IB Roof 50-	mil	\$236436	\$4,641.15	30+ years							
IB 80-mil W	hite	\$265625	\$4,641.15	30+ years							
IB 80-mil Co	olor	\$277301	\$4,057.35	30+ years							
IB Traditio	ons	\$251031	\$4,057.35	30+ years							
EPDM (Black R	lubber)	\$180976	\$0.00	10-15 years *							
Tar & Gravel	/BUR	\$198489	\$0.00	20 years							
TPO Roof 45	5-mil	\$192651	\$4,641.15	7-12 years **							
Metal Shingle	s Roof	\$281680	\$4,057.35	50-100 years							

Infla	InflationData.com Current Annual Inflation Rate												
Year	Jan	Feb	Mar	Арг	May	Jun	Jul	Aug	Sep	Oct	Nov	Dec	Ave
2012	2.93%	2.87%	2.65%	NA	NA	NA	NA	NA	NA	NA	NA	NA	NA
2011	1.63%	2.11%	2.68%	3.16%	3.57%	3.56%	3.63%	3.77%	3.87%	3.53%	3.39%	2.96%	3.16%
2010	2.63%	2.14%	2.31%	2.24%	2.02%	1.05%	1.24%	1.15%	1.14%	1.17%	1.14%	1.50%	1.64%
2009	0.03%	0.24%	-0.38%	-0.74%	-1.28%	-1.43%	-2.10%	-1.48%	-1.29%	-0.18%	1.84%	2.72%	-0.34%
2008	4.28%	4.03%	3.98%	3.94%	4.18%	5.02%	5.60%	5.37%	4.94%	3.66%	1.07%	0.09%	3.85%
2007	2.08%	2.42%	2.78%	2.57%	2.69%	2.69%	2.36%	1.97%	2.76%	3.54%	4.31%	4.08%	2.85%
2006	3.99%	3.60%	3.36%	3.55%	4.17%	4.32%	4.15%	3.82%	2.06%	1.31%	1.97%	2.54%	3.24%
2005	2.97%	3.01%	3.15%	3.51%	2.80%	2.53%	3.17%	3.64%	4.69%	4.35%	3.46%	3.42%	3.39%
2004	1.93%	1.69%	1.74%	2.29%	3.05%	3.27%	2.99%	2.65%	2.54%	3.19%	3.52%	3.26%	2.68%
2003	2.60%	2.98%	3.02%	2.22%	2.06%	2.11%	2.11%	2.16%	2.32%	2.04%	1.77%	1.88%	2.27%
2002	1.14%	1.14%	1.48%	1.64%	1.18%	1.07%	1.46%	1.80%	1.51%	2.03%	2.20%	2.38%	1.59%
2001	3.73%	3.53%	2.92%	3.27%	3.62%	3.25%	2.72%	2.72%	2.65%	2.13%	1.90%	1.55%	2.83%
2000	2.74%	3.22%	3.76%	3.07%	3.19%	3.73%	3.66%	3.41%	3.45%	3.45%	3.45%	3.39%	3.38%
Note: Red	indicate	s Deflat	ion, NA i	ndicates	data not	yet rele	ased.						
Get more	Histori	cal Dat	a from	Inflation	Data.co	om	Web M	lasters:	Get Thi	is Widge	et		
To calculate	e inflatio	n from	a month	and ye	ar to a l	ater mo	nth and	year, Tr	y our <u>In</u>	flation ca	alculato	r	

# Appendix RRRR-Inflation Rate Data<sup>3</sup>

<sup>&</sup>lt;sup>3</sup> Source from InflationData.com, http://inflationdata.com/inflation/inflation\_rate/currentinflation.asp

### Appendix SSSS-Inflation Rate Calculation

Inflatio	on Rate
Year	Avg
2012	NA
2011	3.16%
2010	1.64%
2009	-0.34%
2008	3.85%
2007	2.85%
2006	3.24%
2005	3.39%
2004	2.68%
2003	2.27%
2002	1.59%
2001	2.83%
2000	3.38%
i	2.55%

#### Appendix TTTT-EPA Method 24

#### 2.2 AUXILIARY MEMBRANE ROOFING MATERIALS

- A. General: Auxiliary membrane roofing materials recommended by roofing system manufacturer for intended use and compatible with membrane roofing.
  - Liquid-type auxiliary materials shall comply with VOC limits of authorities having jurisdiction.
  - Adhesives and sealants that are not on the exterior side of weather barrier shall comply with the following limits for VOC content when calculated according to 40 CFR 59, Subpart D (EPA Method 24):
    - a. Plastic Foam Adhesives: 50 g/L.
    - b. Gypsum Board and Panel Adhesives: 50 g/L.
    - c. Multipurpose Construction Adhesives: 70 g/L.
    - d. Fiberglass Adhesives: 80 g/L.
    - e. Contact Adhesive: 80 g/L.
    - f. Single-Ply Roof Membrane Sealants: 450 g/L.
    - g. Nonmembrane Roof Sealants: 300 g/L.
    - h. Sealant Primers for Nonporous Substrates: 250 g/L.
    - i. Sealant Primers for Porous Substrates: 775 g/L.
    - j. Other Adhesives and Sealants: 250 g/L.

## Appendix UUUU-Weighted Performance of EPDM Roof Membrane

Firestone Building Products: EcoWhite	EPDM Roof Mei	mbrane		
Environmental Weighted Performance	2			
Item	Item Weight	Unit of Measurement	Performance Rating	Weighted Performance
A. Ozone Depletion Potential	9	g	2.64558E-08	0.000002
B. Eutrophication Potential	9	g	0.001040897	0.0092937
C. Global Warming Potential	29	g	0.002798773	0.0799649
D. Fossil fuel Consumption	9	MJ	0.040799796	0.3642839
E. Human Health Respiratory Effects				
Potential	20	g	5.66862E-07	0.0000111
F. Smog Potential	11	g	0.001320132	0.0141443
G. Weighted Resource Use	5	g	0.000177561	0.0009512
H. Acidification	9	millimoles	2.75634E-05	0.0002461
TOTAL PERFORMANCE				0.46889
Economic Weighted Performance				
Item	Item Weight	Unit of Measurement	Performance Rating	Weighted Performance
A.First Cost	50	\$/sf	1	50
B. Future Cost	50	\$/sf	1	50
TOTAL PERFORMANCE				10
Building Weighted Performance				
Item	Item Weight	Unit of Measurement	Performance Rating	Weighted Performance
A. Aesthetic Aspect	6	Availability	10	63
B. Energy Efficiency	31	\$/sf	10	313
C. Indoor Air Quality	25	Qualification	0	0
D. Thermal Comfort	19	R Value	8	150
E. Lighting Comfort	13	Qualification	0	0
F. Acoustic Comfort	6	Qualification	0	0
TOTAL PERFORMANCE				52
Material Credits-LEED Weighted Perfo	ormance			
Item	Item Weight	Unit of Measurement	Performance Rating	Weighted Performance
A. Heat Island Effects	6	SRI Value	1	6
B. Recycled Content	25	%	10	250
C. Regional Materials	19	miles	10	188
D. FSC Certified Wood	19	Qualification	0	0
E. Low Emitting Materials	25	Qualification	0	0
F. Rapidly Renewable Materials	6	Qualification	0	0
TOTAL PERFORMANCE				44

Firestone Building Products: EcoWhite EPDM Roof Membrane			
Product Total Performance			
Section	Raw Score	Section Weight	Section Total Performance
A. Environmental Performance	1	14	0.468896
B. Economic Performance	3	43	100
C. Building Performance	1	14	525
D. Material Credits-LEED	2	29	444
PRODUCT TOTAL PERFORMANCE			244.71

## Appendix VVVV-Product Total Performance of EPDM Roof Membrane

## Appendix WWWW-Weighted Performance of PVC Roof Membrane

Sarnafil Inc.: "Sarnafil G410."PVC Roof Mem	brane			
Environmental Weighted Performance		· · · · · · · · · · · · · · · · · · ·	· · · · · · · · · · · · · · · · · · ·	
Item	Item Weight	Unit of Measurement	Performance Rating	Weighted Performance
A. Ozone Depletion Potential	9	g	2.93953E-10	0.000000
B. Eutrophication Potential	9	g	0.001040897	0.009294
C. Global Warming Potential	29	g	0.003658731	0.104535
D. Fossil fuel Consumption	9	MJ	0.060873998	0.543518
E. Human Health Respiratory Effects Potentia	a 20	g	1.25969E-06	0.000025
F. Smog Potential	11	g	0.001980198	0.021216
G. Weighted Resource Use	5	g	0.00022549	0.001208
H. Acidification	9	millimoles	6.987E-05	0.000624
TOTAL PERFORMANCE				0.6804
Economic Weighted Performance	<u> </u>			
Item	Item Weight	Unit of Measurement	Performance Rating	Weighted Performance
A.First Cost	50	\$/sf	1	50
B. Future Cost	50	\$/sf	1	50
TOTAL PERFORMANCE				10
Building Weighted Performance				
ltem	Item Weight	Unit of Measurement	Performance Rating	Weighted Performance
A. Aesthetic Aspect	6	Availability	7	44
B. Energy Efficiency	31	\$/sf	10	313
C. Indoor Air Quality	25	Qualification	0	0
D. Thermal Comfort	19	R Value	8	150
E. Lighting Comfort	13	Qualification	0	0
F. Acoustic Comfort	6	Qualification	0	0
TOTAL PERFORMANCE				50
Material Credits-LEED Weighted Performa	nce	<u> </u>		
Item	Item Weight	Unit of Measurement	Performance Rating	Weighted Performance
A. Heat Island Effects	6	SRI Value	1	6
B. Recycled Content	25	%	10	250
C. Regional Materials	19	miles	1	19
D. FSC Certified Wood	19	Qualification	0	0
E. Low Emitting Materials	25	Qualification	0	0
F. Rapidly Renewable Materials	6	Qualification	0	0
TOTAL PERFORMANCE				27

## Appendix XXXX-Product Total Performance of PVC Roof Membrane

Sarnafil Inc.: "Sarnafil G410."PVC Roof Me	embrane		
Product Total Performance			
Section	Raw Score	Section Weight	Section Total Performance
A. Environmental Performance	1	14	0.680420
B. Economic Performance	3	43	100
C. Building Performance	1	14	506
D. Material Credits-LEED	2	29	275
PRODUCT TOTAL PERFORMANCE			193.85

## Appendix YYYY-Weighted Performance of OSB Sheathing

Georgia-Pacific: Blue Ribbon® OSB Rated Sheath	ning			
Facility and the Mainhaud Davids and an				
Environmental Weighted Performance	Item Weight	Unit of Measurement	Performance Rating	Weighted Performance
A. Ozone Depletion Potential	g		0.000000	0.000000
B. Eutrophication Potential	9	<u> </u>	0.000862	0.007698
C. Global Warming Potential	29	g	0.000331	0.009451
D. Fossil fuel Consumption	9	g MJ	0.000331	0.009451
E. Human Health Respiratory Effects Potential	20		0.000283	0.002345
	20	8	0.002418	0.025908
5. Smog Potential		g		
G. Weighted Resource Use	5	g	0.000033	0.000176
I. Acidification	9	millimoles	0.000002	0.000014
TOTAL PERFORMANCE				0.047
Economic Weighted Performance	1	1		
ltem	Item Weight	Unit of Measurement	Performance Rating	Weighted Performance
A.First Cost	50	\$/sf	1	50
3. Future Cost	50	\$/sf	1	50
TOTAL PERFORMANCE				
Building Weighted Performance				
ltem	Item Weight	Unit of Measurement	Performance Rating	Weighted Performance
A. Aesthetic Aspect	6	Availability	10	63
B. Energy Efficiency	31	\$/sf	0	0
C. Indoor Air Quality	25	Qualification	1	25
D. Thermal Comfort	19	R Value	0	0
E. Lighting Comfort	13	Qualification	0	0
F. Acoustic Comfort	6	Qualification	0	0
TOTAL PERFORMANCE				
Material Credits-LEED Weighted Performance				
tem	Item Weight	Unit of Measurement	Performance Rating	Weighted Performance
A. Heat Island Effects	6	SRI Value	0	0
3. Recycled Content	25	%	10	250
C. Regional Materials	19	miles	8	150
D. FSC Certified Wood	19	Qualification	1	19
E. Low Emitting Materials	25	Qualification	1	25
Rapidly Renewable Materials	6	Qualification	0	0
TOTAL PERFORMANCE	-			

## Appendix ZZZZ-Product Total Performance of OSB Sheathing

Georgia-Pacific: Blue Ribbon® OSB Rated Shee	athing		
Product Total Performance			
Section	Raw Score	Section Weight	Section Total Performance
A. Environmental Performance	1	14	0.047633
B. Economic Performance	3	43	100
C. Building Performance	1	14	88
D. Material Credits-LEED	2	29	444
PRODUCT TOTAL PERFORMANCE			182.15

## Appendix AAAAA-Weighted Performance of Plywood Sheathing

Georgia-Pacific: Plytanium® Plywood				
Environmental Weighted Performance				
Item	Item Weight	Unit of Measurement	Performance Rating	Weighted Performance
A. Ozone Depletion Potential	9	g	0.000000	0.000000
B. Eutrophication Potential	9	g	0.000109	0.000974
C. Global Warming Potential	29	g	0.000164	0.004699
D. Fossil fuel Consumption	9	MJ	0.000101	0.000899
E. Human Health Respiratory Effects Potential	20	g	0.000072	0.001424
F. Smog Potential	11	g	0.000140	0.001505
G. Weighted Resource Use	5	g	0.000005	0.000025
H. Acidification	9	millimoles	0.000000	0.000001
TOTAL PERFORMANCE				0.0095
Economic Weighted Performance				
Item	Item Weight	Unit of Measurement	Performance Rating	Weighted Performance
A.First Cost	50	\$/sf	1	50
B. Future Cost	50	\$/sf	1	50
TOTAL PERFORMANCE	50	<i>\$</i> 731	<b>⊥</b>	
Building Weighted Performance		· · · · · · · · · · · · · · · · · · ·	· · · · · · · · · · · · · · · · · · ·	
Item	Item Weight	Unit of Measurement	Performance Rating	Weighted Performance
A. Aesthetic Aspect	6	Availability	10	63
B. Energy Efficiency	31	\$/sf	0	0
C. Indoor Air Quality	25	Qualification	1	25
D. Thermal Comfort	19	R Value	0	0
E. Lighting Comfort	13	Qualification	0	0
F. Acoustic Comfort	6	Qualification	0	0
TOTAL PERFORMANCE				
Material Credits-LEED Weighted Performance	ļ			
Item	Item Weight	Unit of Measurement	Performance Rating	Weighted Performance
A. Heat Island Effects	6	SRI Value	0	0
B. Recycled Content	25	%	10	250
C. Regional Materials	19	miles	5	94
D. FSC Certified Wood	19	Qualification	10	188
E. Low Emitting Materials	25	Qualification	1	25
F. Rapidly Renewable Materials	6	Qualification	0	0
TOTAL PERFORMANCE				5

## Appendix BBBBB-Product Total Performance of Plywood Sheathing

Georgia-Pacific: Plytanium® Plywood			
Product Total Performance			
Section	Raw Score	Section Weight	Section Total Performance
A. Environmental Performance	1	14	0.009526
B. Economic Performance	3	43	100
C. Building Performance	1	14	88
D. Material Credits-LEED	2	29	556
PRODUCT TOTAL PERFORMANCE			214.29

Appendix CCCCC-Weighted Performance of Steel Framing

CEMCO: Cold-Formed Steel Framing(load bearing	g)			
Environmental Weighted Performance	Item Weight	Unit of Measurement	Performance Rating	Weighted Performance
Item A. Ozone Depletion Potential	<u> </u>			
	9	8	0.00000	0.000000
B. Eutrophication Potential	9		0.000072	0.000639
C. Global Warming Potential	29	g	0.000220	0.006279
D. Fossil fuel Consumption	9	MJ	0.000170	0.001521
E. Human Health Respiratory Effects Potential	20	g	0.001649	0.032397
F. Smog Potential	11	g	0.000122	0.001312
G. Weighted Resource Use	5	g	0.000082	0.000441
H. Acidification	9	millimoles	0.000000	0.000002
TOTAL PERFORMANCE				0.0425
Economic Weighted Performance				
Item	Item Weight	Unit of Measurement	Performance Rating	Weighted Performance
A.First Cost	50	\$/sf	6	300
B. Future Cost	50	\$/sf	1	50
TOTAL PERFORMANCE				3!
Building Weighted Performance				
Item	Item Weight	Unit of Measurement	Performance Rating	Weighted Performance
A. Aesthetic Aspect	6	Availability	6	38
B. Energy Efficiency	31	\$/sf	10	313
C. Indoor Air Quality	25	Qualification	0	0
D. Thermal Comfort	19	R Value	0	0
E. Lighting Comfort	13	Qualification	0	0
F. Acoustic Comfort	6	Qualification	0	0
TOTAL PERFORMANCE	-			3
Material Credits-LEED Weighted Performance				
Item	Item Weight	Unit of Measurement	Performance Rating	Weighted Performance
A. Heat Island Effects	6	SRI Value	0	0
B. Recycled Content	25	%	7	175
C. Regional Materials	19	miles	5	94
D. FSC Certified Wood	19	Qualification	0	0
E. Low Emitting Materials	25	Qualification	0	0
F. Rapidly Renewable Materials	6	Qualification	0	0
TOTAL PERFORMANCE			, , , , , , , , , , , , , , , , , , ,	20

# Appendix DDDDD-Product Total Performance of Steel Framing

CEMCO: Cold-Formed Steel Framing(load bearing)			
Product Total Performance			
Section	Raw Score	Section Weight	Section Total Performance
A. Environmental Performance	1	14	0.042590
B. Economic Performance	3	43	350
C. Building Performance	1	14	350
D. Material Credits-LEED	2	29	269
PRODUCT TOTAL PERFORMANCE			276.79

## Appendix EEEEE-Weighted Performance of Wood Framing

Georgia-Pacific: Wood Framing				
Environmental Weighted Performance				
Item	Item Weight	Unit of Measurement	Performance Rating	Weighted Performance
A. Ozone Depletion Potential	9	g	0.000000	0.000000
B. Eutrophication Potential	9	g	0.000087	0.000774
C. Global Warming Potential	29	g	0.000124	0.003548
D. Fossil fuel Consumption	9	MJ	0.000083	0.000744
E. Human Health Respiratory Effects Potential	20	g	0.000192	0.003776
F. Smog Potential	11	g	0.000104	0.001113
G. Weighted Resource Use	5	g	0.000013	0.000069
H. Acidification	9	millimoles	0.000000	0.000002
TOTAL PERFORMANCE				0.0100
Economic Weighted Performance				
Item	Item Weight	Unit of Measurement	Performance Rating	Weighted Performance
A.First Cost	50	\$/sf	2	100
B. Future Cost	50	\$/sf	1	50
TOTAL PERFORMANCE				1
Building Weighted Performance				
Item	Item Weight	Unit of Measurement	Performance Rating	Weighted Performance
A. Aesthetic Aspect	6	Availability	4	25
B. Energy Efficiency	31	\$/sf	10	313
C. Indoor Air Quality	25	Qualification	0	0
D. Thermal Comfort	19	R Value	0	0
E. Lighting Comfort	13	Qualification	0	0
F. Acoustic Comfort	6	Qualification	0	0
TOTAL PERFORMANCE				3
Material Credits-LEED Weighted Performance				
Item	Item Weight	Unit of Measurement	Performance Rating	Weighted Performance
A. Heat Island Effects	6	SRI Value	0	0
B. Recycled Content	25	%	10	250
C. Regional Materials	19	miles	2	38
D. FSC Certified Wood	19	Qualification	0	0
E. Low Emitting Materials	25	Qualification	0	0
F. Rapidly Renewable Materials	6	Qualification	0	0
TOTAL PERFORMANCE				2

### Appendix FFFFF-Product Total Performance of Wood Framing

Georgia-Pacific: Wood Framing			
Product Total Performance			
Section	Raw Score	Section Weight	Section Total Performance
A. Environmental Performance	1	14	0.010026
B. Economic Performance	3	43	150
C. Building Performance	1	14	338
D. Material Credits-LEED	2	29	288
PRODUCT TOTAL PERFORMANCE			194.64

Appendix GGGGG-Weighted Performance of Fired Clay Brick

Fired Clay Brick				
Environmental Weighted Performance				
Item	Item Weight	Unit of Measurement	Performance Rating	Weighted Performance
A. Ozone Depletion Potential	9	g	0.000000	0.000000
B. Eutrophication Potential	9	g	0.000457	0.004079
C. Global Warming Potential	29	g	0.001764	0.050404
D. Fossil fuel Consumption	9	MJ	0.002256	0.020145
E. Human Health Respiratory Effects Potential	20	g	0.000010	0.000192
F. Smog Potential	11	g	0.001495	0.016015
G. Weighted Resource Use	5	g	0.000085	0.000455
H. Acidification	9	millimoles	0.000002	0.000021
TOTAL PERFORMANCE				0.09131
Economic Weighted Performance				
Item	Item Weight	Unit of Measurement	Performance Rating	Weighted Performance
A.First Cost	50	\$/sf	2	100
B. Future Cost	50	\$/sf	1	50
TOTAL PERFORMANCE				15
Building Weighted Performance				
Item	Item Weight	Unit of Measurement	Performance Rating	Weighted Performance
A. Aesthetic Aspect	6	Availability	10	63
B. Energy Efficiency	31	\$/sf	10	313
C. Indoor Air Quality	25	Qualification	0	0
D. Thermal Comfort	19	R Value	0	0
E. Lighting Comfort	13	Qualification	0	0
F. Acoustic Comfort	6	Qualification	0	0
TOTAL PERFORMANCE		· _		37
Material Credits-LEED Weighted Performance	ļ			
Item	Item Weight	Unit of Measurement	Performance Rating	Weighted Performance
A. Heat Island Effects	6	SRI Value	0	0
B. Recycled Content	25	%	10	250
C. Regional Materials	19	miles	1	19
D. FSC Certified Wood	19	Qualification	0	0
E. Low Emitting Materials	25	Qualification	0	0
F. Rapidly Renewable Materials	6	Qualification	0	0
TOTAL PERFORMANCE	-		-	26

### Appendix HHHHH-Product Total Performance of Fired Clay Brick

Fired Clay Brick			
Product Total Performance			
Section	Raw Score	Section Weight	Section Total Performance
A. Environmental Performance	1	14	0.091311
B. Economic Performance	3	43	150
C. Building Performance	1	14	375
D. Material Credits-LEED	2	29	269
PRODUCT TOTAL PERFORMANCE			194.66

Appendix IIIII-Weighted Performance of Stucco

New England Stucco and Weatherization, Inc. : (	Cement Stucco			
Environmental Weighted Performance				
Item	Item Weight	Unit of Measurement	Performance Rating	Weighted Performance
A. Ozone Depletion Potential	9	g	0.000000	0.000000
B. Eutrophication Potential	9	g	0.000155	0.001383
C. Global Warming Potential	29	g	0.000570	0.016274
D. Fossil fuel Consumption	9	MJ	0.000343	0.003058
E. Human Health Respiratory Effects Potential	20	g	0.010394	0.204160
F. Smog Potential	11	g	0.000531	0.005695
G. Weighted Resource Use	5	g	0.000030	0.000161
H. Acidification	9	millimoles	0.000001	0.000005
TOTAL PERFORMANCE				0.230
Economic Weighted Performance				
Item	Item Weight	Unit of Measurement	Performance Rating	Weighted Performance
A.First Cost	50	\$/sf	1	50
B. Future Cost	50	\$/sf	1	50
TOTAL PERFORMANCE		φ/ <b>3</b> 1		
Building Weighted Performance				
ltem	Item Weight	Unit of Measurement	Performance Rating	Weighted Performance
A. Aesthetic Aspect	6	Availability	8	50
B. Energy Efficiency	31	\$/sf	10	313
C. Indoor Air Quality	25	Qualification	0	0
D. Thermal Comfort	19	R Value	0	0
E. Lighting Comfort	13	Qualification	0	0
F. Acoustic Comfort	6	Qualification	0	0
TOTAL PERFORMANCE				
Material Credits-LEED Weighted Performance				
Item	Item Weight	Unit of Measurement	Performance Rating	Weighted Performance
A. Heat Island Effects	6	SRI Value	0	0
B. Recycled Content	25	%	10	250
C. Regional Materials	19	miles	1	19
D. FSC Certified Wood	19	Qualification	0	0
E. Low Emitting Materials	25	Qualification	0	0
F. Rapidly Renewable Materials	6	Qualification	0	0
TOTAL PERFORMANCE				

### Appendix JJJJJ-Product Total Performance of Stucco

New England Stucco and Weatherization, Inc.	: Cement Stucco		
Product Total Performance			
Section	Raw Score	Section Weight	Section Total Performance
A. Environmental Performance	1	14	0.230737
B. Economic Performance	3	43	100
C. Building Performance	1	14	363
D. Material Credits-LEED	2	29	269
PRODUCT TOTAL PERFORMANCE			171.46

### Appendix KKKKK-Weighted Performance of Aluminum Siding

Rollex®: Aluminum Siding Double 4 in.				
Environmental Weighted Performance				
Item	Item Weight	Unit of Measurement	Performance Rating	Weighted Performance
A. Ozone Depletion Potential	9	g	0.000488	0.004357
B. Eutrophication Potential	9	g	0.000092	0.000819
C. Global Warming Potential	29	g	0.000601	0.017177
D. Fossil fuel Consumption	9	MJ	0.000488	0.004360
E. Human Health Respiratory Effects Potential	20	g	0.000692	0.013590
F. Smog Potential	11	g	0.000309	0.003312
G. Weighted Resource Use	5	g	0.00003	0.000018
H. Acidification	9	millimoles	0.000001	0.000006
TOTAL PERFORMANCE				0.0436
Economic Weighted Performance				
Item	Item Weight	Unit of Measurement	Performance Rating	Weighted Performance
A.First Cost	50	\$/sf	1	50
B. Future Cost	50	\$/sf	1	50
TOTAL PERFORMANCE		¥/0.	-	1
Building Weighted Performance				
Item	ltem Weight	Unit of Measurement	Performance Rating	Weighted Performance
A. Aesthetic Aspect	6	Availability	10	63
B. Energy Efficiency	31	\$/sf	10	313
C. Indoor Air Quality	25	Qualification	0	0
D. Thermal Comfort	19	R Value	0	0
E. Lighting Comfort	13	Qualification	0	0
F. Acoustic Comfort	6	Qualification	0	0
TOTAL PERFORMANCE				3
Material Credits-LEED Weighted Performance				
Item	Item Weight	Unit of Measurement	Performance Rating	Weighted Performance
A. Heat Island Effects	6	SRI Value	0	0
B. Recycled Content	25	%	10	250
C. Regional Materials	19	miles	3	56
D. FSC Certified Wood	19	Qualification	0	0
E. Low Emitting Materials	25	Qualification	1	25
F. Rapidly Renewable Materials	6	Qualification	0	0
TOTAL PERFORMANCE				3

## Appendix LLLLL-Product Total Performance of Aluminum Siding

Rollex <sup>®</sup> : Aluminum Siding Double 4 in.			
Product Total Performance			
Section	Raw Score	Section Weight	Section Total Performance
A. Environmental Performance	1	14	0.043639
B. Economic Performance	3	43	100
C. Building Performance	1	14	375
D. Material Credits-LEED	2	29	331
PRODUCT TOTAL PERFORMANCE			191.08

## Appendix MMMMM-Weighted Performance of 15% Fly Ash Cement

Cemex: 15% Fly Ash Cement				
Environmental Weighted Performance				
ltem	Item Weight	Unit of Measurement	Performance Rating	Weighted Performance
A. Ozone Depletion Potential	9	g	0.000000	0.000000
B. Eutrophication Potential	9	g	0.000625	0.005579
C. Global Warming Potential	29	g	0.001547	0.044208
D. Fossil fuel Consumption	9	MJ	0.000780	0.006967
E. Human Health Respiratory Effects Potential	20	g	0.039988	0.785479
F. Smog Potential	11	g	0.001342	0.014379
G. Weighted Resource Use	5	g	0.000105	0.000565
H. Acidification	9	millimoles	0.000001	0.000013
TOTAL PERFORMANCE				0.8571
Economic Weighted Performance				
Item	Item Weight	Unit of Measurement	Performance Rating	Weighted Performance
A.First Cost	50	\$/CY	10	500
B. Future Cost	50	\$/CY	1	50
TOTAL PERFORMANCE				5
Building Weighted Performance				
Item	Item Weight	Unit of Measurement	Performance Rating	Weighted Performance
A. Aesthetic Aspect	6	Availability	10	63
B. Energy Efficiency	31	\$/CY	10	313
C. Indoor Air Quality	25	Qualification	0	0
D. Thermal Comfort	19	R Value	0	0
E. Lighting Comfort	13	Qualification	0	0
F. Acoustic Comfort	6	Qualification	0	0
TOTAL PERFORMANCE				
Material Credits-LEED Weighted Performance				
Item	Item Weight	Unit of Measurement	Performance Rating	Weighted Performance
A. Heat Island Effects	6	SRI Value	0	0
B. Recycled Content	25	%	9	225
C. Regional Materials	19	miles	2	38
D. FSC Certified Wood	19	Qualification	0	0
E. Low Emitting Materials	25	Qualification	0	0
F. Rapidly Renewable Materials	6	Qualification	0	0
TOTAL PERFORMANCE				

## Appendix NNNNN-Product Total Performance of 15% Fly Ash Cement

Cemex: 15% Fly Ash Cement			
Product Total Performance			
Section	Raw Score	Section Weight	Section Total Performance
A. Environmental Performance	1	14	0.857189
B. Economic Performance	3	43	550
C. Building Performance	1	14	375
D. Material Credits-LEED	2	29	263
PRODUCT TOTAL PERFORMANCE			364.41

### Appendix OOOOO-Weighted Performance of 20% Fly Ash Cement

Cemex: 20% Fly Ash Cement				
Environmental Weighted Performance				
Item	Item Weight	Unit of Measurement	Performance Rating	Weighted Performance
A. Ozone Depletion Potential	9	g	0.000000	0.000000
B. Eutrophication Potential	9	g	0.000617	0.005513
C. Global Warming Potential	29	g	0.001503	0.042954
D. Fossil fuel Consumption	9	MJ	0.000772	0.006889
E. Human Health Respiratory Effects Potential	20	g	0.037651	0.739580
F. Smog Potential	11	g	0.001315	0.014094
G. Weighted Resource Use	5	g	0.000104	0.000556
H. Acidification	9	millimoles	0.000001	0.000012
TOTAL PERFORMANCE				0.80959
Economic Weighted Performance				
Item	Item Weight	Unit of Measurement	Performance Rating	Weighted Performance
A.First Cost	50	\$/CY	10	500
B. Future Cost	50	\$/CY	1	50
TOTAL PERFORMANCE				55
Building Weighted Performance				
Item	Item Weight	Unit of Measurement	Performance Rating	Weighted Performance
A. Aesthetic Aspect	6	Availability	10	63
B. Energy Efficiency	31	\$/CY	10	313
C. Indoor Air Quality	25	Qualification	0	0
D. Thermal Comfort	19	R Value	0	0
E. Lighting Comfort	13	Qualification	0	0
F. Acoustic Comfort	6	Qualification	0	0
TOTAL PERFORMANCE				37
Material Credits-LEED Weighted Performance				
Item	Item Weight	Unit of Measurement	Performance Rating	Weighted Performance
A. Heat Island Effects	6	SRI Value	0	0
B. Recycled Content	25	%	8	200
C. Regional Materials	19	miles	2	38
D. FSC Certified Wood	19	Qualification	0	0
E. Low Emitting Materials	25	Qualification	0	0
F. Rapidly Renewable Materials	6	Qualification	0	0
TOTAL PERFORMANCE				23

### Appendix PPPPP-Product Total Performance of 20% Fly Ash Cement

Cemex: 20% Fly Ash Cement			
Product Total Performance			
Section	Raw Score	Section Weight	Section Total Performance
A. Environmental Performance	1	14	0.809599
B. Economic Performance	3	43	550
C. Building Performance	1	14	375
D. Material Credits-LEED	2	29	238
PRODUCT TOTAL PERFORMANCE			357.26

Appendix QQQQQ-Weighted Performance of Ceramic Tile

American Olean Tile Co.:Ceramic Tile				
Environmental Weighted Performance				
Item	Item Weight	Unit of Measurement	Performance Rating	Weighted Performance
A. Ozone Depletion Potential	9	σ	0.000000	0.000000
B. Eutrophication Potential	9	σ	0.000229	0.002045
C. Global Warming Potential	29	<u>م</u>	0.001009	0.028816
D. Fossil fuel Consumption	9	б МЈ	0.001187	0.010594
E. Human Health Respiratory Effects Potential	20	a	0.004616	0.090663
F. Smog Potential	11	S	0.000863	0.009249
G. Weighted Resource Use	5	8	0.000285	0.003243
I. Acidification	9	millimoles	0.00001	0.0001328
	9	minimoles	0.00001	
TOTAL PERFORMANCE				0.142
Economic Weighted Performance				
tem	Item Weight	Unit of Measurement	Performance Rating	Weighted Performance
A.First Cost	50	\$/sf	1	50
3. Future Cost	50	\$/sf	1	50
FOTAL PERFORMANCE				
Building Weighted Performance				
Item	Item Weight	Unit of Measurement	Performance Rating	Weighted Performance
A. Aesthetic Aspect	6	Availability	1	6
B. Energy Efficiency	31	\$/sf	10	313
C. Indoor Air Quality	25	Qualification	0	0
D. Thermal Comfort	19	R Value	0	0
E. Lighting Comfort	13	Qualification	0	0
F. Acoustic Comfort	6	Qualification	0	0
	0	Quanneation	0	0
Material Credits-LEED Weighted Performance				
ltem	Item Weight	Unit of Measurement	Performance Rating	Weighted Performance
A. Heat Island Effects	6	SRI Value	0	0
3. Recycled Content	25	%	3	75
C. Regional Materials	19	miles	3	56
D. FSC Certified Wood	19	Qualification	0	0
E. Low Emitting Materials	25	Qualification	1	25
Rapidly Renewable Materials	6	Qualification	10	63
TOTAL PERFORMANCE				

## Appendix RRRRR-Product Total Performance of Ceramic Tile

American Olean Tile Co.:Ceramic Tile			
Product Total Performance			
Section	Raw Score	Section Weight	Section Total Performance
A. Environmental Performance	1	14	0.142904
B. Economic Performance	3	43	100
C. Building Performance	1	14	319
D. Material Credits-LEED	2	29	219
PRODUCT TOTAL PERFORMANCE			150.91

### Appendix SSSSS-Weighted Performance of Wool Carpet Tile

Flor®: Wool Carpet Tile				
Environmental Weighted Performance				
ltem	Item Weight	Unit of Measurement	Performance Rating	Weighted Performance
A. Ozone Depletion Potential	9	g	0.000003	0.000026
B. Eutrophication Potential	9	g	0.179727	1.604706
C. Global Warming Potential	29	g	0.014598	0.417079
D. Fossil fuel Consumption	9	MJ	0.003217	0.028726
E. Human Health Respiratory Effects Potential	20	g	0.001687	0.033144
F. Smog Potential	11	g	0.029620	0.317360
G. Weighted Resource Use	5	g	0.006599	0.035350
H. Acidification	9	millimoles	0.000037	0.000327
TOTAL PERFORMANCE				2.43671
Economic Weighted Performance				
Item	Item Weight	Unit of Measurement	Performance Rating	Weighted Performance
A. First Cost	50	\$/sf	2	100
B. Future Cost	50	\$/sf	1	50
TOTAL PERFORMANCE				15
Building Weighted Performance				
Item	Item Weight	Unit of Measurement	Performance Rating	Weighted Performance
A. Aesthetic Aspect	6	Availability	1	6
B. Energy Efficiency	31	\$/sf	10	313
C. Indoor Air Quality	25	Qualification	0	0
D. Thermal Comfort	19	R Value	0	0
E. Lighting Comfort	13	Qualification	0	0
F. Acoustic Comfort	6	Qualification	0	0
TOTAL PERFORMANCE				31
Material Credits-LEED Weighted Performance				
Item	Item Weight	Unit of Measurement	Performance Rating	Weighted Performance
A. Heat Island Effects	6	SRI Value	0	0
B. Recycled Content	25	%	7	175
C. Regional Materials	19	miles	9	169
D. FSC Certified Wood	19	Qualification	0	0
E. Low Emitting Materials	25	Qualification	1	25
F. Rapidly Renewable Materials	6	Qualification	1	6
TOTAL PERFORMANCE				37

### Appendix TTTTT-Product Total Performance of Wool Carpet Tile

Flor®: Wool Carpet Tile			
Product Total Performance			
Section	Raw Score	Section Weight	Section Total Performance
A. Environmental Performance	1	14	2.436718
B. Economic Performance	3	43	150
C. Building Performance	1	14	319
D. Material Credits-LEED	2	29	375
PRODUCT TOTAL PERFORMANCE			217.31

## Appendix UUUUU-Weighted Performance of Linoleum Flooring

Armstrong <sup>®</sup> : Linoleum NATURCote				
Environmental Weighted Performance				
Item	Item Weight	Unit of Measurement	Performance Rating	Weighted Performance
A. Ozone Depletion Potential	9	g	0.000000	0.000000
B. Eutrophication Potential	9	g	0.001129	0.010084
C. Global Warming Potential	29	g	0.000364	0.010391
D. Fossil fuel Consumption	9	MJ	0.000686	0.006127
E. Human Health Respiratory Effects Potential	20	g	0.000111	0.002187
F. Smog Potential	11	g	0.000789	0.008449
G. Weighted Resource Use	5	g	0.000842	0.004512
H. Acidification	9	millimoles	0.000001	0.000007
TOTAL PERFORMANCE				0.04175
Economic Weighted Performance				
Item	Item Weight	Unit of Measurement	Performance Rating	Weighted Performance
A.First Cost	50	\$/sf	1	50
B. Future Cost	50	\$/sf	1	50
TOTAL PERFORMANCE	50	<i>\$</i> 751	<b>1</b>	
Building Weighted Performance				ł
Item	Item Weight	Unit of Measurement	Performance Rating	Weighted Performance
A. Aesthetic Aspect	6	Availability	1	6
B. Energy Efficiency	31	\$/sf	10	313
C. Indoor Air Quality	25	Qualification	0	0
D. Thermal Comfort	19	R Value	0	0
E. Lighting Comfort	13	Qualification	0	0
F. Acoustic Comfort	6	Qualification	0	0
TOTAL PERFORMANCE				31
Material Credits-LEED Weighted Performance				
Item	Item Weight	Unit of Measurement	Performance Rating	Weighted Performance
A. Heat Island Effects	6	SRI Value	0	0
B. Recycled Content	25	%	8	200
C. Regional Materials	19	miles	10	188
D. FSC Certified Wood	19	Qualification	0	0
E. Low Emitting Materials	25	Qualification	1	25
F. Rapidly Renewable Materials	6	Qualification	1	6
TOTAL PERFORMANCE				41

## Appendix VVVVV-Product Total Performance of Linoleum Flooring

Armstrong <sup>®</sup> : Linoleum NATURCote			
Product Total Performance			
Section	Raw Score	Section Weight	Section Total Performance
A. Environmental Performance	1	14	0.041756
B. Economic Performance	3	43	100
C. Building Performance	1	14	319
D. Material Credits-LEED	2	29	419
PRODUCT TOTAL PERFORMANCE			208.04